

Home

Best/Worst Sellers

BUSIEST DAYS AND TIMES

DAYS

Orders are **highest** on weekends i.e. **Friday/Saturday** evening

MONTHS

There are **maximum** orders from the month of **July and January**

SALES PERFORMANCE

BY CATEGORY

Classic Category contributes to **maximum** sales and total orders

BY SIZE

Large size Pizza contributes to **maximum** sales



817.86K
Total Revenue



38.31
Avg Order Value



49574
Total Pizzas Sold

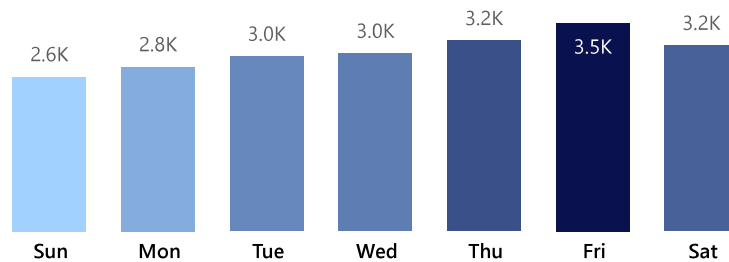


21350
Total Orders

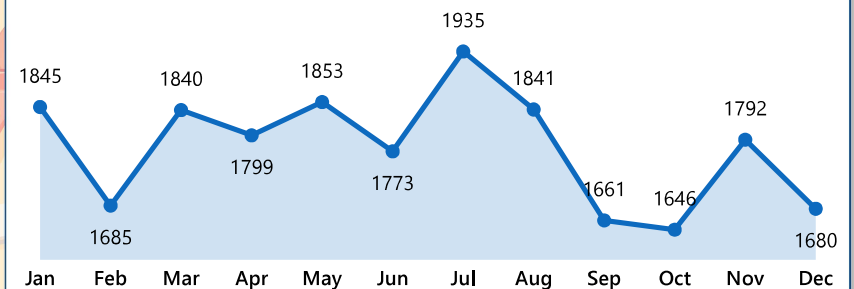


2.32
Avg Pizzas Per...

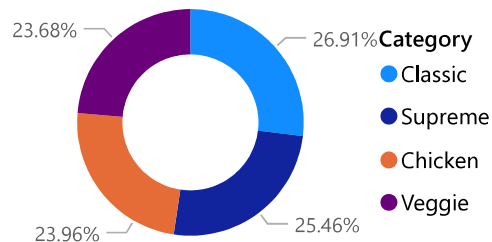
Daily Trends for Total Orders



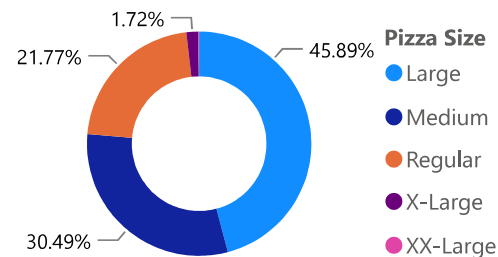
Monthly Trends for Total Orders



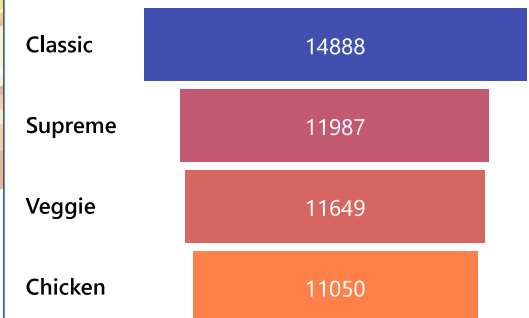
Percentage of Sales by Pizza Category



Percentage of Sales by Pizza Size



Total Pizzas Sold by Pizza Category



Home

Best/Worst Sellers

BEST SELLER PIZZA

REVENUE

The Thai Chicken Pizza contributes to the maximum revenue

QUANTITY

The Classic Deluxe Pizza contributes to the maximum quantity of pizza

ORDERS

The Classic Deluxe Pizza contributes to the maximum number of orders

WORST SELLER PIZZA

REVENUE

The Brie Carre Pizza contributes to the minimum revenue

QUANTITY

The Brie Carre Pizza contributes to the minimum quantity of pizza

ORDERS

The Brie Carre Pizza contributes to the minimum number of orders



817.86K

Total Revenue



38.31

Avg Order Value



49574

Total Pizzas Sold



21350

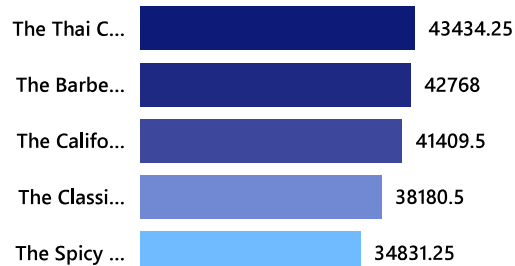
Total Orders



2.32

Avg Pizzas Per...

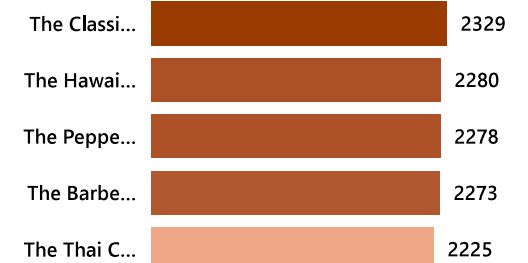
Top 5 Pizzas By Revenue



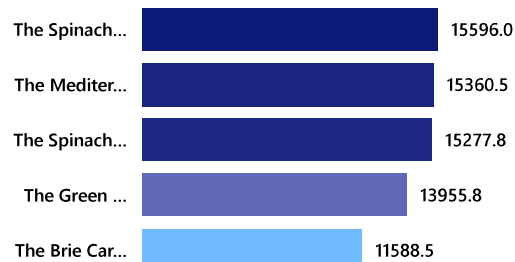
Top 5 Pizzas By Quantity



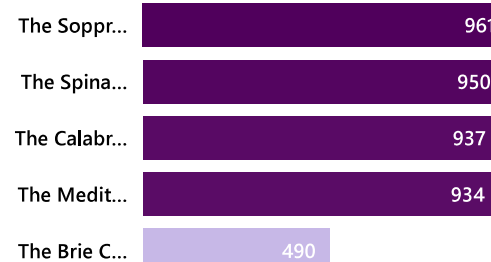
Top 5 Pizzas By Order



Bottom 5 Pizzas By Revenue



Bottom 5 Pizzas By Quantity



Bottom 5 Pizzas By Order

