

Intake 40

OS Nasr City

PHP project specification:

Cafeteria project:

Has two parts

- **Admin view**
- **User View**

1- Screen 1 user

A Web Page

http://

Cafeteria

Email

Password

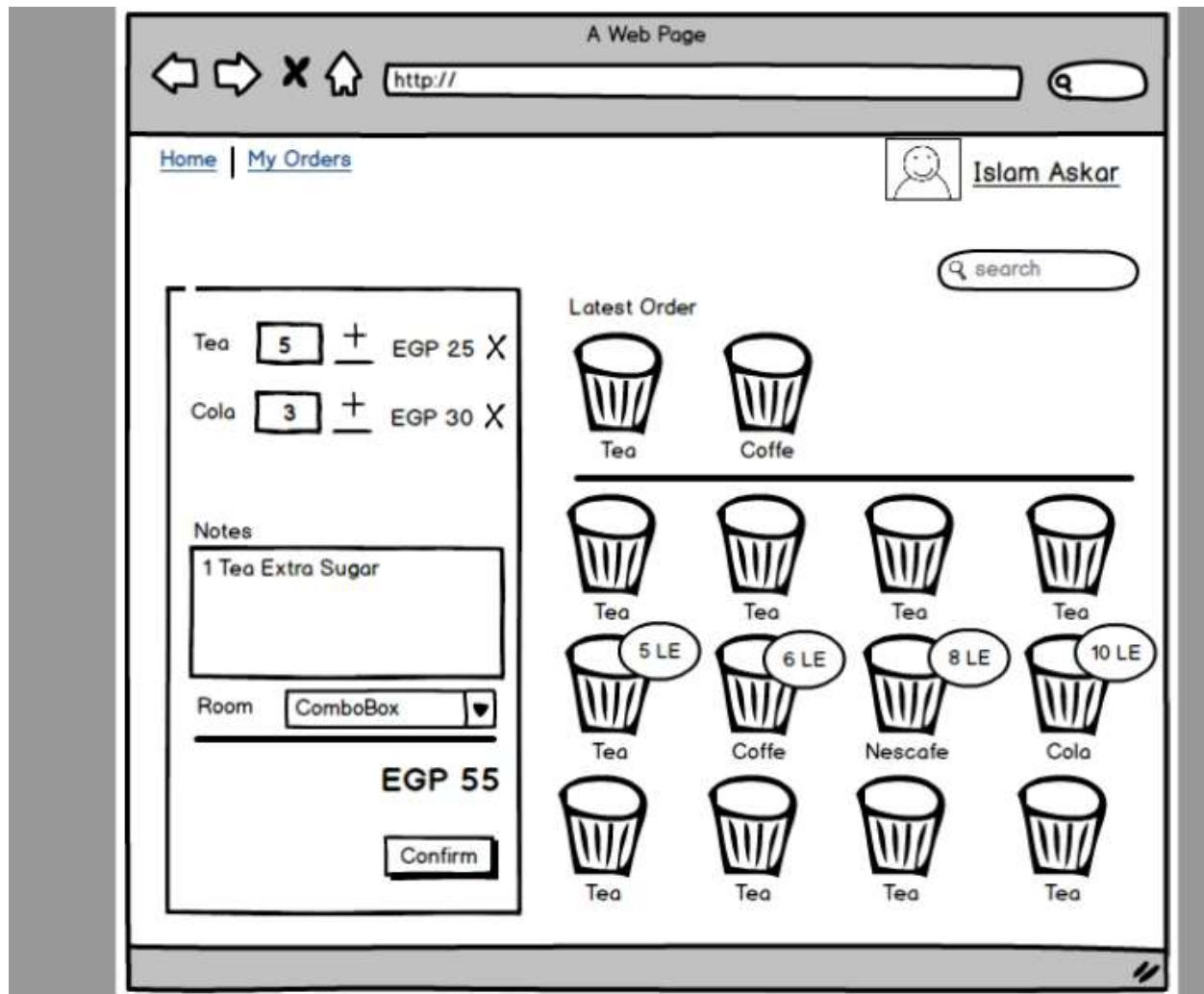
Login

[Forget Password?](#)

User:

- 1- Login to the site with username and password
- 2- When click forget password, redirect to new page to enter password and confirm password.

Screen 2:




- 1- In the home page user select his order, images of the products are clickable, when you click on it, item added.
- 2- + or – to add or remove the count of the product you need in the notes; you can specify any comment.
- 3- Rooms are displayed in combo box.
- 4- the money you should pay is displayed.
- 5- when you click confirm the order is sent.
- 6- Latest order is displayed on the top.
- 7- Drink price should be specified.

Screen 3

A Web Page

http://

[Home](#) | [Products](#) | [Users](#) | [Manual Order](#) | [Checks](#)

 admin

search

Tea + EGP 25 X

Cola + EGP 30 X

Notes

1 Tea Extra Sugar













Room

EGP 55

Confirm

Add to user

Islam Askar


 Tea	 Tea	 Tea	 Tea
 Tea	 Coffe	 Nescafe	 Cola
 Tea	 Tea	 Tea	 Tea

Admin create an order for a user selected from drop down

Screen 4

A Web Page


← → × 🏠 🔍


[Home](#) | [My Orders](#)  Islam Askar


My Orders


📅 📅

Order Date		Status	Amount	Action
2015/02/02 10:30 AM	+	Processing	55 EGP	CANCEL
2015/02/01 11:30 AM	+	Out for delivery	20 EGP	
2015/01/01 11:35 AM	—	Done	29 EGP	


Tea
1


Coffe
1


Nescafe
1


Cola
1

Total EGP 104

< 1 >

1- User can view his/ her order with total price according to date range specified.

2- Order status should in (Processing, out for delivery and done)

3- Only the orders with processing status can be canceled when you click on the order, its content is displayed

Screen 5:

Admin can view all products and add remove them



Screen 6




Admin can view the users and edit, delete them
also has a ref to add user page

Screen 7

A Web Page

⬅ ➡ ✕ 🏠 🔍

[Home](#) | [Products](#) | [Users](#) | [Manual Order](#) | [Checks](#)

 [Admin](#)

Add User

Name	<input type="text"/>
Email	<input type="text"/>
Password	<input type="text"/>
Confirm Password	<input type="text"/>
Room No.	<input type="text"/>
Ext.	<input type="text"/>
Profile picture	<input type="text"/> Browse

Add user form

Screen 8

A Web Page

http://

[Home](#) | [Products](#) | [Users](#) | [Manual Order](#) | [Checks](#)

[Admin](#)

Add Product

Product

Price EGP

Category [Add Category](#)

Product picture

Admin can product,
Product have categories

Admin clicks on add category-> redirect to a new page that
accept the name of the category

Screen 9

A Web Page

http://

Home | Products | Users | Manual Order | Checks

Admin


Checks


Date from Date to


User


Name	Total amount
+ Abdulrahman Hamdy	110
+ Islam Askar	500
- Sayed Fathy	1000

Order Date	Amount
+ 2015/02/02 10:30 AM	55 EGP
+ 2015/02/01 11:30 AM	20 EGP
- 2015/01/01 11:35 AM	29 EGP

 5 LE

 6 LE

 8 LE

 10 LE

Tea 1 Coffe 1 Nescafe 1 Cola 1

« < 1 2 3 ... > »

Admin can check all the checks he has, according to the specified date

And can select specific user.

if he doesn't choose specific users, all users should be displayed


When you click on the username his order's info during the specified time period should be displayed.

Screen 10

A Web Page


http://


[Home](#) | [Products](#) | [Users](#) | [Manual Order](#) | [Checks](#)


 **Admin**


Orders

Order Date	Name	Room	Ext	Action
2015/02/02 10:30 AM	Abdulrahman Hamdy	2006	6506	deliver

 5 LE
Tea
2


 6 LE
Coffe
1


 8 LE
Nescafe
1


 10 LE
Cola
1


Total: EGP 34

Order Date	Name	Room	Ext	Action
2015/02/02 10:30 AM	Abdulrahman Hamdy	2006	6506	deliver

 5 LE
Tea
2

 6 LE
Coffe
1

 8 LE
Nescafe
1

 10 LE
Cola
1

Total: EGP 34

Admin can check the current orders he have to finish as described above.

Project deadline: 27 Feb. 2020

Please push your project to Git-hub.

If you have any question, don't hesitate to contact me.

Best of luck,
Noha Shehab

*Teaching Assistant - Open Source Department
Information Technology Institute (ITI)
Ministry of Communications and Information Technology*

Mobile: (+2) 01064025379