

Credit Card Transaction Dashboard

Revenue
55M

Trans Count
12K

Total Interest
139K

Amount
1M

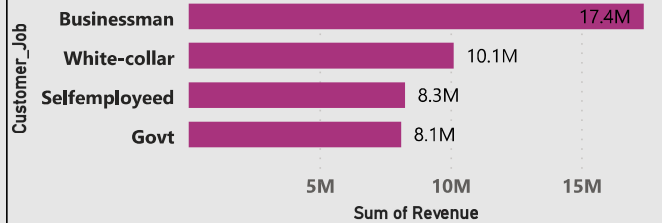
Week_Start_Date

All




Customer_Job	Sum of Revenue	Sum of Interest_Earned	Sum of Income
Blue-collar	6904279	139098	72262158
Businessman	17387832	139098	186959919
Govt	8111701	139098	88773989
Retirees	4535184	139098	48675030
Selfemployeed	8261758	139098	75313288
White-collar	10114656	139098	103930055
Total	55315410	139098	575914439

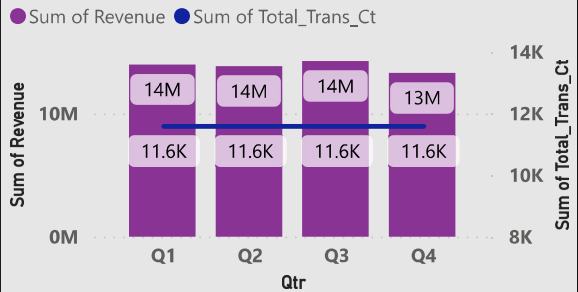
Sum of Revenue by Customer_Job



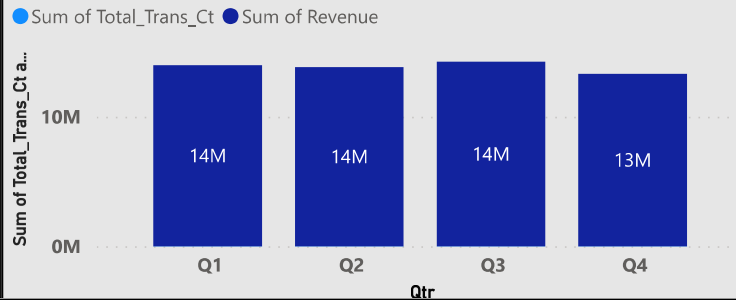
Qtr



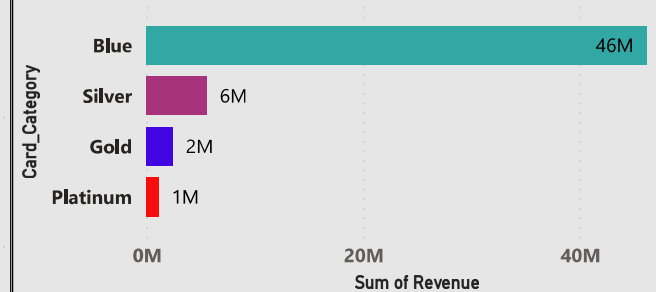
QTR Revenue and total trans count



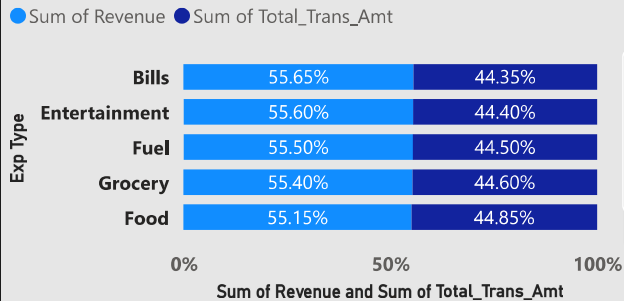
Total_Trans_Ct and Revenue by Qtr



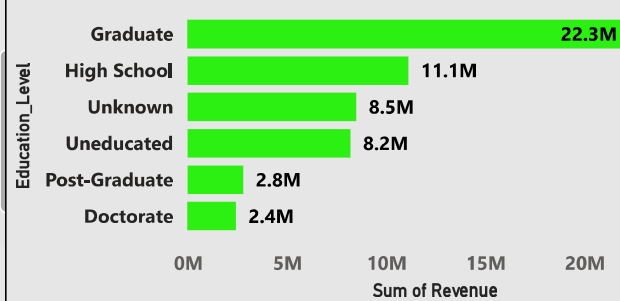
Sum of Revenue by Card_Category



Revenue and Total_Trans_Amt by Exp Type



Sum of Revenue by Education_Level



Sum of Revenue by Use Chip

