

Carpet
\$51,225
73%

Air Ducts
\$8,022
11%

Urine Treatment
\$5,327
8%

Upholstery
\$4,336
6%

Tile and Grout
\$783
1%

Dryer Vent
\$491
1%

Other Sevicees
\$852
1%

Protectant
\$333
0.5%

Carpet Cleaning


● Dashboard ●

Sept - Nov 2022

Number of Customers


395

Number of Jobs in Missouri

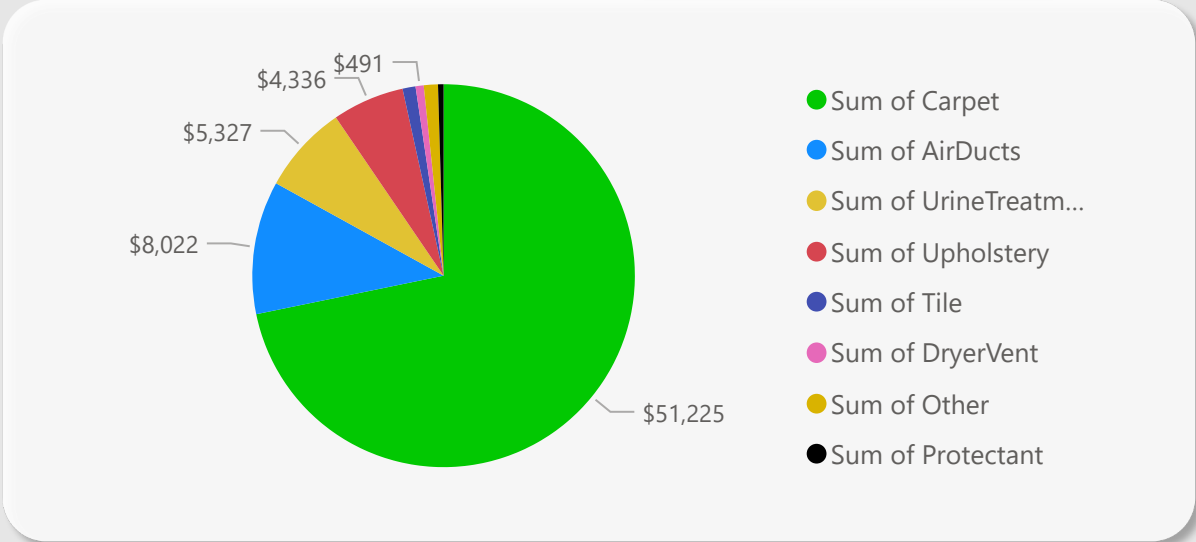


361
91%

Number of Jobs in Illinois



34
9%



September	
\$23,066	
Sum of Total	
October	
\$24,397	
Sum of Total	
November	
\$23,035	
Sum of Total	

Day of Week	Sum of Total
Monday	\$14,806
Tuesday	\$12,642
Wednesday	\$14,050
Thursday	\$9,846
Friday	\$10,309
Saturday	\$8,845
Total	\$70,498

Sum of Total	City
\$391	Alton
\$491	Arnold
\$3,922	Ballwin
\$1,237	Belleville
\$220	Berkeley
\$439	Brentwood
\$808	Bridgeton
\$100	Cahokia
\$70,498	

