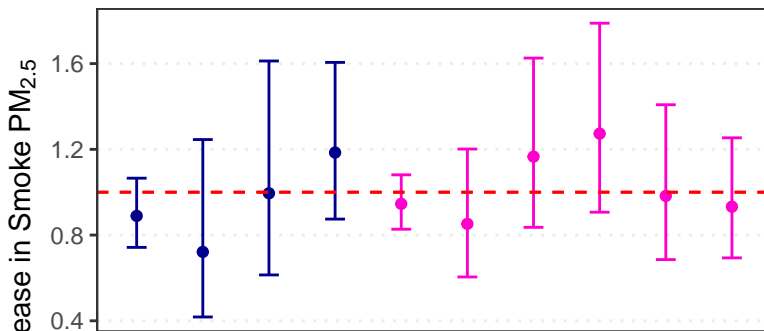
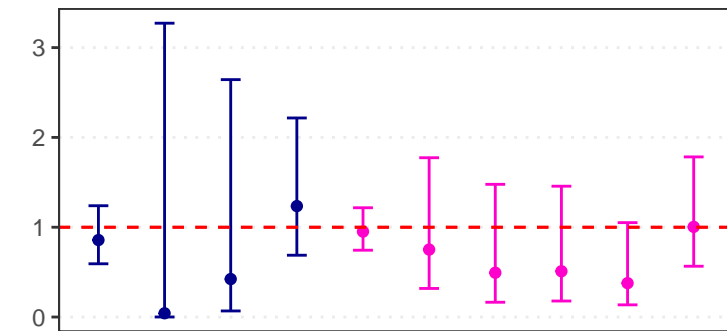


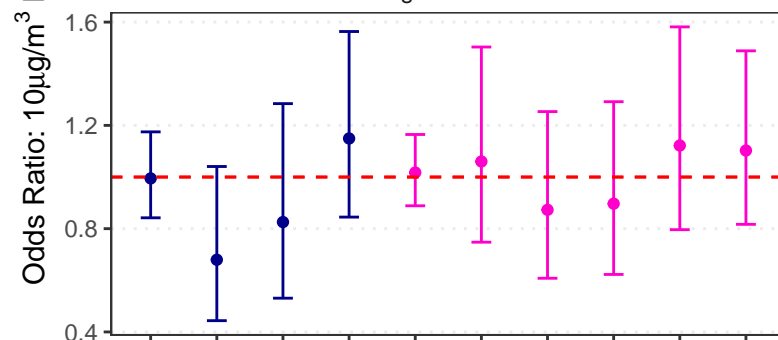
Local 2012: May 1st to July 31st



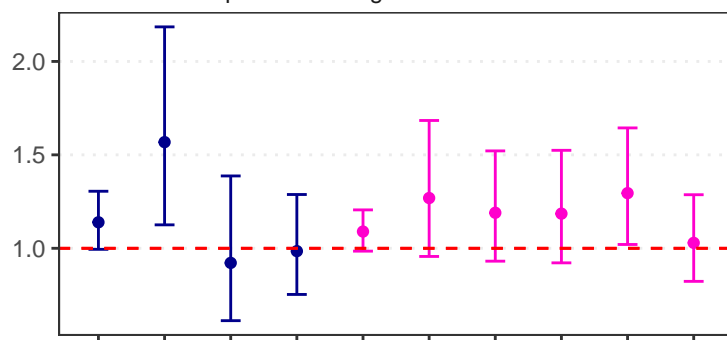
Transport 2015: May 1st to July 31st



Local 2012: August 1st to October 31st



Transport 2015: August 1st to October 31st



All Respiratory
Asthma
COPD
Pneumonia
All CVD
Arrhythmia
Cerebrovascular
Heart Failure
Ischemic Heart Disease
Myocardial Infarction

All Respiratory
Asthma
COPD
Pneumonia
All CVD
Arrhythmia
Cerebrovascular
Heart Failure
Ischemic Heart Disease
Myocardial Infarction

Outcome

Cardiopulmonary Cardiovascular Respiratory