

# ROAD ACCIDENT ANALYSIS

Road Surface

All

Weather Conditions

All

Total CY Casualties

196K

-11.9%

Total CY Accidents

144K

-11.7%

CY Fatal Casualties

2855

-33.3%

CY Serious Casualties

27K


-16.2%


CY Slight Casualties


166K


-10.6%


Casualties By Vehicle Type


Agricultural  
399

Bike  
15610

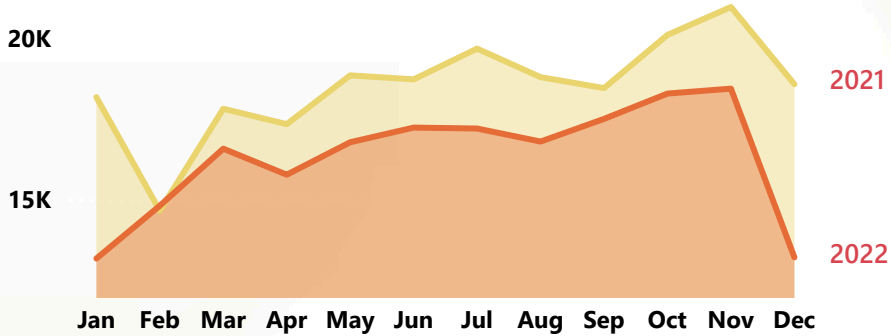
Bus  
6573

Car  
155804

Other  
1446

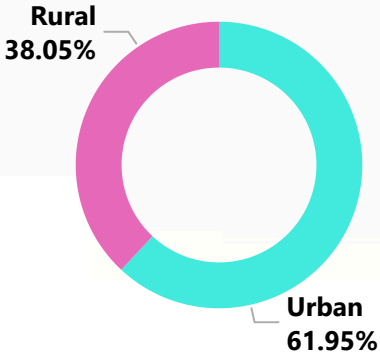
Truck  
15905

CY Casualties Vs PY Casualties Monthly Trend



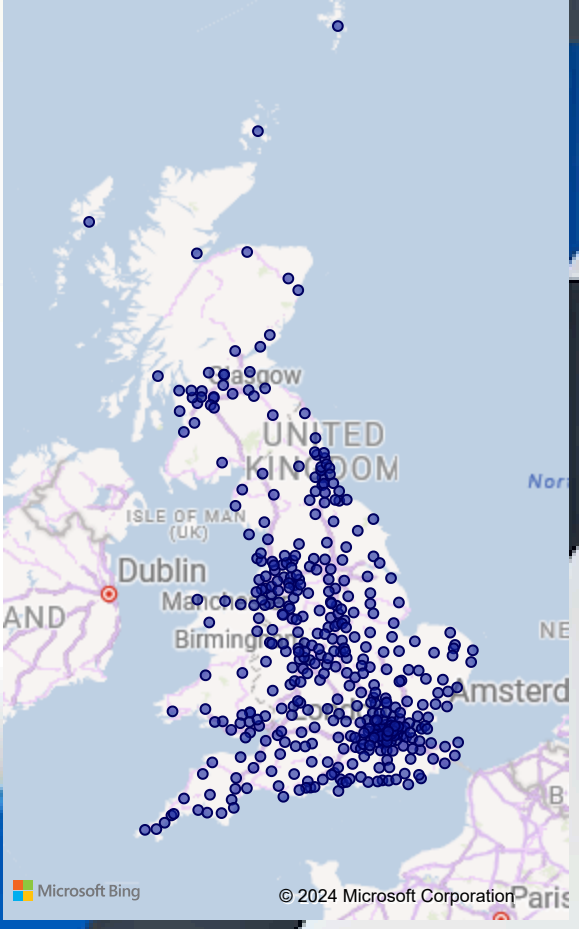
Month	2021	2022
Jan	18K	13K
Feb	15K	14K
Mar	17K	16K
Apr	16K	15K
May	18K	17K
Jun	18K	17K
Jul	19K	17K
Aug	18K	16K
Sep	17K	17K
Oct	20K	18K
Nov	21K	18K
Dec	18K	13K

CY Casualties by Urban/Rural

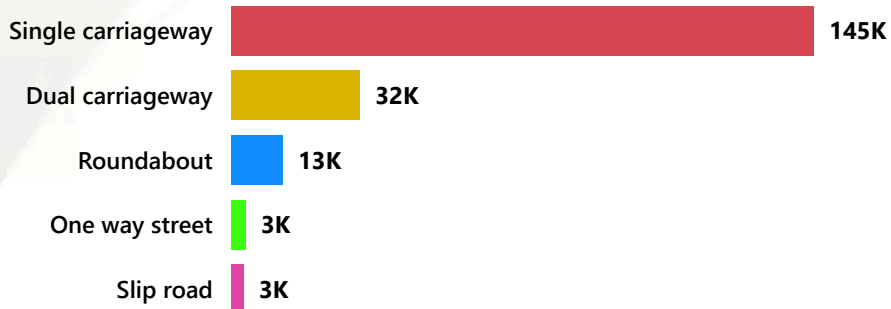


Category	Percentage
Urban	61.95%
Rural	38.05%

Casualties By Location

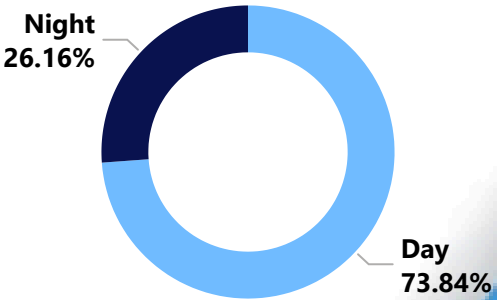


Casualties by Road Type



Road Type	Casualties
Single carriageway	145K
Dual carriageway	32K
Roundabout	13K
One way street	3K
Slip road	3K

Casualties by Light Conditions



Light Conditions	Percentage
Day	73.84%
Night	26.16%