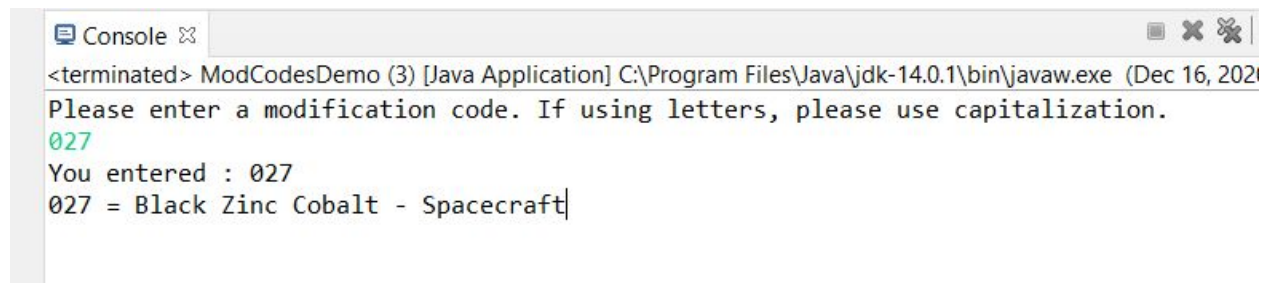


Here are some screenshots of the modification code identifying program developed specific to my current inventory. Screenshots were taken directly from Eclipse console.

The user enters a modification code. If the code exists in the accompanying text file, the program confirms the modification code entered, lists the description related to that code, and lists

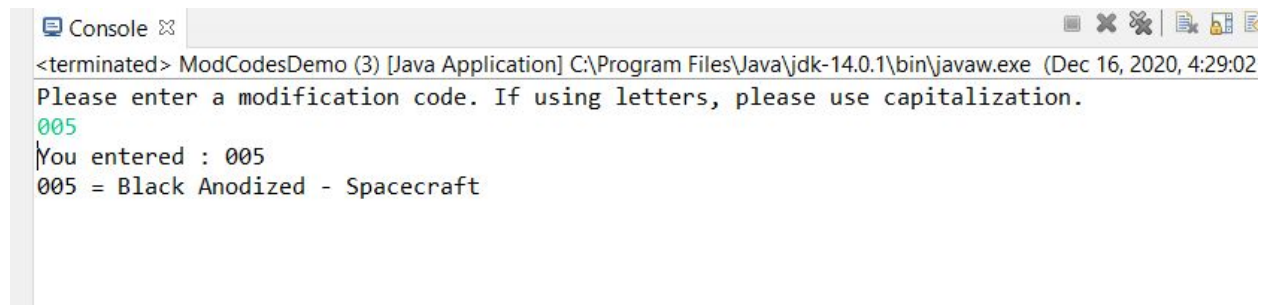
Four screenshots are listed below

#### Screenshot One:



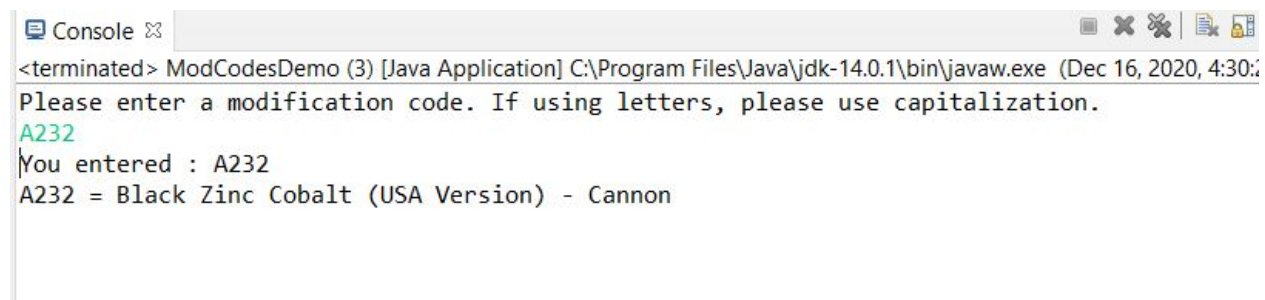
```
Console x
<terminated> ModCodesDemo (3) [Java Application] C:\Program Files\Java\jdk-14.0.1\bin\javaw.exe (Dec 16, 2020, 4:29:02 PM)
Please enter a modification code. If using letters, please use capitalization.
027
You entered : 027
027 = Black Zinc Cobalt - Spacecraft
```

#### Screenshot Two:



```
Console x
<terminated> ModCodesDemo (3) [Java Application] C:\Program Files\Java\jdk-14.0.1\bin\javaw.exe (Dec 16, 2020, 4:29:02 PM)
Please enter a modification code. If using letters, please use capitalization.
005
You entered : 005
005 = Black Anodized - Spacecraft
```

#### Screenshot Three:



```
Console x
<terminated> ModCodesDemo (3) [Java Application] C:\Program Files\Java\jdk-14.0.1\bin\javaw.exe (Dec 16, 2020, 4:30:02 PM)
Please enter a modification code. If using letters, please use capitalization.
A232
You entered : A232
A232 = Black Zinc Cobalt (USA Version) - Cannon
```

**Screenshot Four - Error displays if the modification code is not found in the accompanying file:**  
(Please see next page for the screenshot)

Console

<terminated> ModCodesDemo (3) [Java Application] C:\Program Files\Java\jdk-14.0.1\bin\javaw.exe (Dec 16, 2020, 4:31:51 PM)  
Please enter a modification code. If using letters, please use capitalization.

A299

You entered : A299

Error: Modification Code Not Found