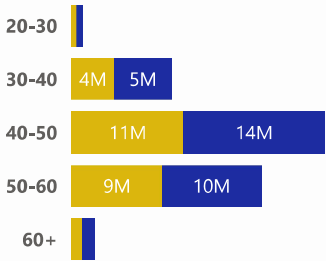
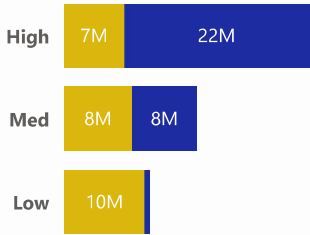


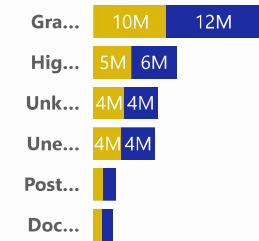
Revenue by Age Group



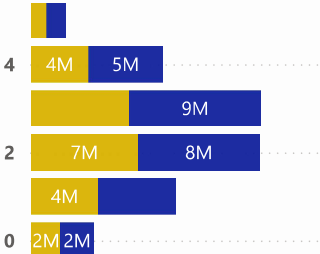
Revenue by Income Group



Revenue by Education Level

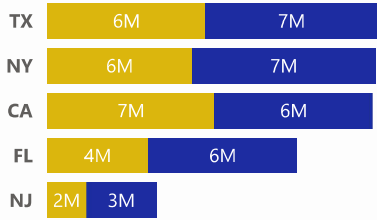


Revenue by Dependent Count

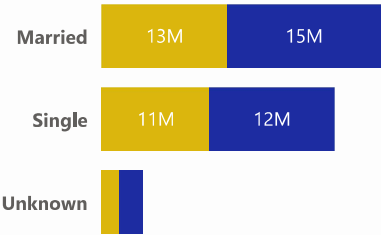


Credit Card Customer Report

Top 5 States



Revenue by Marital Status



Revenue  
55.3M

Income  
576M

Total Interest  
8M

CSS  
3.19



week\_start\_date

All



customer_job	Sum of Revenue	Sum of interest_earned	Sum of income
Blue-collar	6904278.6	952801	72262158
Businessman	17387832.3	2539390	186959919
Govt	8111701.4	1160016	88773989
Retirees	4535184.2	630359	48675030
Selfemployed	8261757.8	1119742	75313288
White-collar	10114655.9	1441074	103930055
Total	55315410.2	7843382	575914439

Revenue by Week

