



Overall



Vehicle Type



Revenue



Cancellation



Ratings

Date

01-07-2024

31-07-2024

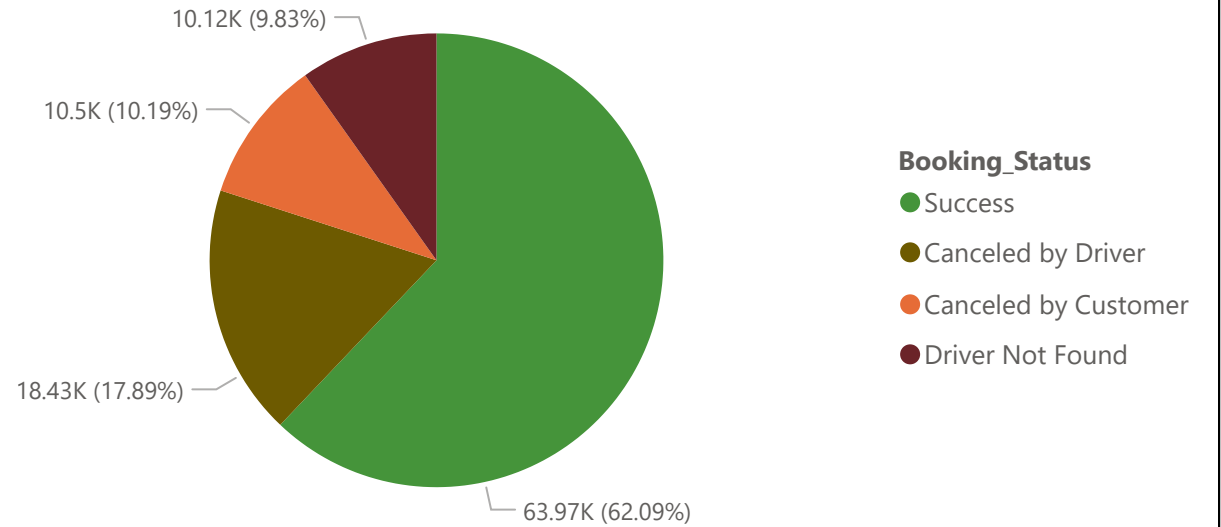
Total Bookings

103024

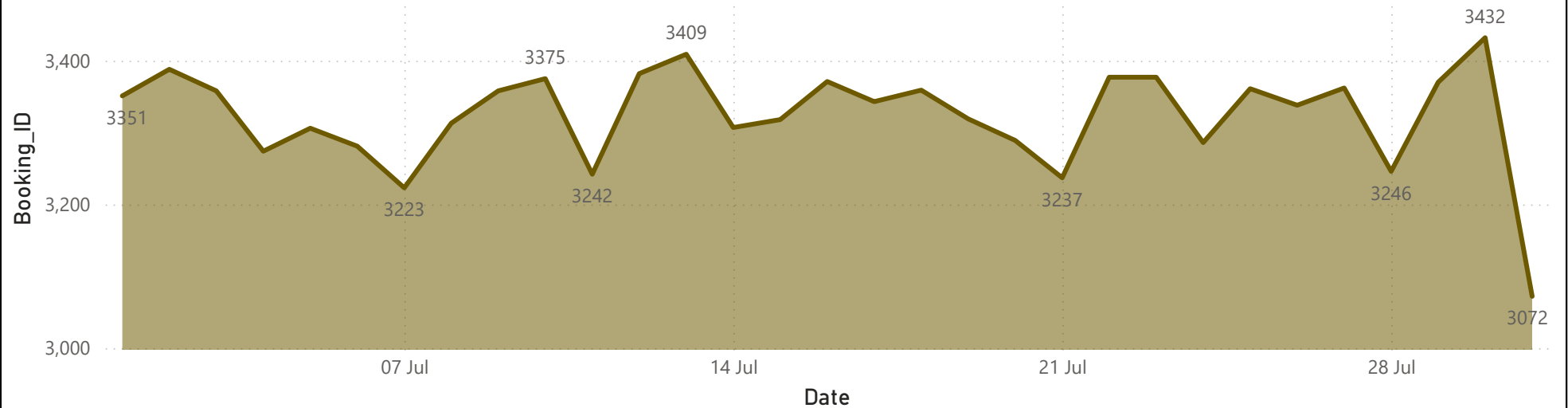
Total Booking Value

57M

Bookings Status Breakdown



Ride Volume Over Time





Overall



Vehicle Type



Revenue



Cancellation



Ratings








Date

01-07-2024



31-07-2024



Vehicle Type	Total Booking Value	Success Booking Value	Avg. Distance Travelled	Total Distance Travelled
 Prime Sedan	8.30M	5.22M	15.76	235K
 Prime SUV	7.93M	4.88M	15.27	224K
 Prime Plus	8.05M	5.02M	15.45	227K
 Mini	7.99M	4.89M	15.51	226K
 Bike	7.99M	4.97M	15.53	228K
 E-Bike	8.18M	5.05M	15.58	231K
 Auto	8.09M	5.05M	6.24	92K



Overall



Vehicle Type



Revenue

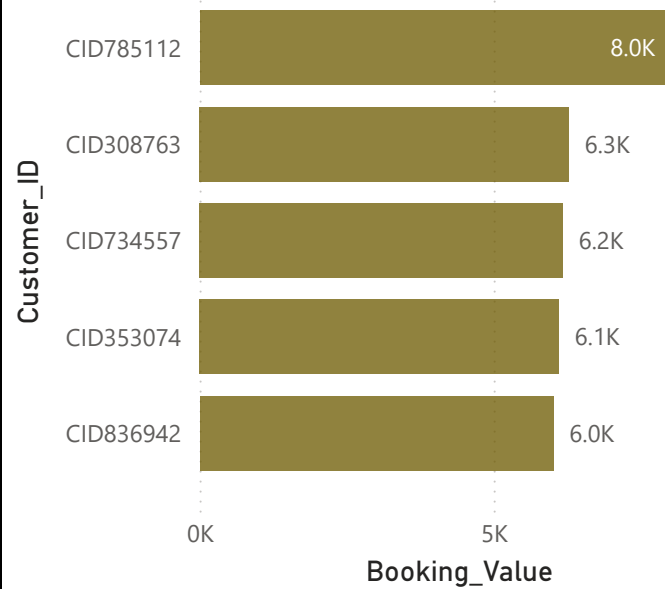


Cancellation



Ratings

Top 5 Customers



Total Revenue

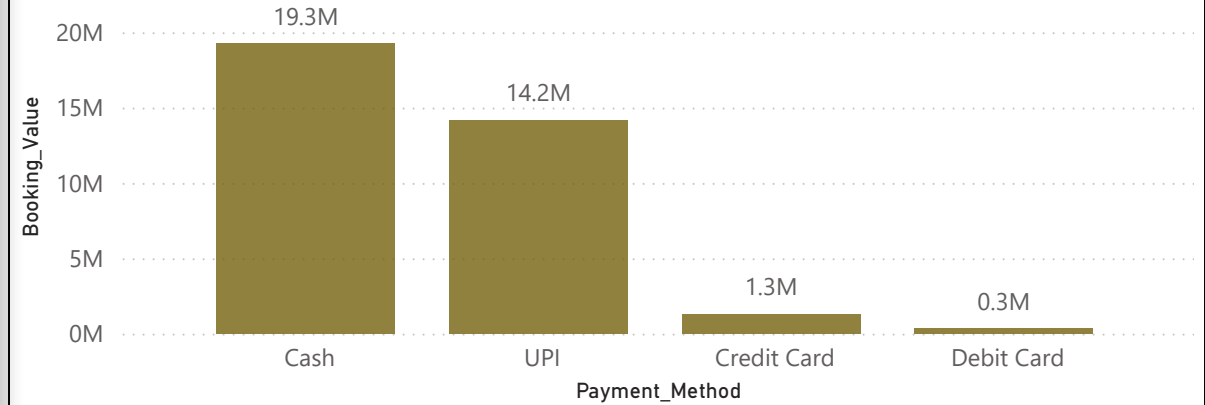
35M

Date

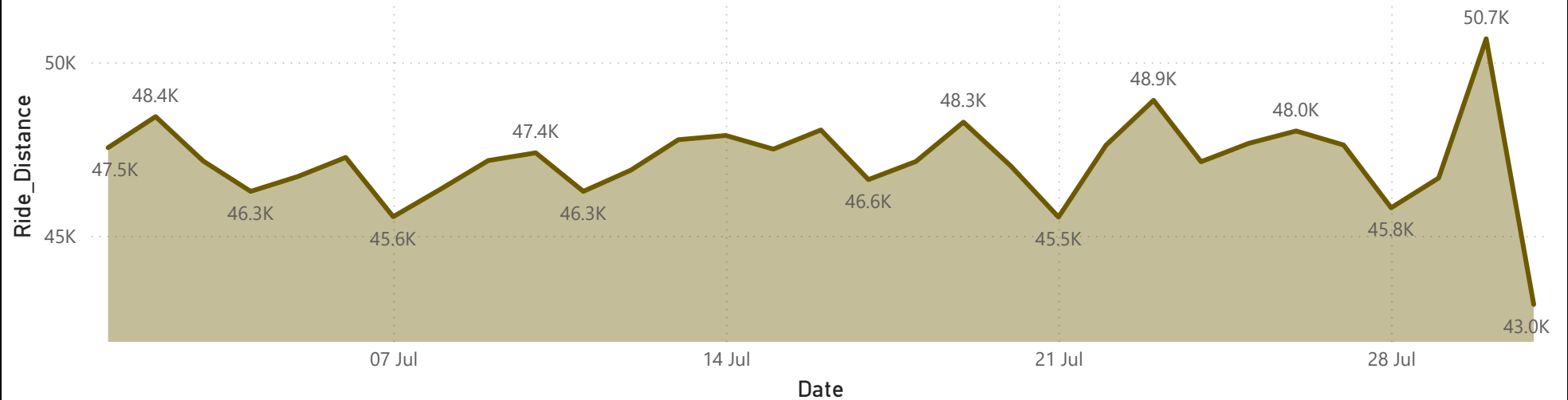
01-07-2024

31-07-2024

Revenue By Payment Method



Revenue By Date





Overall



Vehicle Type



Revenue



Cancellation



Ratings

Date

01-07-2024

31-07-2024

Total Bookings

103.02K

Success Bookings

63.97K

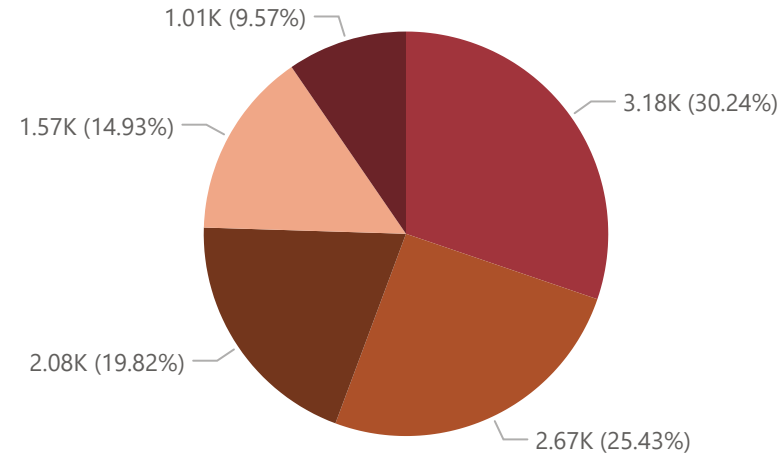
Cancelled Bookings

28.93K

Cancellation Rate

28.08

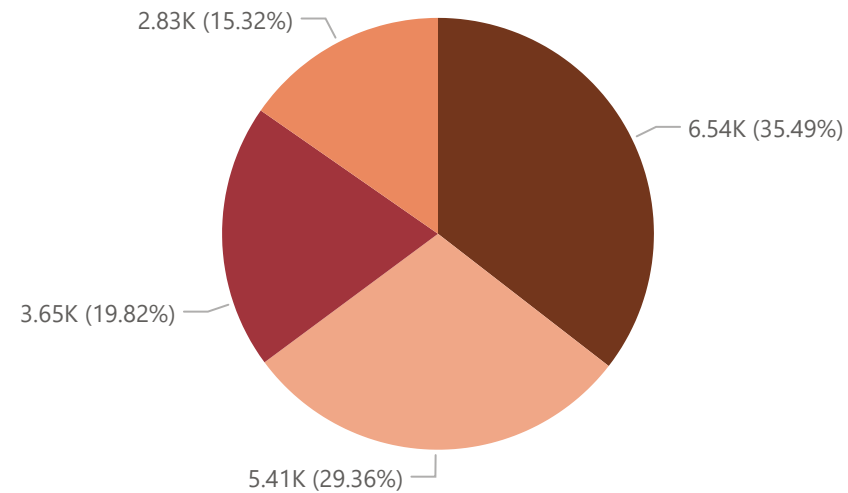
Canceled_Rides_by_Customer



Canceled_Rides_by_Customer

- Driver is not moving toward...
- Driver asked to cancel
- Change of plans
- AC is Not working
- Wrong Address

Canceled_Rides_by_Drivers



Canceled_Rides_by_Driver

- Personal & Car related issue
- Customer related issue
- Customer was coughing/sick
- More than permitted people...



Date

01-07-2024

31-07-2024

Drivers Ratings

 Prime Sedan	 Prime SUV	 Prime Plus	 Mini	 Bike	 E-Bike	 Auto
3.99	4.01	4.00	3.99	3.99	4.01	4.00

Customers Ratings

 Prime Sedan	 Prime SUV	 Prime Plus	 Mini	 Bike	 E-Bike	 Auto
4.00	4.00	4.01	4.00	3.99	3.99	4.00



Overall



Vehicle Type



Revenue



Cancellation



Ratings