



Atliq Presence Insights

91.83%

Presence %

10.00%

WFH %

1.10%

SL %

Employee Code	Name	Presence %	WFH %	SL %
Atq -331	Jonah Hamilton	88.37%	10.53%	2.33%
Atq -334	Boston Morse	96.43%	0.00%	0.00%
Atq -334	Charity Singleton	100.00%	0.00%	0.00%
Atq -335	Madelynn Gray	75.00%	11.11%	5.21%
Atq -335	Tori Shannon	98.21%	0.00%	0.00%
Atq -343	Myla Klein	91.07%	3.92%	1.79%
Atq -348	Weston Horton	91.07%	1.96%	0.00%
Atq -348	Zaiden Wheeler	80.00%	100.00%	0.00%
Atq -349	Trystan Ortega	72.22%	0.00%	1.85%
Atq -350	Alexander Davenport	100.00%	100.00%	0.00%
Atq -361	Makai Hardy	100.00%	100.00%	0.00%
Atq -362	Kiana Mcmillan	93.33%	0.00%	0.00%
Ata -364	Keaton Nixon	100.00%	0.00%	0.00%

Name	April 2022	07 April 2022	08 April 2022	11 April 2022
Aditya Walls				
Adriel Pace	P	P	P	
Adyson Moyer	P	P	P	
Alexander Davenport				
Alyson Huber				
Ana Little	SL	P	P	
Andrew Cummings	P	P	P	
April Ayers	P	P	P	
Athena Rios				
Ayanna Atkins	ML	P	P	

Apr, 2022

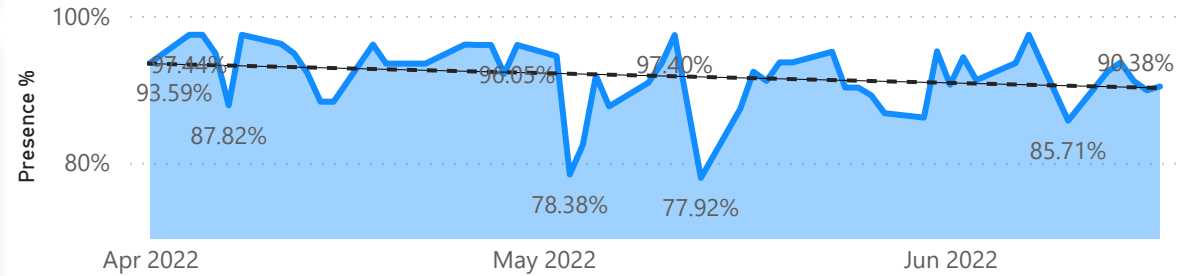
May, 2022

Jun, 2022

01-04-2022

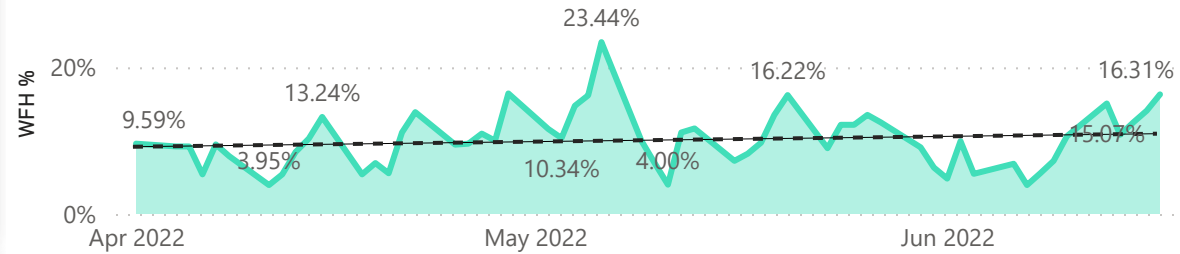
17-06-2022

Presence % by Date



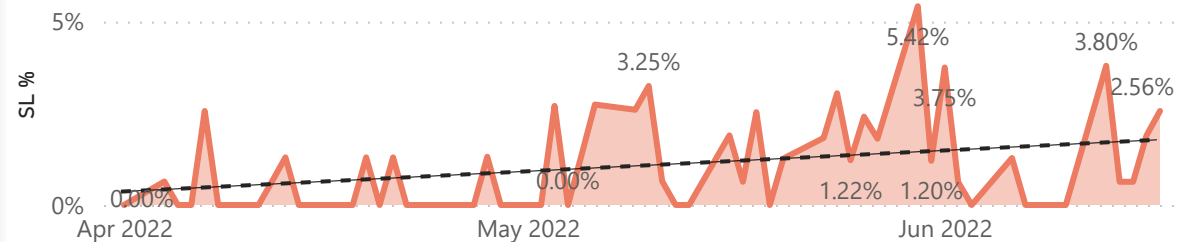
Day of week	Presence %
Mon	93.21%
Tue	93.03%
Wed	92.11%
Thu	90.72%
Fri	90.19%

WFH % by Date



Day of week	WFH %
Fri	13.01%
Thu	11.51%
Mon	8.77%
Wed	8.43%
Tue	8.11%

SL % by Date



Day of week	SL %
Mon	1.62%
Tue	1.22%
Thu	1.05%
Wed	0.93%
Fri	0.70%

SL - Sick Leave, WFH - Work From Home