

LEGEND

SYMBOL	CODE	DESCRIPTION	SYMBOL	CODE	DESCRIPTION
	Q	FIXED CIRCUIT BREAKER 4-POLE THERMAL-MAGNETIC TRIP UNIT		3-DC	REDUNDANCY MODULE
	Q	FIXED CIRCUIT BREAKER 3-POLE THERMAL-MAGNETIC TRIP UNIT		F	FUSE
	Q	FIXED CIRCUIT BREAKER 2-POLE THERMAL-MAGNETIC TRIP UNIT		Q	NORMALLY OPEN/CLOSED AUXILIARY CONTACT OF BREAKER
	Q	FIXED CIRCUIT BREAKER 1-POLE THERMAL-MAGNETIC TRIP UNIT		H	PILOT LIGHT
	Q	MOTORIZED FIXED CIRCUIT BREAKER 3-POLE		ES	EMERGENCY STOP PUSH BUTTON
	Q	FIXED CIRCUIT BREAKER 3-POLE MAGNETIC ONLY TRIP UNIT		PB	NORMALLY OPEN/CLOSED PUSH BUTTON
	Q	RCD 4 POLE		KM	COIL FOR CONTACTOR
	F	FUSE SWITCH 3-POLE		KM	NORMALLY OPEN/CLOSED CONTACT OF CONTACTOR
	SW	SWITCH DISCONNECTOR		K	COIL FOR RELAY
	D/L	THERMAL OVERLOAD RELAY		K	NORMALLY OPEN/CLOSED CONTACT OF RELAY
	CB	CONTROL BREAKER		TS	COIL FOR 24 HR TIME SWITCH
	KM	CONTACTOR 3-POLE		TS	CONTACTS FOR 24 HR TIME SWITCH
	∅	TERMINAL CONNECTORS		YU	UNDERVOLTAGE RELEASE COIL
		DIGITAL METER		YC	CLOSING COIL
	CT	CURRENT TRANSFORMER		MX	SHUNT TRIP COIL
	TRX	TRANSFORMER		S	CONTROL SELECTOR SWITCH
		SURGE ARRESTER		KT	COIL FOR ON DELAY TIMER
	VM	VOLTAGE MONITOR		KT	NORMALLY OPEN/CLOSED CONTACT FOR ON DELAY TIMER
	PS	AC TO DC POWER SUPPLY		M	MOTORIZER COIL
	TH	NORMALLY OPEN/CLOSED OR THERMOSTAT RELAY		CR	CURRENT RELAY
	HT	HEATER		P.S	24VDC/3A POWER SUPPLY

Serial N.:
-

Revision N.:
- - - - -

Date of Last Rev.
- - - - -

Client:
-

Legend

Legend

Description:
-

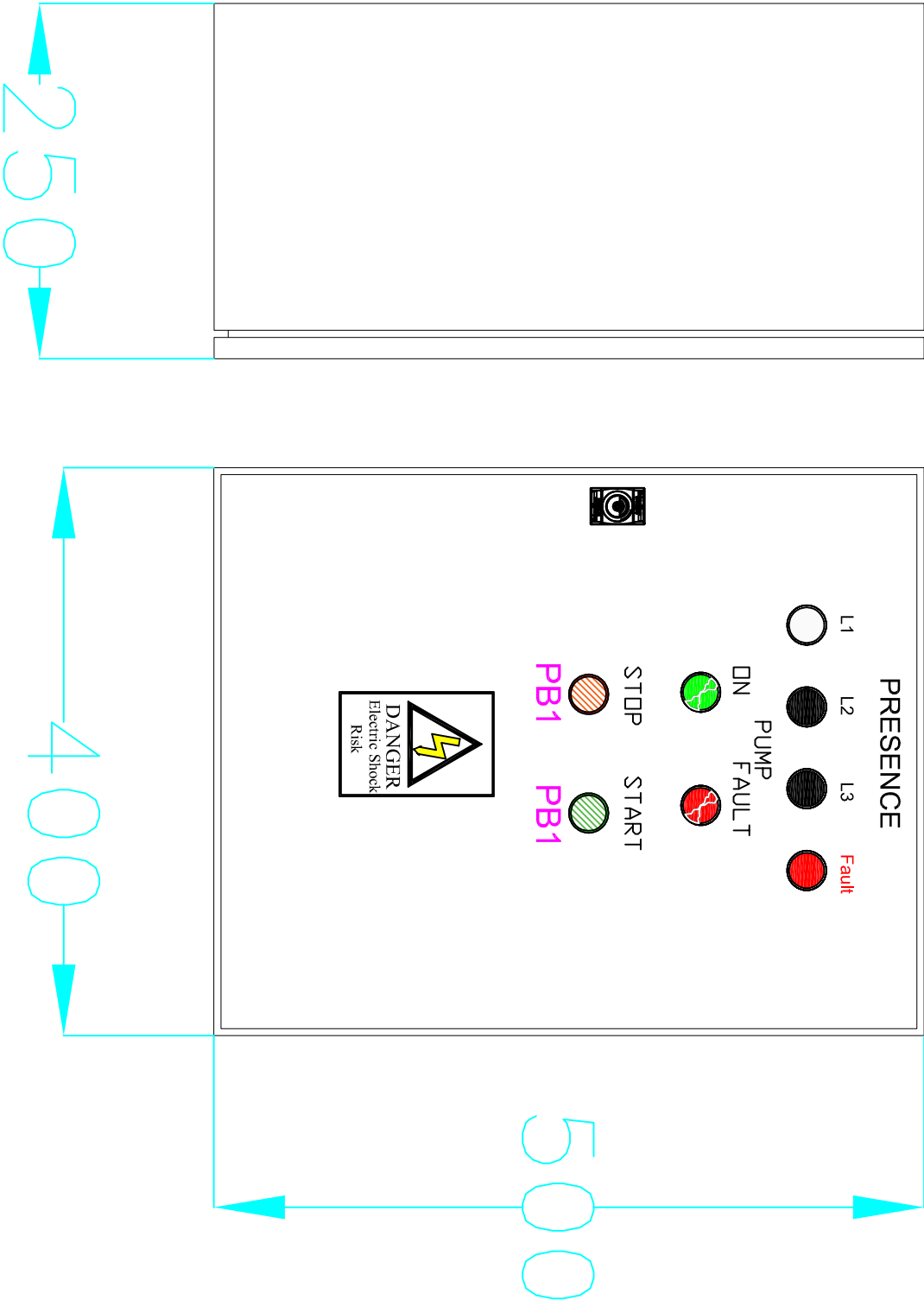
DIESEL CONTROL PANEL FOR WATERSMITH

Date:
Sheet N.:
Drawn By:
Approved By:

XX-XX-XX
1/1
SA
Eng.

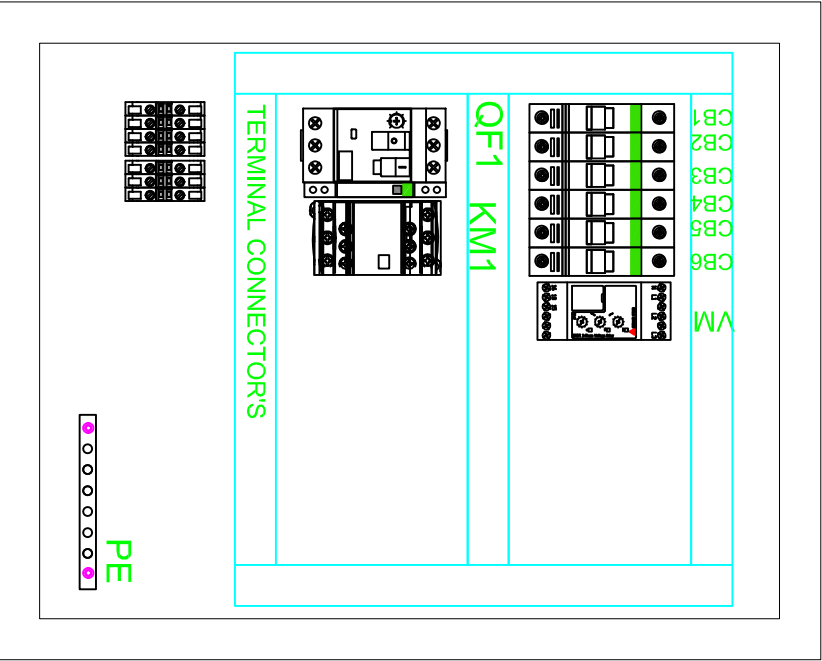
SIDE VIEW

DOOR VIEW



Serial N.:	Revision N.	Date of Last Rev.	Description:	Date:	XX-XX-XX				
JOB N.:	Client:			Sheet N.:	1/1				
A	B	C	D	E	F	G	H	Approved By:	Eng.

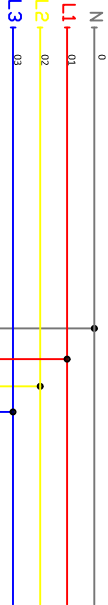
DEVICE VIEW



PANEL DEPTH: 250

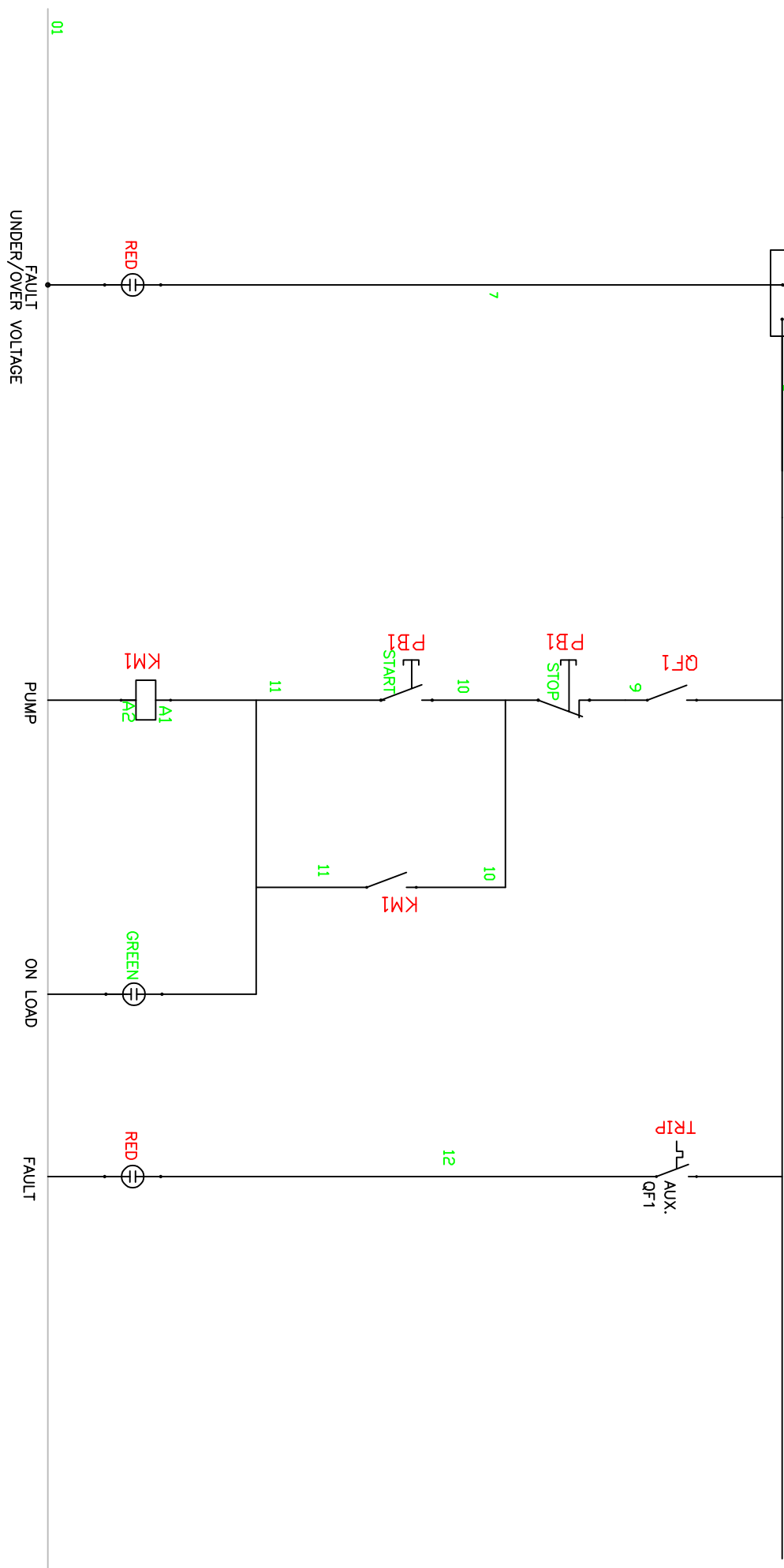
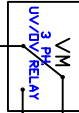


Serial N.:	Revision N.	Date of Last Rev.	Description:	Date:	XX-XX-XX
JOB N.:	Client:			Sheet N.:	1/1
				Drawn By:	SA
				Approved By:	Eng.



PUMP control

Selector Switch S11-0-2		
1	AUTO	1
0	OFF	0
2	MAN	2



Switchboard

Serial N.:	Revision N.	Date of Last Rev.	Description:	Date:	XX-XX-XX
JOB N.:	Client:		DIESEL CONTROL PANEL FOR WATERSMITH	Sheet N.:	1/1
				Drawn By:	SA
				Approved By:	Eng.