

# STORE DASHBOARD

Region

Central

East

South

West

2M

Sum of Sales

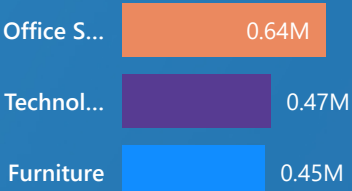
22K

Sum of Quantity

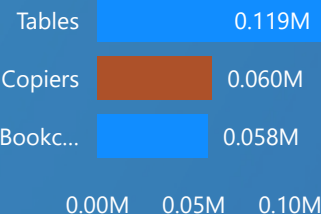
175K

Sum of Profit

## Sum of Sales by Category



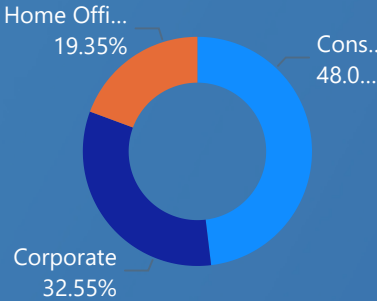
## Sum of Sales by Sub-Category



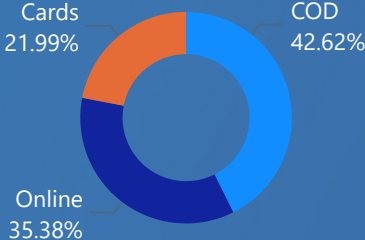
## Sum of Sales by Ship Mode



## Sum of Sales by Segment

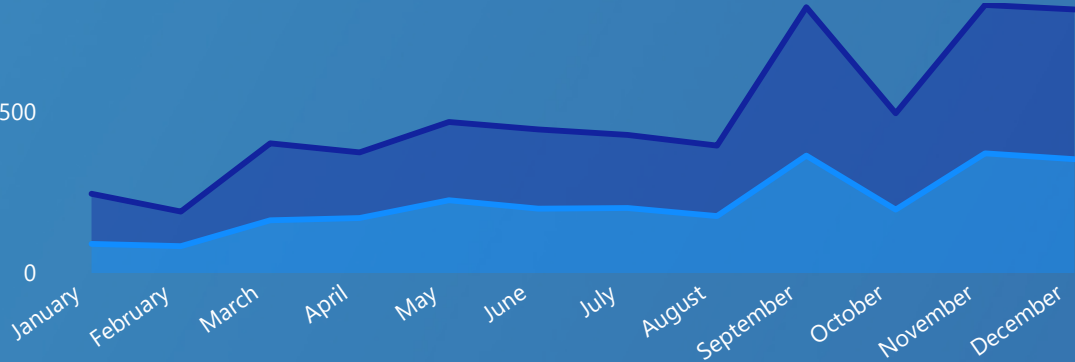


## Sum of Sales by Payment Mode



## Count of Sales by Month and Year

Year ● 2019 ● 2020



## Count of Profit by Month and Year

Year ● 2019 ● 2020

