

Credit Card Transaction Report

Q4

Q3

Q2

Q1

Week_Start_Date

All

Revenue

57M

Total Interest

8M

Transaction
Amount

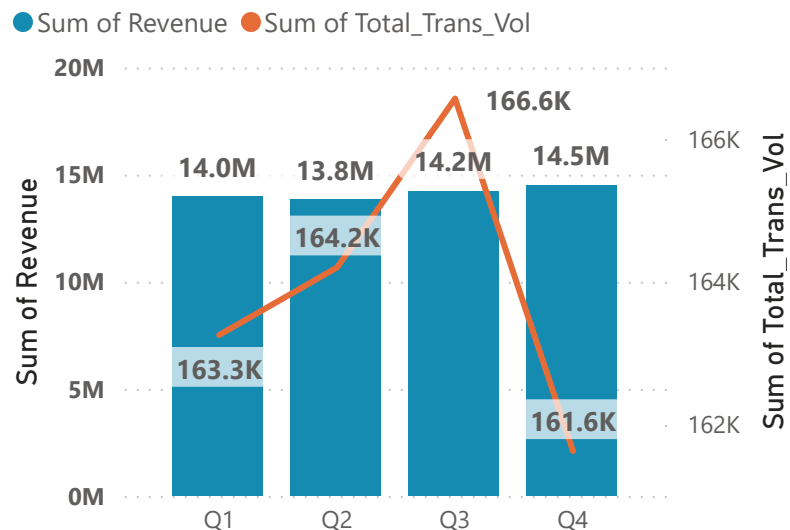
46M

Transaction
Count

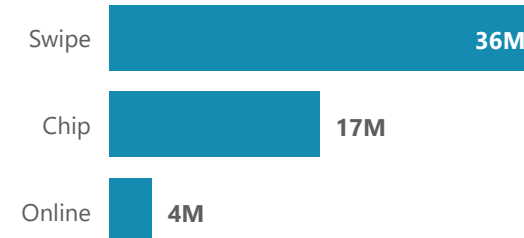
655.7K

Card_Category	Sum of Revenue	Sum of Interest_Earned	Sum of Annual_Fees
Blue	47,188,612	6,614,173	2,733,690
Silver	5,659,109	821,923	189,590
Gold	2,533,682	384,755	57,565
Platinum	1,135,608	161,629	20,665
Total	56,517,011	7,982,480	3,001,510

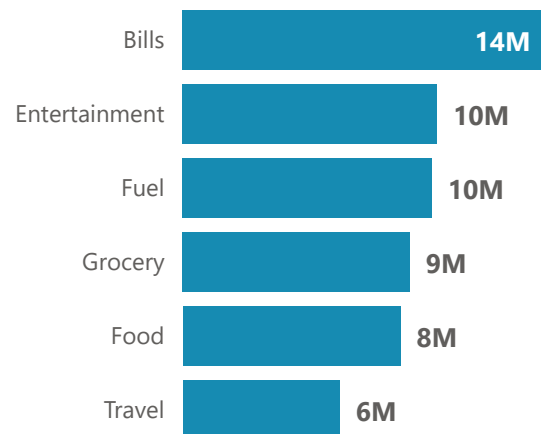
QTR Revenue and Transaction Count



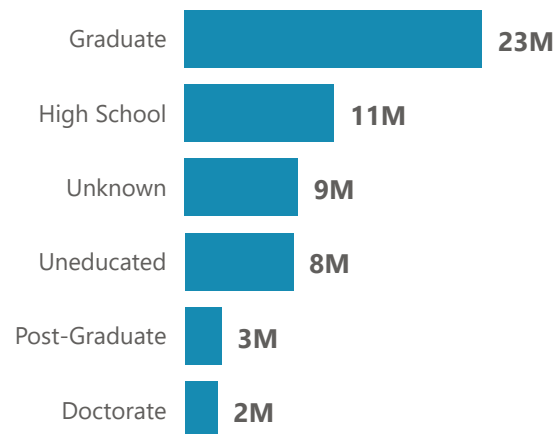
Revenue by Transaction Type



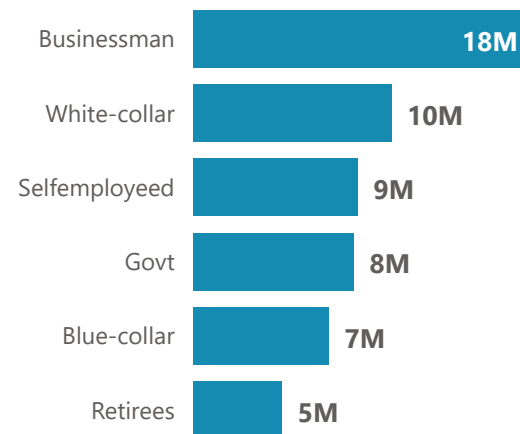
Revenue by Expenditure Type



Revenue by Education Level



Revenue by Customer Job



Revenue by Card Category

