

Years

2019

2020

Quarter

QTR 1

QTR 3

QTR 2

QTR 4

Rank

Store 1

Store 4

Store 2

Store 5

Store 3

127.41M

Total Revenue

39.04K

Average Revenue

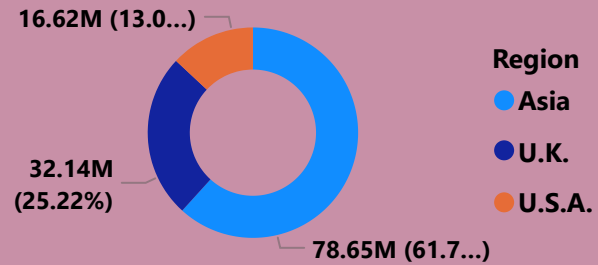
3264

Total Country

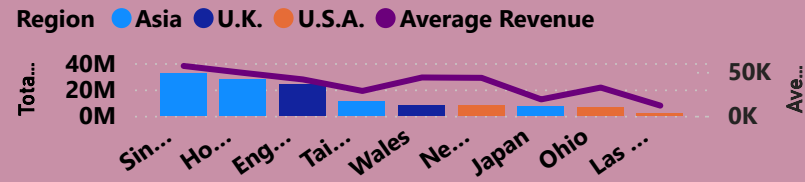
3264

Total Transactions

Total Revenue by Region



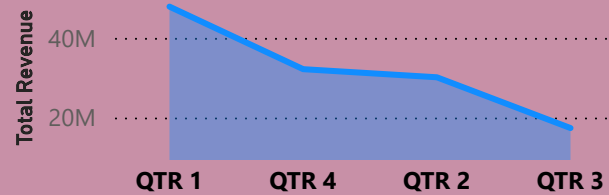
Total Revenue and Average Revenue by Country and Region



Total revenue by store



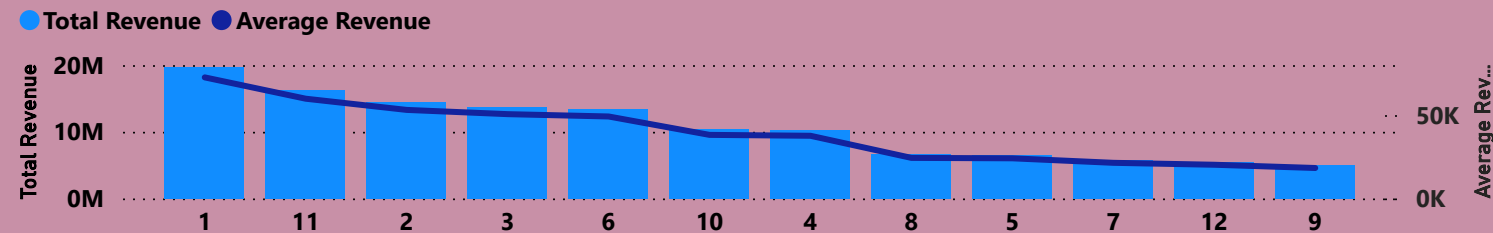
Total Revenue by Quarter



Total Revenue by Products and store



Total Revenue and Average Revenue by Month



Sales Reps Total Transaction

Sales Reps	Total Transaction
Aaron C.	19
Andrew T.	19
Bryan K.	19
Claire P.	19
Dennis C.	19
Edson L.	19
Emma J.	19
George C.	19
Jansen B.	19
Jason W.	19
Louis N.	19
Michelle L.	19
Simon W.	19
Toshiro T.	19
Trevor P.	19
Winnie C.	19
Total	326