

# Credit Card Transaction Report

Revenue  
55M

Interest  
8M

Amount  
45M

Count  
656K

Week\_Start\_Date  
All

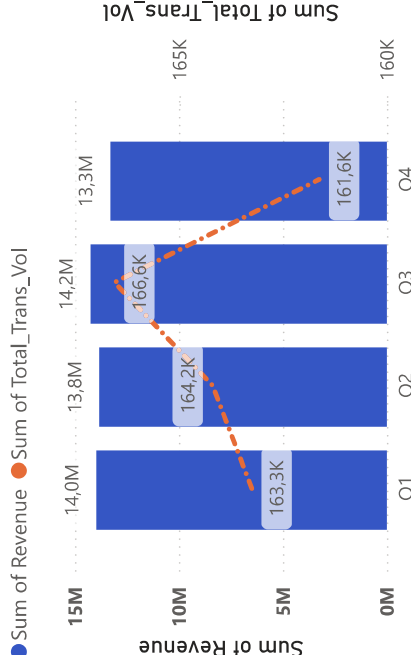
F M

Silver Blue Gold Platin...

Med Low High

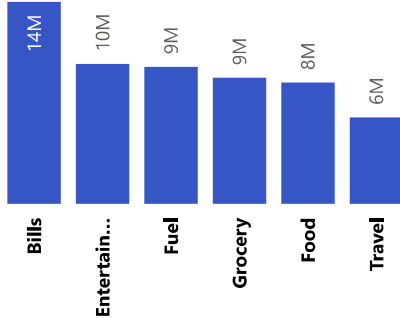
Q1 Q2 Q3 Q4

QTR Revenue and total\_trans\_count

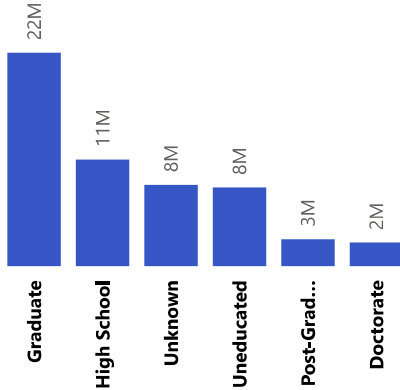


Card_Category	Sum of Revenue	Sum of Total_Trans_Amt	Sum of Interest_Earned
Blue	46139398	36957875	64958
Gold	2454072	2024078	3737
Platinum	1135608	953314	1616
Silver	5586332	4586746	8120
Total	55315410	44522013	78433

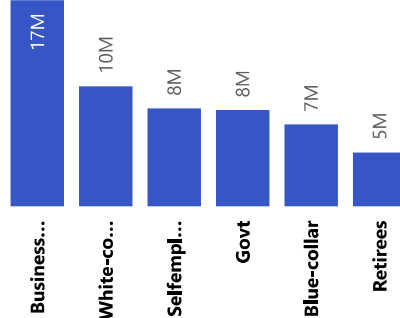
Revenue by Exp Type



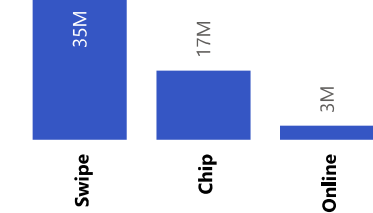
Revenue by Education Level



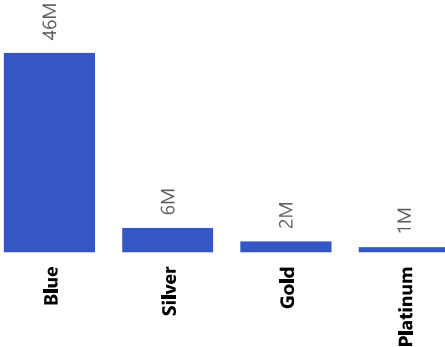
Revenue by Customer Job



Revenue by Use Chip



Revenue by Card Category



# Credit Card Customer Report

Revenue  
55M

Interest  
8M

Income  
576M

CSS  
3,19

Q1 Q2 Q3 Q4

Silver Blue Gold Plati...

Week\_Start\_Date  
All

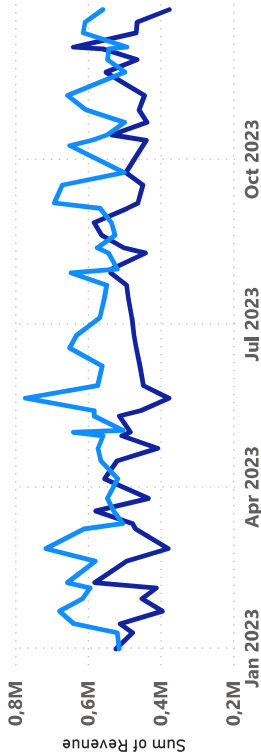
M F

Med

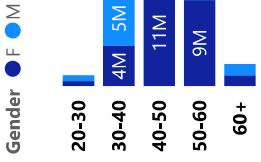
Low High

Swipe Online Chip

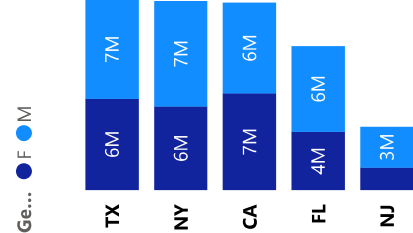
Revenue by Week



Revenue by Age Group



Top 5 States



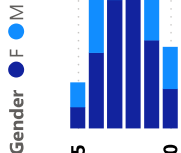
Car Owner count



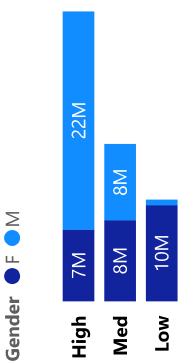
House Owner count



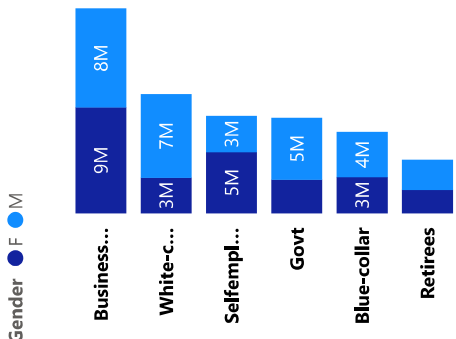
Revenue by Dependent



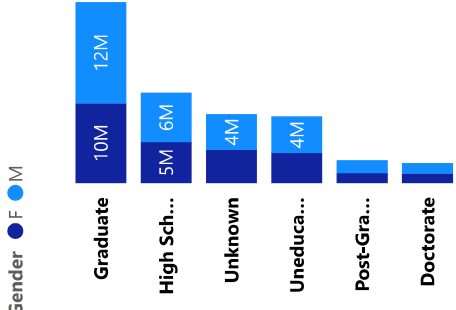
Revenue by Income Group



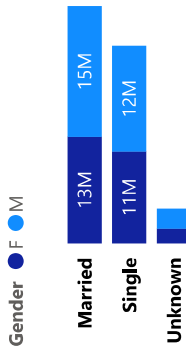
Revenue by Customer Job



Revenue by Education Level



Revenue by Marital Status



Customer_Job	Sum of Revenue	Sum of Interest_Earned	Sum of Income
Blue-collar	6904279	952801	72262158
Businessman	17387832	2539390	186959919
Govt	8111701	1160016	88773989
Retirees	4535184	630359	48675030
Selfemployed	8261758	1119742	75313288
White-collar	10114656	1441074	103930055
Total	55315410	7843382	575914439