

Filter By City

All

Filter By Room Type

All

May 22

Jun 22

Jul 22

W 19

W 20

W 21

W 22

W 23

W 24

W 25

W 26

W 27

W 28

W 29

W 30

W 31

REVENUE

1.69bn

0.00

↑ 0.00

↑ 0.00

REVPAR

7.34K

0.00

↑ 0.00

↑ 0.00

DSRN

2.53K

0.00

→ 0.00

↓ 0.00

OCCUPANCY %

57.8%

ADR

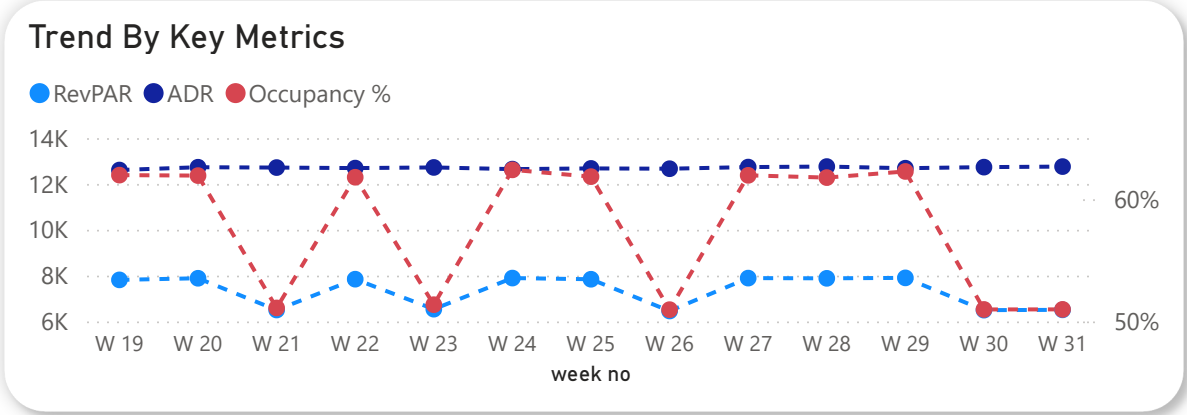
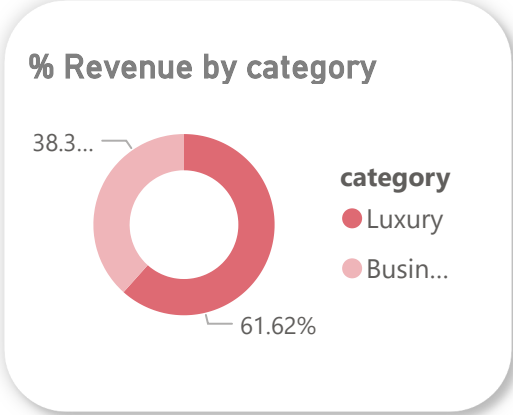
12.70K

REALIZATION

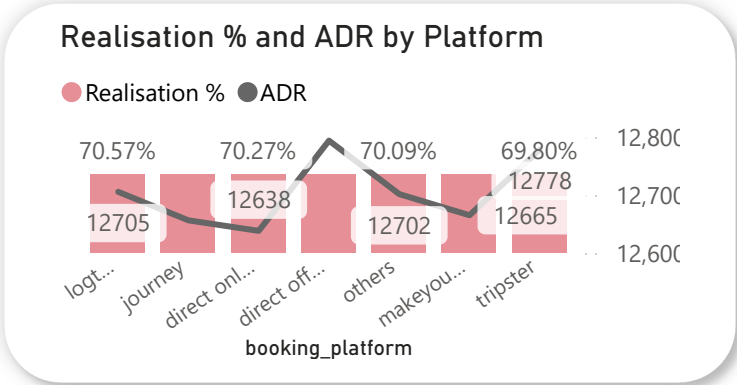
70.1%

% values in bottom are week on week change

Day Type	RevPAR	Occupancy %	ADR	Realisation %
weekend	7,972	62.64%	12,725	70.59%
weekday	7,083	55.85%	12,682	69.94%
Total	7,337	57.79%	12,696	70.14%



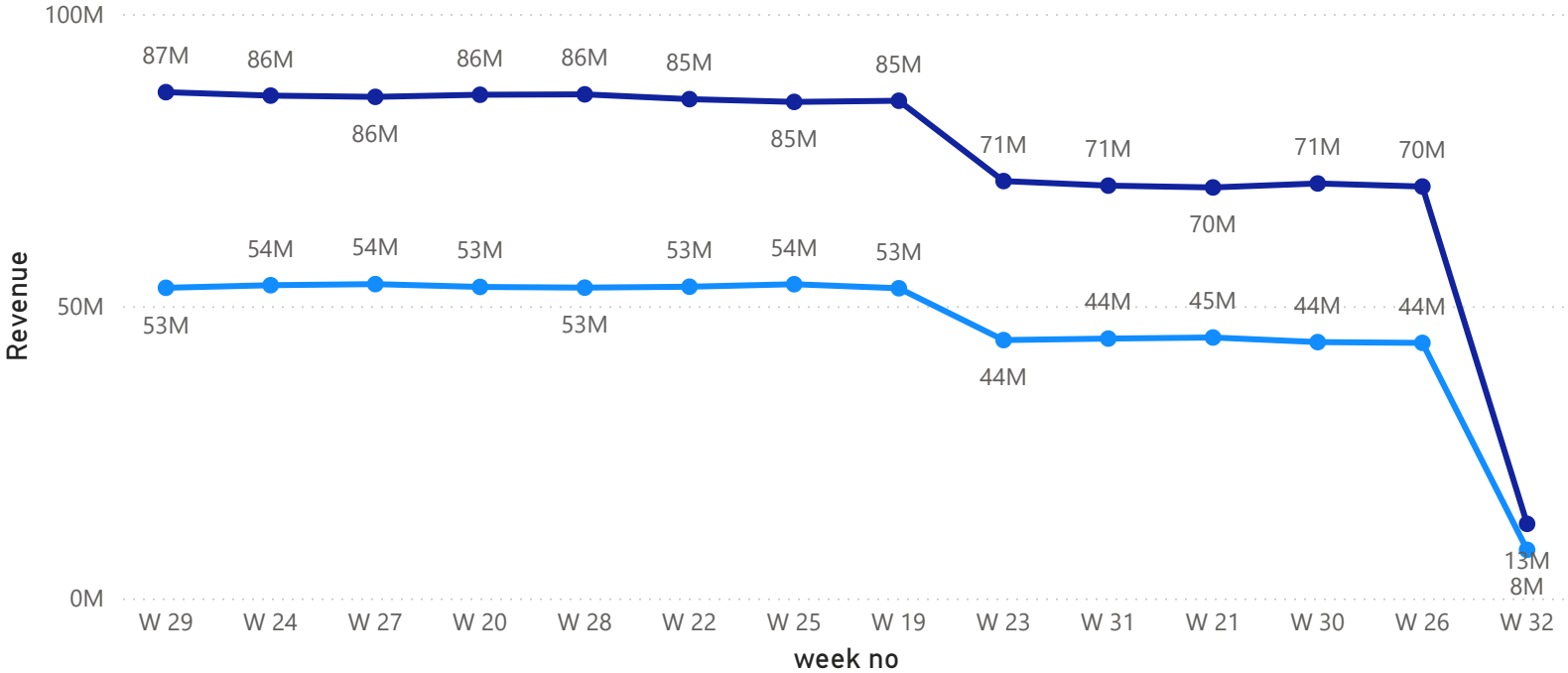
property_id	property_name	city	Revenue	RevPAR	Occupancy %	ADR	DSRN	DBRN	DURN	Realisation %	Cancellation %	Average Rating
18559	Atliq Exotica	Hyderabad	47M	4,061	44.57%	9.1K	128	57	40	70.57%	24.33%	2.33
18563	Atliq Palace	Hyderabad	44M	5,014	52.89%	9.5K	97	51	36	69.57%	26.00%	3.07
18558	Atliq Grands	Hyderabad	46M	5,514	53.38%	10.3K	91	49	34	69.73%	25.07%	3.06
19558	Atliq Grands	Bangalore	54M	5,527	44.33%	12.5K	107	47	33	70.06%	24.49%	2.37
18561	Atliq Blu	Hyderabad	55M	5,679	65.46%	8.7K	107	70	49	70.36%	24.27%	4.25
18560	Atliq City	Hyderabad	60M	6,068	66.07%	9.2K	109	72	51	70.91%	24.13%	4.26
18562	Atliq Bay	Hyderabad	68M	6,216	65.81%	9.4K	121	80	56	70.20%	24.68%	4.31
16562	Atliq Bay	Delhi	56M	6,254	53.40%	11.7K	98	52	36	69.34%	25.24%	3.07
16560	Atliq City	Delhi	54M	6,281	53.61%	11.7K	95	51	36	71.20%	24.03%	3.01
19563	Atliq Palace	Bangalore	68M	6,768	53.42%	12.7K	110	59	41	69.50%	25.36%	3.02
19561	Atliq Blu	Bangalore	72M	6,774	53.25%	12.7K	117	62	43	69.80%	24.64%	3.08
17562	Atliq Bay	Mumbai	51M	6,803	44.86%	15.2K	83	37	26	69.60%	25.44%	2.37
19559	Atliq Exotica	Bangalore	59M	6,851	53.73%	12.8K	95	51	36	70.76%	24.54%	3.04
17564	Atliq Seasons	Mumbai	65M	7,397	44.57%	16.6K	97	43	31	70.59%	24.81%	2.30
16558	Atliq Grands	Delhi	36M	7,525	65.81%	11.4K	52	34	24	70.01%	25.08%	4.25
Total			1688M	7,337	57.79%	12.7K	2,528	1,461	1,025	70.14%	24.84%	3.62



RevPAR - Revenue per Available Room | DSRN - Daily Sellable Room Nights | ADR - Average Daily Rate | DBRN - Daily Booked Room Nights | DURN - Daily Utilized Room Nights

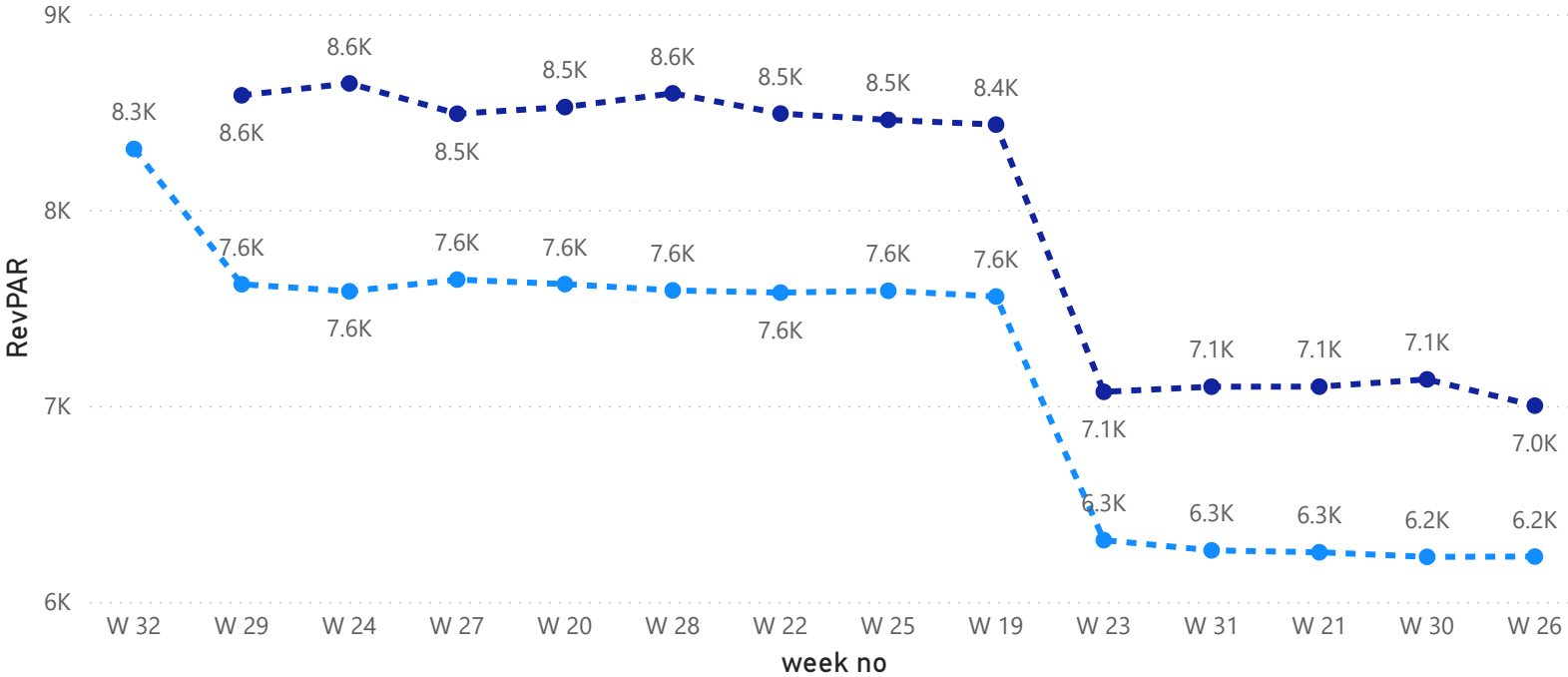
# Revenue by week no and category

category ● Business ● Luxury

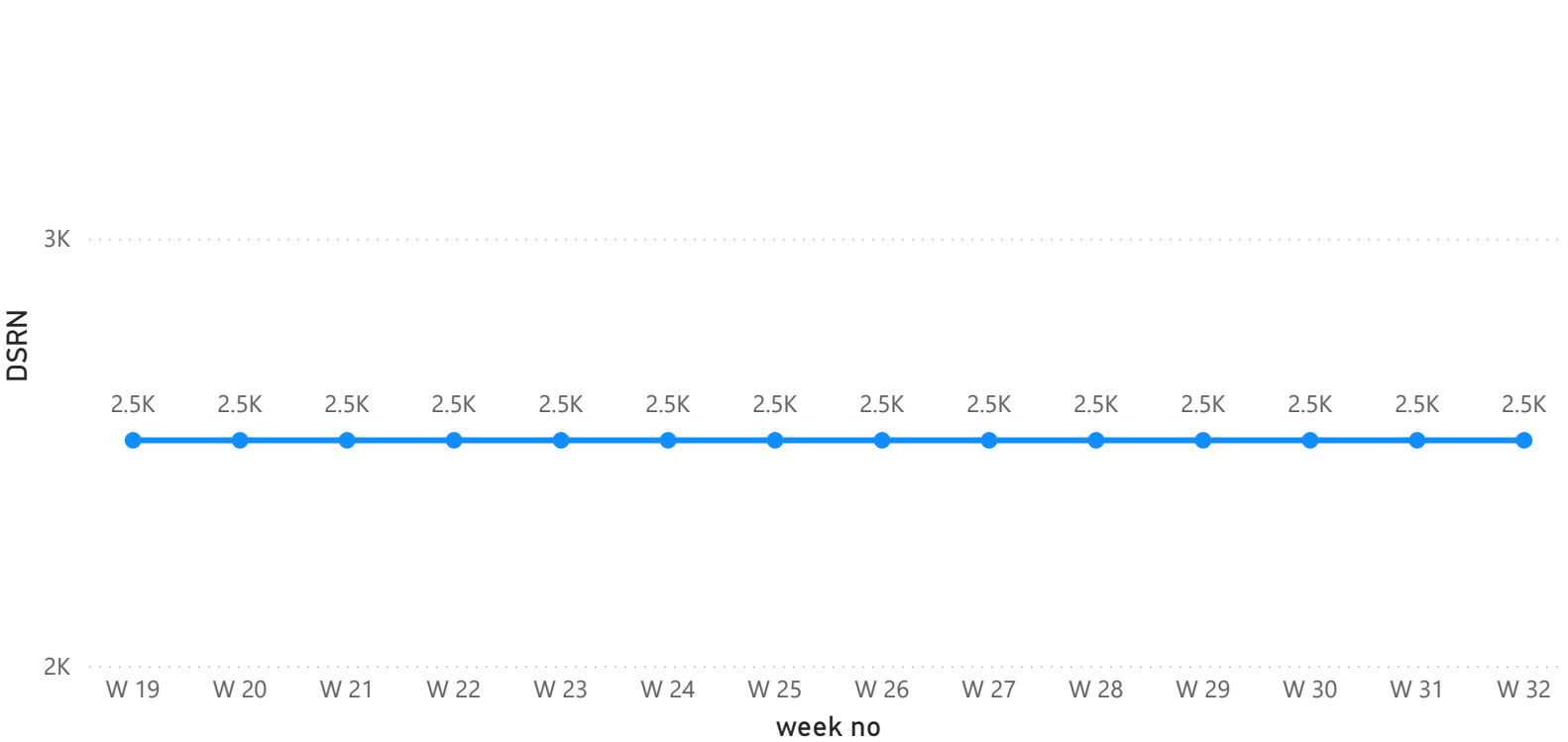


# RevPAR by week no and day\_type

day\_type ● weekday ● weekend



DSRN by week no



# Revenue by week no and day\_type

day\_type ● weekday ● weekend

