

# HR Analytics Dashboard

Associates Degree

Bachelor's Degree

Doctoral Degree

High School

Master's Degree

Overall Employees

1470

Attrition

237

Attrition Rate

16.1%

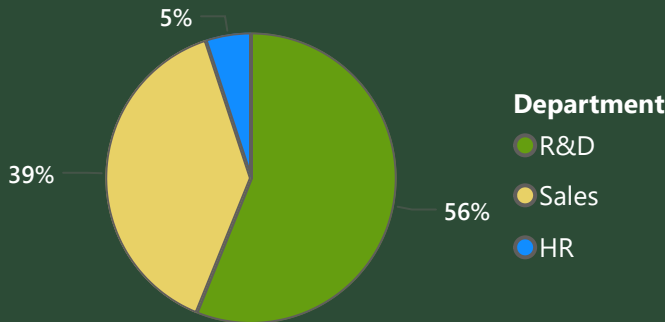
Active Employees

1233

Average Age

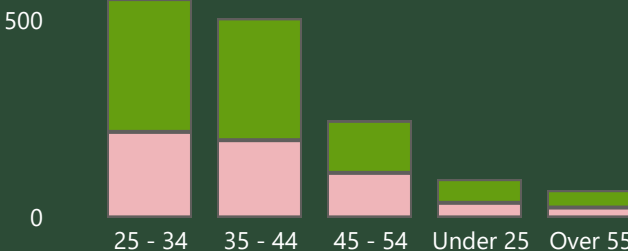
37

## Department wise Attrition



## Num of Employee Count by Age Group

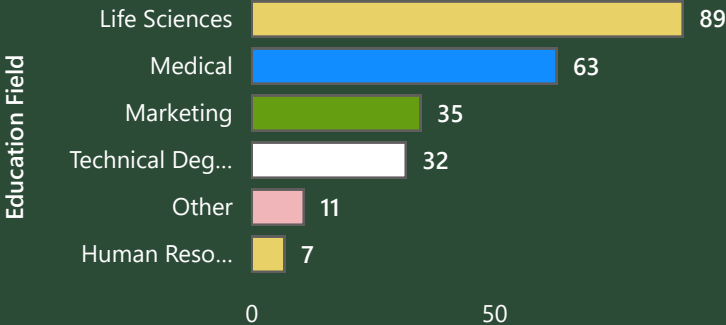
Gender Female Male



## Jon Satisfaction Rating

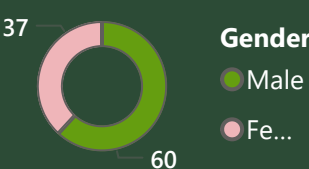
Job Role	1	2	3	4	Total
Sales Representative	12	21	27	23	83
Sales Executive	69	54	91	112	326
Research Scientist	54	53	90	95	292
Research Director	15	16	27	22	80
Manufacturing Director	26	32	49	38	145
Manager	21	21	27	33	102
Laboratory Technician	56	48	75	80	259
Human Resources	10	16	13	13	52
Total	289	280	442	459	1470

## Education Field wise Attrition

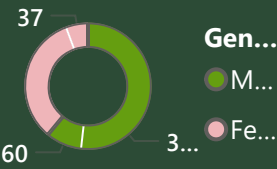


## Attrition Rate by Gender of different Age Groups

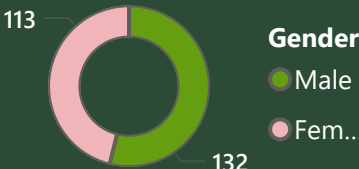
Under 25



Under 25 -34



Under 45-54



Over 55

