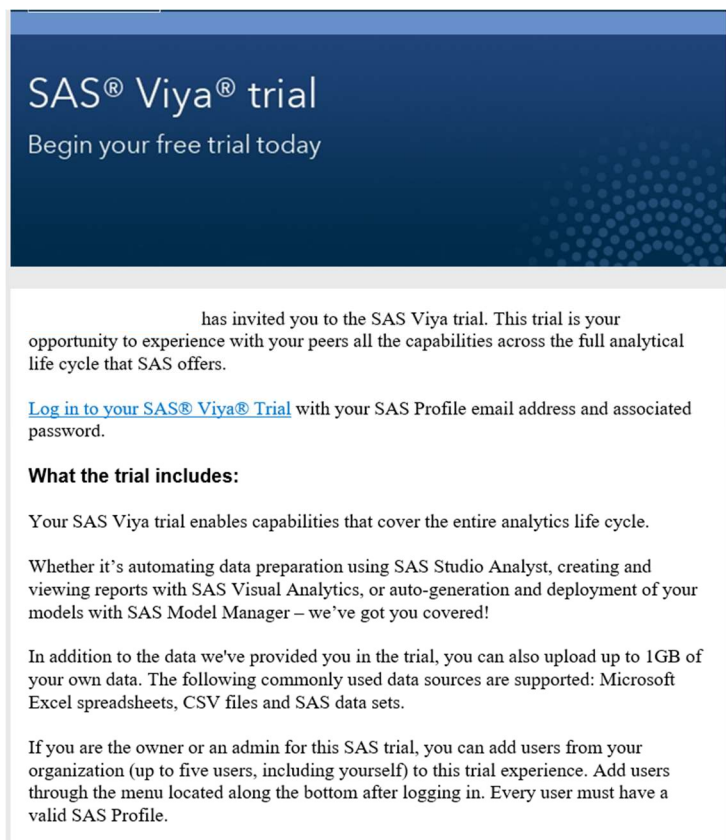


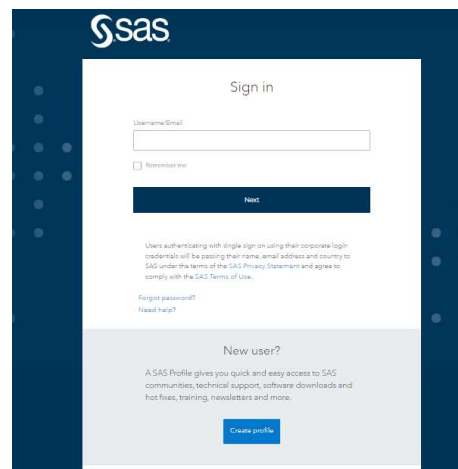
## Getting Started with SAS Viya Guided Workshop

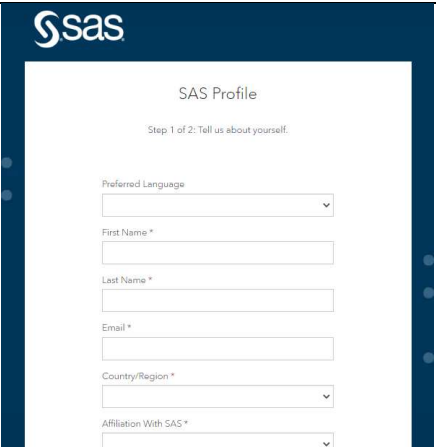

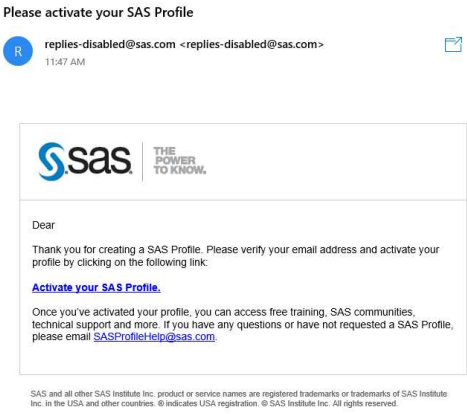
\*If you have been invited to join a SAS Viya Trial

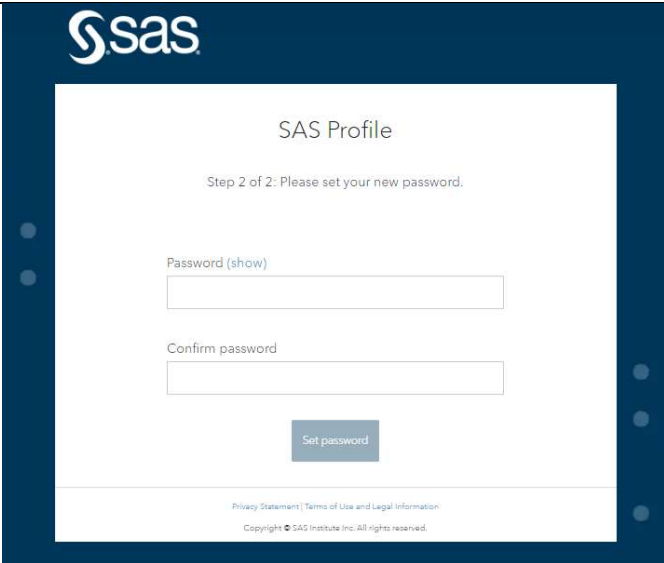
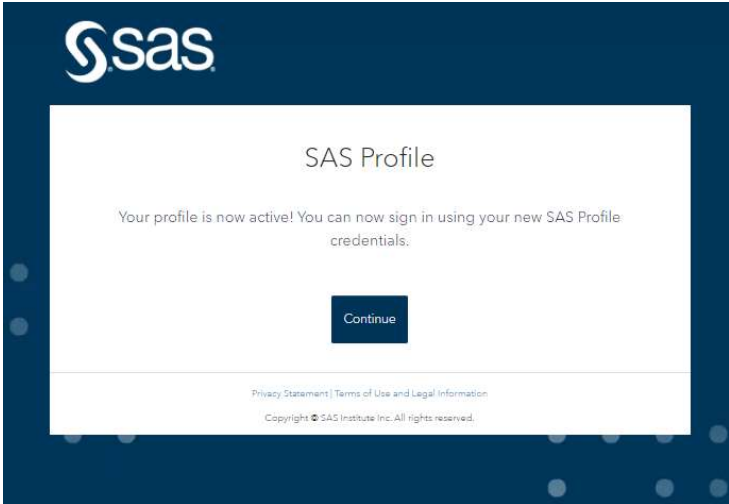
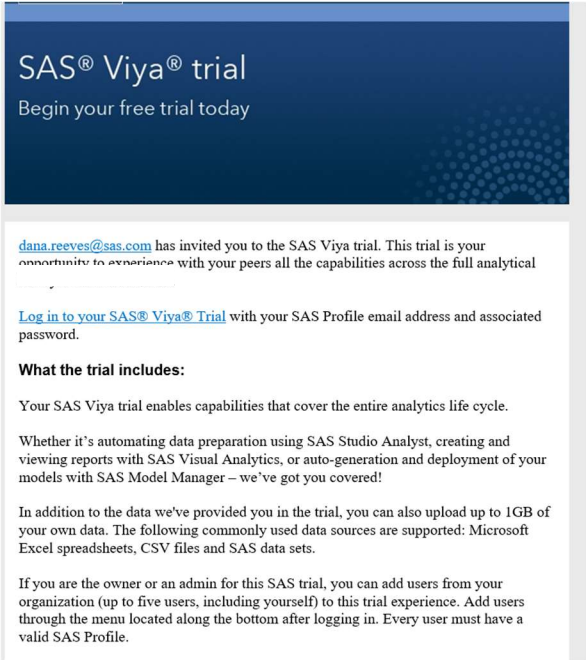
1. Open email from SAS Viya Trial, click the link **“Log in to your SAS Viya Trial”**



2. If you have a SAS Profile, **log in with your Username/Email** (SAS Employees, use first part of your SAS email address (ex. John.Doe for [John.Doe@SAS.com](mailto:John.Doe@SAS.com))). If you are a **new user**, select **Create Profile** and continue filling out the information to create an account. After clicking **“Create Profile,”** you will receive a verification email with instructions for setting your password and activating your profile.



|   |   |
|---|---|
|   | <div data-bbox="906 94 1338 537"></div> <div data-bbox="821 573 1419 1100"></div> |
| <p>3. Head back to your email inbox – you will now find an email from SAS to activate your SAS Profile. Click <b>“Activate your SAS Profile”</b> and then <b>Set your password for your SAS Account</b>. Once complete, you should see a message that your profile is now active!</p> | <div data-bbox="881 1171 1344 1581"></div>  |

|   |   |
|---|---|
|   | <div data-bbox="790 94 1450 653"><p>The screenshot shows the SAS Profile page with the SAS logo at the top. The title is "SAS Profile". Below it, it says "Step 2 of 2: Please set your new password." There are two input fields: "Password (show)" and "Confirm password". A "Set password" button is at the bottom. At the very bottom, there are links for "Privacy Statement" and "Terms of Use and Legal Information", and a copyright notice: "Copyright © SAS Institute Inc. All rights reserved."</p></div> <div data-bbox="758 688 1482 1188"><p>The screenshot shows the SAS Profile page with the SAS logo at the top. The title is "SAS Profile". Below it, it says "Your profile is now active! You can now sign in using your new SAS Profile credentials." There is a "Continue" button. At the bottom, there are links for "Privacy Statement" and "Terms of Use and Legal Information", and a copyright notice: "Copyright © SAS Institute Inc. All rights reserved."</p></div>   |
| <div data-bbox="251 1266 662 1402"><p>4. Return to the first email – SAS Viya Trial and click <b>“Log in to your SAS Viya Trial”</b>, and then sign in using you new account!</p></div> | <div data-bbox="826 1262 1408 1917"><p>The screenshot shows an email titled "SAS® Viya® trial" with the subtitle "Begin your free trial today". The email body says: "dana.reeves@sas.com has invited you to the SAS Viya trial. This trial is your opportunity to experience with your peers all the capabilities across the full analytical...". It then says: "Log in to your SAS® Viya® Trial with your SAS Profile email address and associated password." Below this, it says "What the trial includes:" and then "Your SAS Viya trial enables capabilities that cover the entire analytics life cycle." It then says: "Whether it's automating data preparation using SAS Studio Analyst, creating and viewing reports with SAS Visual Analytics, or auto-generation and deployment of your models with SAS Model Manager – we've got you covered!" It then says: "In addition to the data we've provided you in the trial, you can also upload up to 1GB of your own data. The following commonly used data sources are supported: Microsoft Excel spreadsheets, CSV files and SAS data sets." Finally, it says: "If you are the owner or an admin for this SAS trial, you can add users from your organization (up to five users, including yourself) to this trial experience. Add users through the menu located along the bottom after logging in. Every user must have a valid SAS Profile."</p></div> |