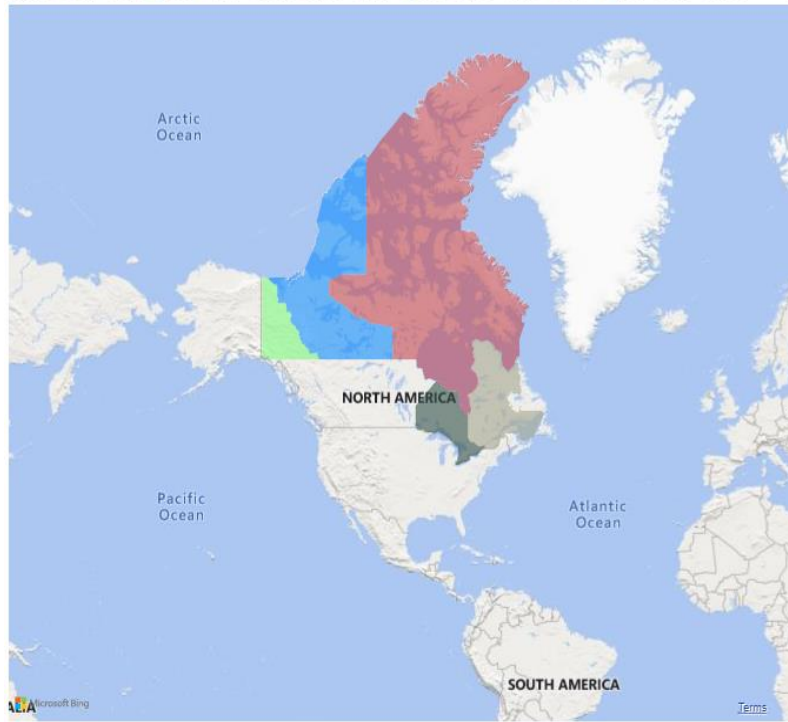


DASHBOARD

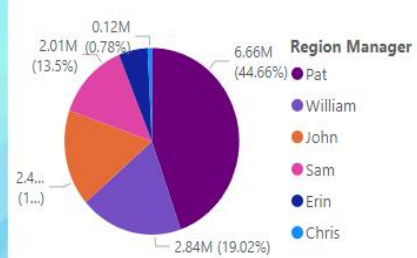
Superstore

First Region Manager, First Region Manager and Average of Sales by Region and Sales

Sales 2.24 3.2 3.23 3.41 3.42 3.63 3.77 3.85 3.96 4.94 4.97 4.99 5.06 5.31



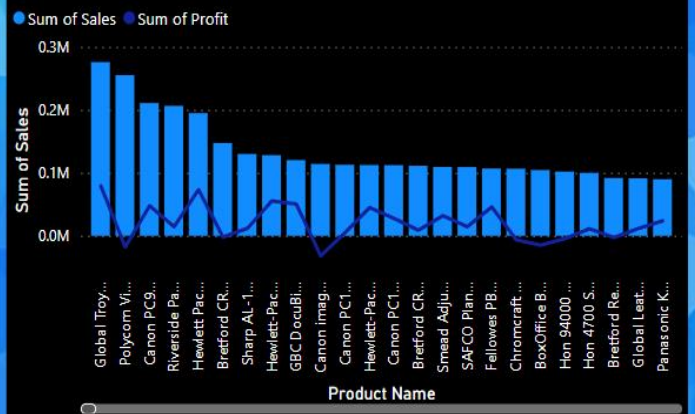
Sum of Sales by Region Manager



215K

Sum of Order Quantity

Sum of Sales and Sum of Profit by Product Name



DASHBOARD

Superstore

1.78K

Avgsale

23.86M

targetsales

89.06K

highestsale

2.24

Lowestsale

FUNNEL GRAPH

AREA GRAPH

targetsales by Region

