

Credit Card Transaction Report

Total
Revenue

57M

Total Interest

8M

Trans_Amount

46M

Trans_Count

667K

card_category	Sum of Revenue	Sum of total_trans_amt	Sum of interest_earned
Blue	47188612	37840749	66,14,172.62
Silver	5659109	4647596	8,21,922.98
Gold	2533682	2091362	3,84,755.16
Platinum	1135608	953314	1,61,629.05
Total	56517011	45533021	79,82,479.81

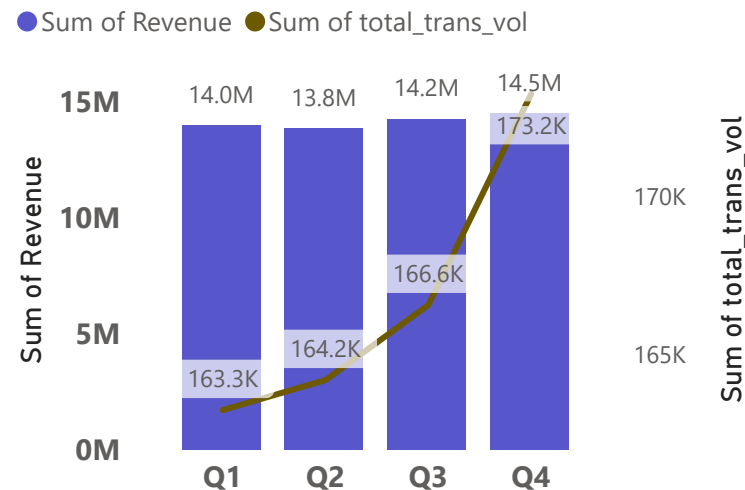
Q4

Q3

Q2

Q1

QTR Revenue and total trans count



week_start_date

All

F

M

Gold

Silver

Blue

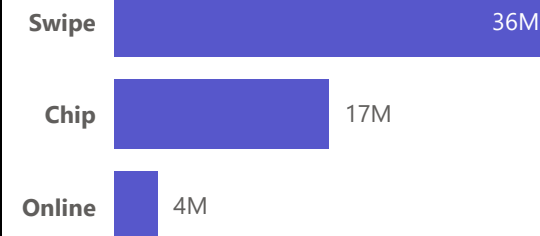
Platinum

Low

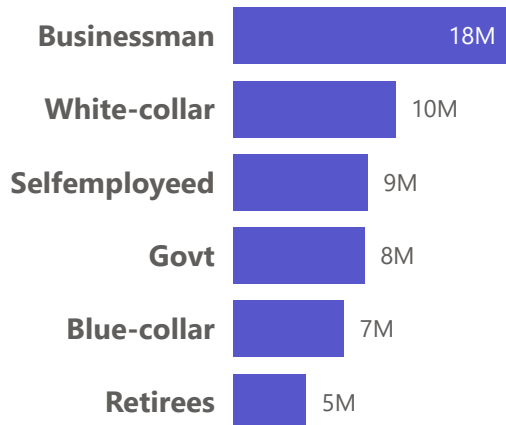
Med

High

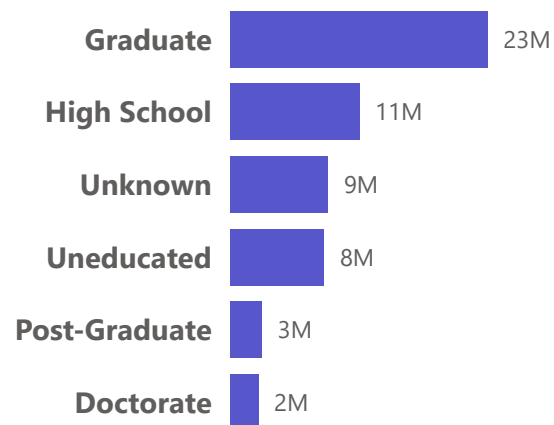
Revenue by Use Chip



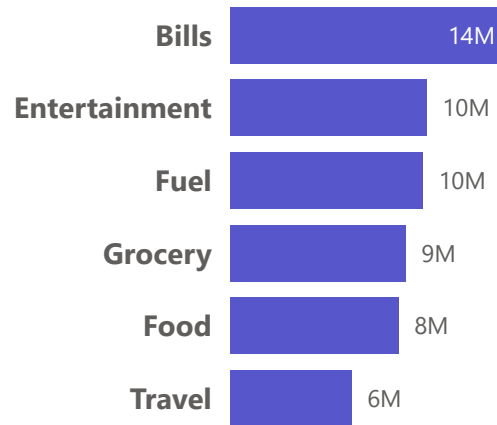
Revenue by Customer Job



Revenue by Education



Revenue by Expenditure type



Revenue by Acq Cost

