

# The Credit Card Customer Report

All

Total Revenue

57M

Total Intrest

8.0M

Total Income

588M

Avg Customer  
satisfaction

3.19

Q4

Q3

Q2

Q1

Revenue by income range

High

30M

Medium

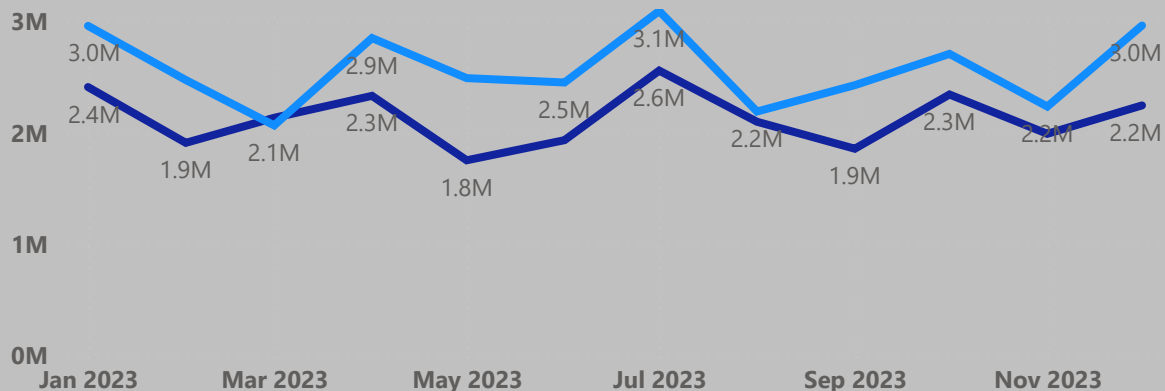
18M

Low

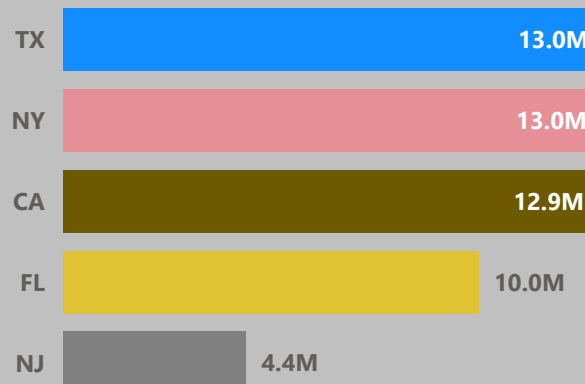
8M

Revenue by Year, Month, Day and Gender

Gender ● F ● M



Revenue by Top 5 States



Revenue by Gender

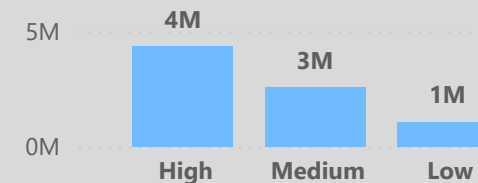
M

31M

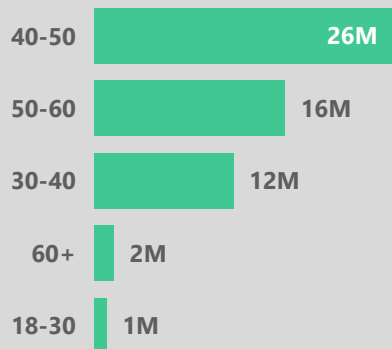
F

26M

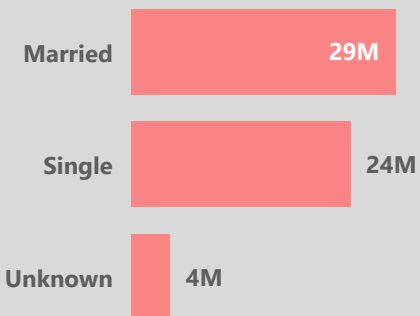
Intrest By Income range



Revenue by Age group



Revenue by Marital status



Quarter	Sum of Revenue	Sum of Total_Trans_Amt	Sum of Interest_Earned	Total Clients
Qtr 1	1,39,64,363	11250588	19,64,024.77	2534
Qtr 2	1,38,20,567	11135301	19,46,680.72	2535
Qtr 3	1,42,35,480	11449700	20,44,419.69	2535
Qtr 4	1,44,96,602	11697432	20,27,354.63	2689
Total	5,65,17,011	45533021	79,82,479.81	10293

# The Credit Card Transaction Report

All

Total Revenue

57M

TotalTransaction  
amount

46M

Total Intrest

8.0M

Total count of  
transactions

10.3K

Q4

Q3

Q2

Q1

Revenue by income range

High

30M

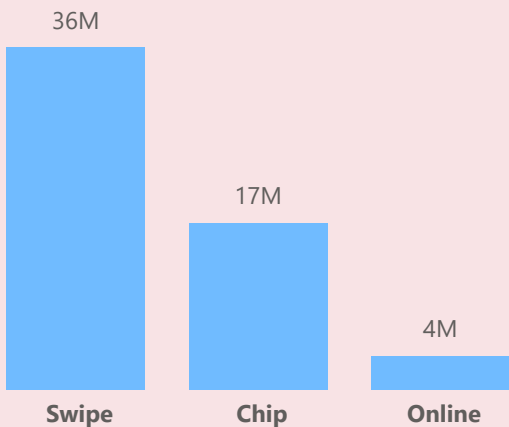
Medium

18M

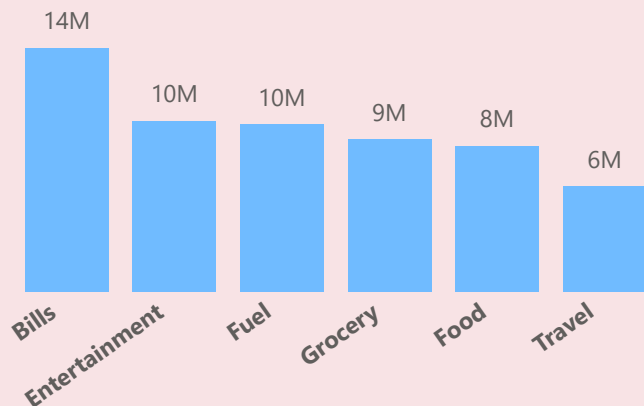
Low

8M

Total transactionVol by Use Chip

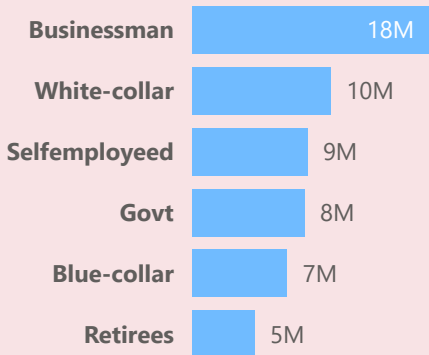


Total transactionVol by exp

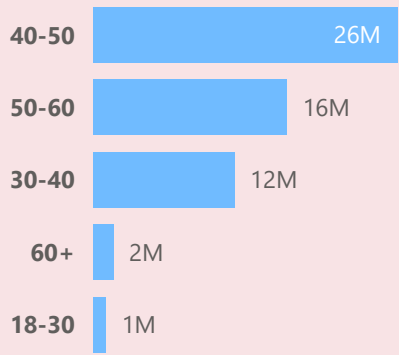


Card_Category	Sum of Revenue	Sum of Total_Trans_Amt	Sum of Interest_Earned
Blue	4,71,88,612	37840749	66,14,172.62
Silver	56,59,109	4647596	8,21,922.98
Gold	25,33,682	2091362	3,84,755.16
Platinum	11,35,608	953314	1,61,629.05
Total	5,65,17,011	45533021	79,82,479.81

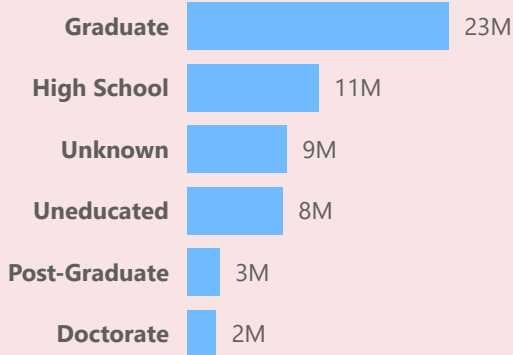
Revenue by Customer\_Job



Revenue by Age group



Revenue by Education\_Level



Sum of Revenue and Sum of Total\_Trans\_Amt by Qtr

