

ProductCateg...

Drink

Food

Channel

Distrib...

Online

Retail

Quarter

Qtr 1

Qtr 2

Qtr 3

Qtr 4

Total Revenue

17.91M

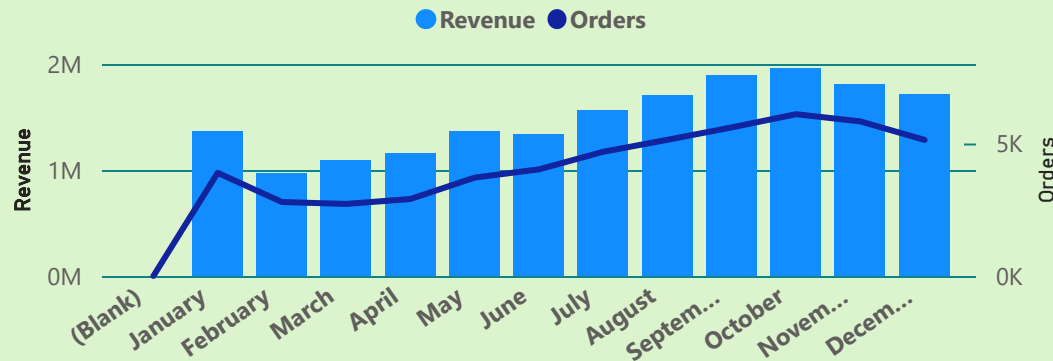
ATP

341

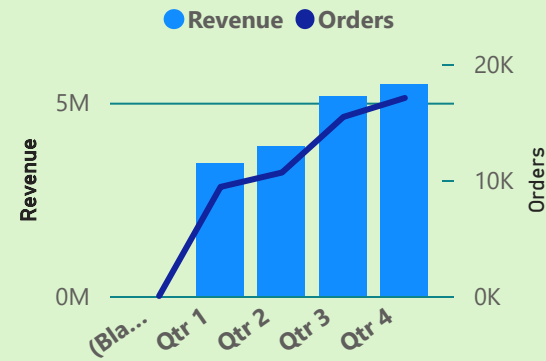
ATP

52.6K

Revenue and Orders by Month

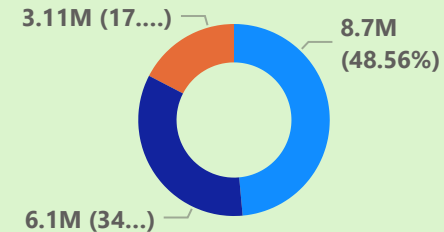


Revenue and Orders by Quarter



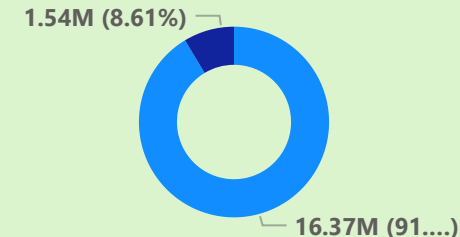
Revenue by Channel

Cha... ● Retail ● Distributor



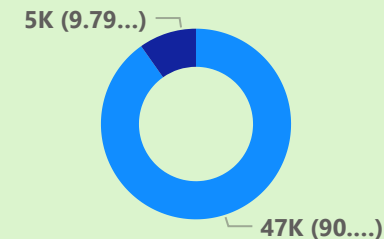
Revenue by ProductCategory

Pro... ● Food ● Drink



Orders by ProductCategory

Pro... ● Food ● Drink ● (Blank)




Salesperson	Orders	Revenue	ATP
Carla Ferreira	9570	4,707,402.55	491.8
Estevan Souza	1455	349,897.22	240.4
Felipe Goncalves	6285	1,676,337.10	266.7
Gustavo Barros	2497	664,172.30	265.9
Gustavo Gomes	6790	2,447,136.24	360.4
Isabella Sousa	1772	870,301.84	491.1
Julia Silva	2973	652,072.53	219.3
Julieta Gomes	99	26,053.51	263.1
Julio Lima	10022	3,301,482.32	329.4
Kaua Araujo	2429	821,424.61	338.1
Leonardo Cardoso	5901	1,607,711.70	272.4
Mateus Costa	2767	785,240.57	283.7
Total	52560	17,909,232.49	340.7

Revenue by Salesperson



Orders by Salesperson



Revenue by ProductGroup

