

Tutorial de Inscrição para novos Membros IEEE

Para quem não possui Cartão de Crédito Internacional

Guia Passo a Passo

Este guia tem como objetivo ajudar aos interessados que não possuem Cartão de Crédito Internacional a criar sua conta de usuário no IEEE , conhecida como Web Account .

Para isto é importante realizar os seguintes passos que mostraremos ao longo desta apresentação.

O Pagamento da Membresia no valor de U\$ 27,00 deverá ser feito na Conta Corrente da Seção IEEE Brasília.

Os dados da conta são:

Banco do Brasil (001)

Agência 3603-X

CC 18974-X

Valor: R\$ 65.


Depois que você efetuar o depósito ou transferência, por gentileza, envio o comprovante para yuri.g.rocha@ieee.org

Validade da Membresia: 31 de Dez de 2014.

Benefícios de ser Membro IEEE: www.ieee.org/go/unb

Nº 1

Entrar no site:
www.ieee.org





№ 2



Clique no menu de opções Join



Join IEEE

Membership Menu

IEEE Membership

Join

- > Renew
- > Automatic Renewal
- > Benefits
- > Qualifications
- > Dues
- > Referral and Payment Options
- > Member Grade Elevation

Societies and Special Interest Groups

myIEEE

Member-Get-a-Member

Student Resources

Benefits

As a member, you'll be presented with new resources and valuable opportunities.

- > [Learn more about member benefits](#)
- > [Connect with myIEEE](#)
- > [View IEEE Member Discounts](#)



1 2 3 4 II

Membership

Professional

For individuals who are contributing or working in a technology or engineering field.

([dues](#) | [benefits](#) | [qualifications](#))

[Join as a professional](#)

Alternate payment options: Prefer not to join online or do not have a credit card?

> [See other options](#)

Students

For individuals studying at least part time in a technology or engineering field at an accredited institution.

([dues](#) | [benefits](#) | [qualifications](#))

[Join as a student](#)

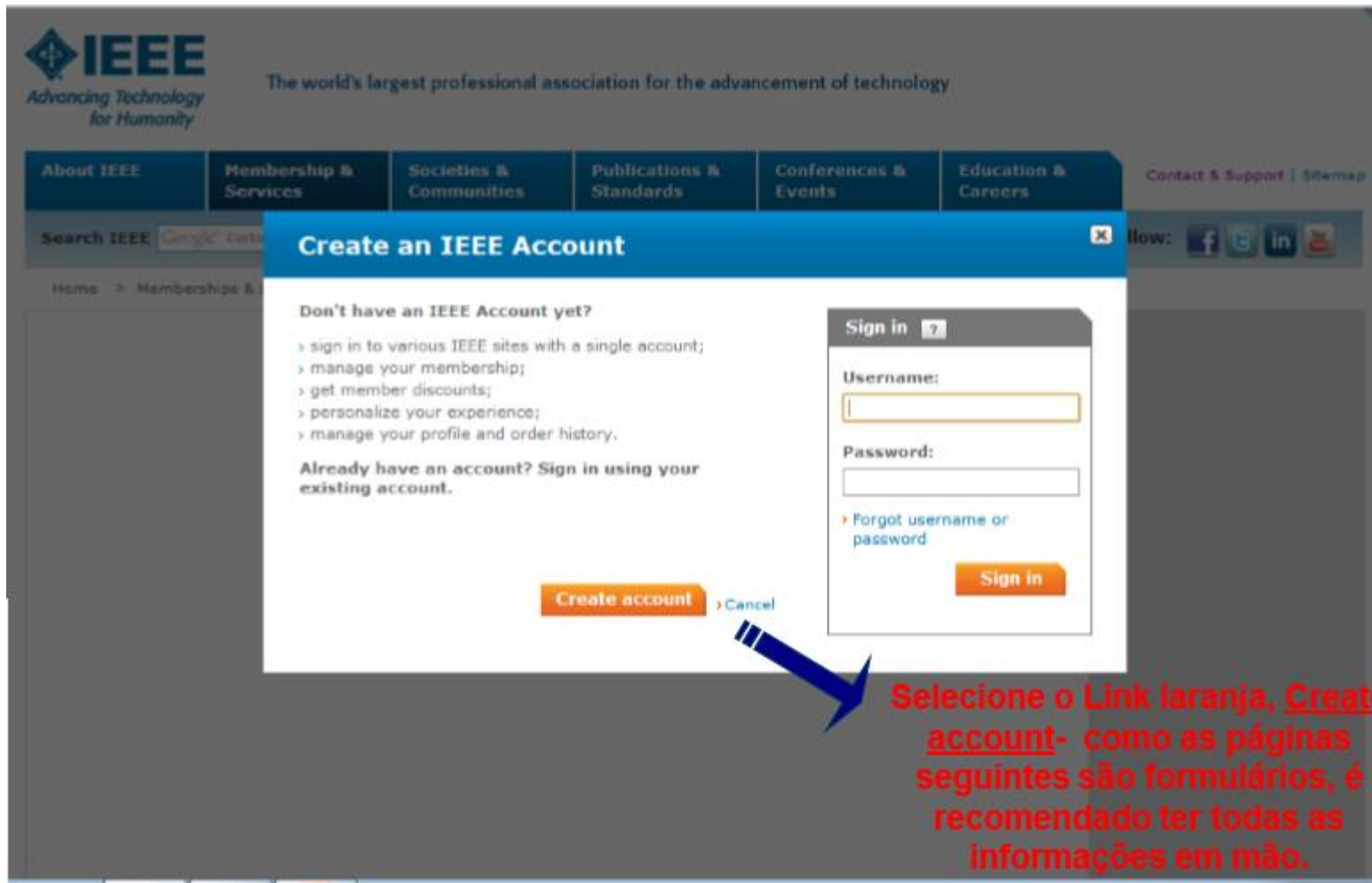
Alternate payment options: Prefer not to join online or do not have a credit card?

> [See other options](#)



Marque a opção
Estudante

Nº 4



IEEE
Advancing Technology
for Humanity

The world's largest professional association for the advancement of technology

About IEEE | Membership & Services | Societies & Communities | Publications & Standards | Conferences & Events | Education & Careers | Contact & Support | Sitemap

Search IEEE

Create an IEEE Account

Don't have an IEEE Account yet?

- > sign in to various IEEE sites with a single account;
- > manage your membership;
- > get member discounts;
- > personalize your experience;
- > manage your profile and order history.

Already have an account? Sign in using your existing account.

[Create account](#) [Cancel](#)

Sign in ?

Username:

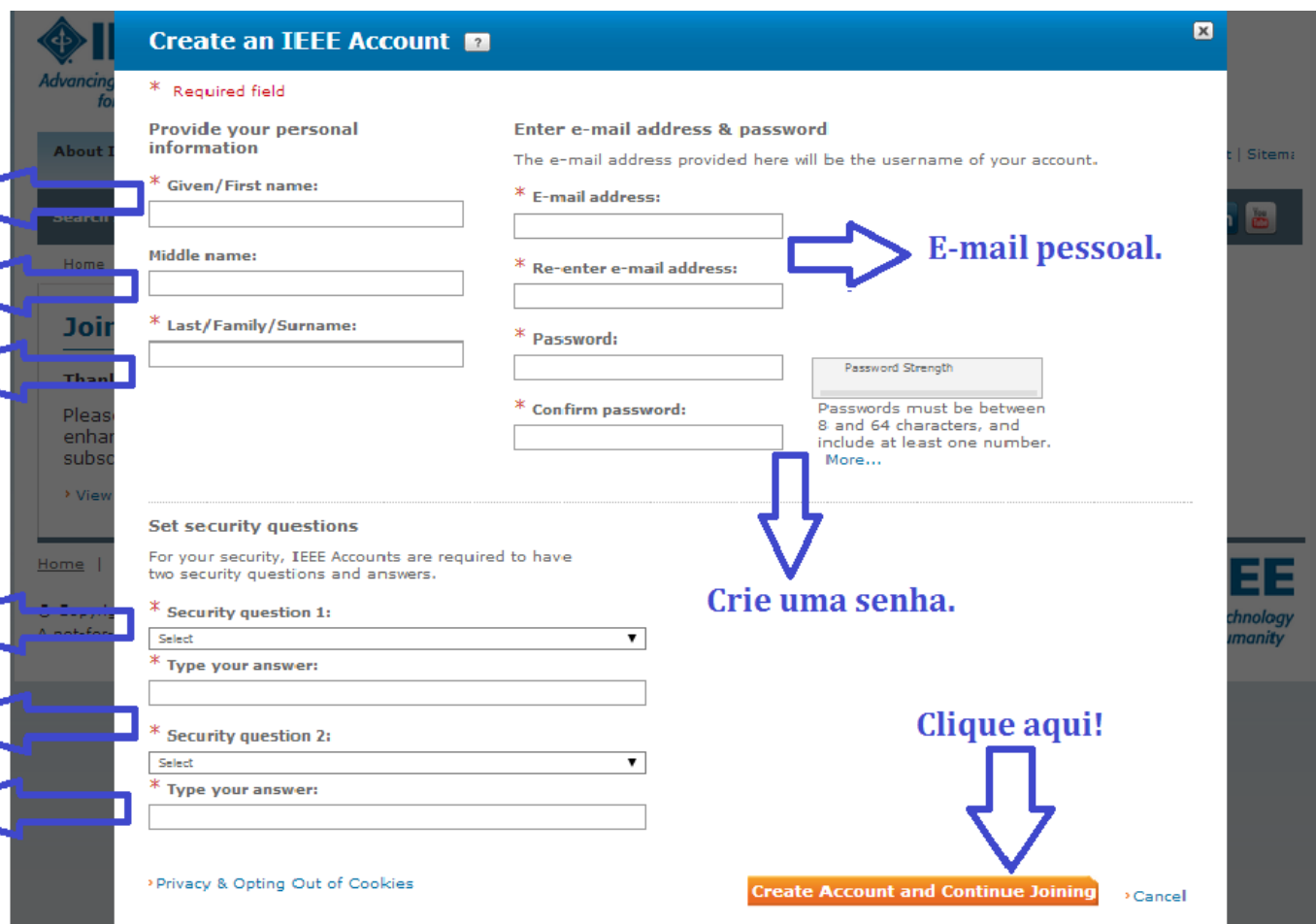
Password:

[Forgot username or password](#)

[Sign in](#)

Selecione o Link laranja, Create account- como as páginas seguintes são formulários, é recomendado ter todas as informações em mão.

Nº5



Create an IEEE Account ⓘ

*** Required field**

Provide your personal information

* Given/First name:

* Middle name:

* Last/Family/Surname:

Enter e-mail address & password

The e-mail address provided here will be the username of your account.

* E-mail address:

* Re-enter e-mail address:

* Password:

* Confirm password:

Password Strength

Passwords must be between 8 and 64 characters, and include at least one number.
[More...](#)

Set security questions

For your security, IEEE Accounts are required to have two security questions and answers.

* Security question 1:

* Type your answer:

* Security question 2:

* Type your answer:

[Privacy & Opting Out of Cookies](#)

[Create Account and Continue Joining](#) [Cancel](#)

Primeiro Nome.

Nome do meio.

Sobrenome.

Perguntas e
respostas de segurança.
Posteriormente
poderá ser alterada.

E-mail pessoal.

Crie uma senha.

Clique aqui!

Join



Thank you for your interest in membership.

You have selected the following item(s):

- IEEE Membership (student)

Please provide your contact, professional, and education information in the application below. To enhance your membership, consider adding additional societies, special interest groups, and subscriptions.

[View benefits](#) [View qualifications](#)

* required fields

Contact information

Your primary address will only be used for membership mailings, subscriptions, and IEEE regional assignment. You can provide additional addresses and telephone numbers to your profile once your membership is established.

* Address Type: ☐ Home ☐ Work ☐ University/College ☐ Other
Remaining Characters: 25

* Name: Sandro da silva

* Country: USA

Organization/dept name:

* Address:

* City:

* State: Select State

* Zip:

Telephone number: Home

(Include '+' and country code. Example: +1 XXX XXX XXXX)

Endereço para onde serão enviadas as correspondências e revistas. No caso: Home.

Endereço Completo. ATENÇÃO: Dados incorretos impossibilitará o recebimento das revistas e correspondências.

Clique aqui!

Save

Nome Completo.

Nome do Endereço. Exemplo: Home

Cidade.

Estado.

Telefone: + 55 DDD XXXX - XXXX

CEP.

Professional and education information is used to personalize your membership experience.

Are you currently a professional or a student?

☐ I am a professional

Join IEEE as a professional member

[View dues](#) [View benefits](#) [View qualifications](#)

☒ I am a student studying at least part time

Join IEEE as a student member

[View dues](#) [View benefits](#) [View qualifications](#)

Declare que você é estudante na maior parte do seu tempo.

Add new education information

Complete this section to be eligible for Student membership.

* University/college: ?

ATENÇÃO!! DIGITE o nome da sua Universidade. Se já tiver cadastrada, é só marcar.

Filter by location:

Search for a school by continuing to enter the name and selecting a location filter.

[Instituto De Educacao Sup De Brasilia](#)

[Universidade de Brasilia](#)

[Add a school name here](#)

Declare que a UnB é credenciada como IES.

accredited: ?

What technology area are you most interested in?

* Current technology focus:

Declare sua área de interesse.

An undergraduate or first university degree is a minimum requirement for some grades of membership. You can add certifications or advanced degrees to "My Profile" at any time.

Clique aqui!

[Cancel](#)

Professional and education information is used to personalize your membership experience.

Are you currently a professional or a student?

☐ I am a professional

Join IEEE as a professional member

[View dues](#) [View benefits](#) [View qualifications](#)

☒ I am a student studying at least part time

Join IEEE as a student member

[View dues](#) [View benefits](#) [View qualifications](#)

Add new education information

Complete this section to be eligible for Student membership.

Isso significa
que você ainda
está estudando.

* University/college: ?

* Student status: ☒ Undergraduate ☐ Graduate

* Degree being pursued:

* Academic program:

* Expected graduation date:

* What is your current field of study?

* Is your university/college
accredited?:

Titulação de formação.
Geralmente é Engenheiro.

Nome do seu curso.

Área de estudo.

Declare que a UnB é
credenciada como IES.

Previsão de formatura.

What technology area are you most interested in?

* Current technology focus:

Declare sua área de
interesse.

An undergraduate or first university degree is a minimum requirement for some grades of membership. You can add certifications or advanced degrees to "My Profile" at any time.

Click aqui!

Save

[Cancel](#)

Caso você queira adicional alguma Sociedade. Nesse caso haverá um custo adicional. Consulte.

Essa é gratuita e aberta à mulheres e também homens.



Do you want to add any memberships or subscriptions?

Join IEEE societies, special interest groups, and subscribe to IEEE technical publications to increase the relevance and value of your membership.

Switch to the featured selections or click on a link below to view the associated details and subscriptions.

All societies, special interest groups, and subscriptions

Featured memberships and subscriptions

- › IEEE Membership
- › Standards Association
- › Women in Engineering

Societies

- › Aerospace and Electronic Systems
- › Antennas and Propagation
- › Broadcast Technology
- › Circuits and Systems
- › Communications
- › Components, Packaging, and Manufacturing Technology
- › Computational Intelligence
- › Computer
- › Consumer Electronics
- › Control Systems
- › Dielectrics and Electrical Insulation
- › Education
- › Electromagnetic Compatibility

- › Electron Devices
- › Engineering in Medicine and Biology
- › Geoscience and Remote Sensing
- › Industrial Electronics
- › Industry Applications
- › Information Theory
- › Instrumentation and Measurement
- › Intelligent Transportation Systems
- › Magnetism
- › Microwave Theory and Techniques
- › Nuclear and Plasma Sciences
- › Oceanic Engineering
- › Photonics
- › Power Electronics
- › Power and Energy
- › Product Safety Engineering
- › Professional Communication

- › Reliability
- › Robotics and Automation
- › Signal Processing
- › Society on Social Implications of Technology
- › Solid-State Circuits
- › Systems, Man, and Cybernetics
- › Ultrasonics, Ferroelectrics, and Frequency Control
- › Vehicular Technology

Councils

- › Biometrics
- › Electronic Design Automation
- › Nanotechnology
- › Sensors
- › Superconductivity
- › Systems
- › Technology Management

Subscription Options ?

IEEE Institute Newspaper	Print, Electronic
Potentials Magazine, IEEE	Electronic
Products and Services Email Notices	Electronic
Regional/Local Email Notices	Electronic
Spectrum Magazine, IEEE	Print, Electronic
Electronic Magazine	Electronic

Edit

◆ Additional Information

* Why are you joining?

Your interest in membership is vital to the organization. Please tell us what you hope to achieve with your membership. Check all that apply.

- ☐ Remain technically current / obtain IEEE subscriptions
- ☐ Enhance my career opportunities
- ☐ Expand my professional network
- ☐ Connect me with local IEEE activities
- ☐ Learn more about IEEE humanitarian programs
- ☐ Discounts on products and services
- ☐ Other:

É interessante marcar todas as opções. Assim você aumenta a sua rede de contatos.

Tell us how you heard about IEEE

Select how you heard

Diga como você conheceu o IEEE.

Were you referred by another IEEE member?

[Return to \[Membership Application\]](#) [E-mail this](#) [Printable version](#)

My Cart

Memberships & Subscriptions items

[Membership Application](#)

Description	Quantity	Shipping	Dues
IEEE Membership (student) Customize subscription options	1 Remove		US\$13.50

Any print subscriptions will be mailed to your primary address on file.

[Donate to IEEE](#)

Promotion code entry:

[Apply](#)

Shipping & handling : US\$0.00

Tax : US\$0.00

***Total:** US\$13.50

Shipping

Sandro da silva
SQN 103, Bloco I, apto 206
Brasilia, Distrito Federal 7000000 Brazil

[Edit](#)

Confira o seu endereço.

Não faça mais nada!!

Payment

Credit Card Information

* Required fields

* Credit Card:

Select Card Type

Credit card billing address

Use address on file:

OR

* Check your

Nº11

*PRONTO! Sua inscrição no IEEE está quase concluída, e a sua parte já está completa. **Pode efetuar o Logout na sua conta.***

*O Pagamento da Membresia no valor de **U\$ 27,00** deverá ser feito na Conta Corrente da Seção IEEE Brasília.*

Os dados da conta são:

Banco do Brasil (001) Agência 3603-X

CC 18974-X

Valor: R\$ 65.

Depois que você efetuar o depósito ou transferência, por gentileza, envio o comprovante para yuri.g.rocha@ieee.org

Depois que você nos enviar o comprovante, acessaremos os seu login e confirmaremos o seu pagamento. Mais informações serão dadas posteriormente de como alterar a sua senha e desfrutar dos benefícios do IEEE.

Para que isso ocorra é necessário que você nos informe nesse e - mail o e - mail usado para o cadastro no IEEE e o seu número de membresia.

O Ramo Estudantil IEEE UnB agradece pela confiança

Duvidas: yuri.g.rocha@ieee.org