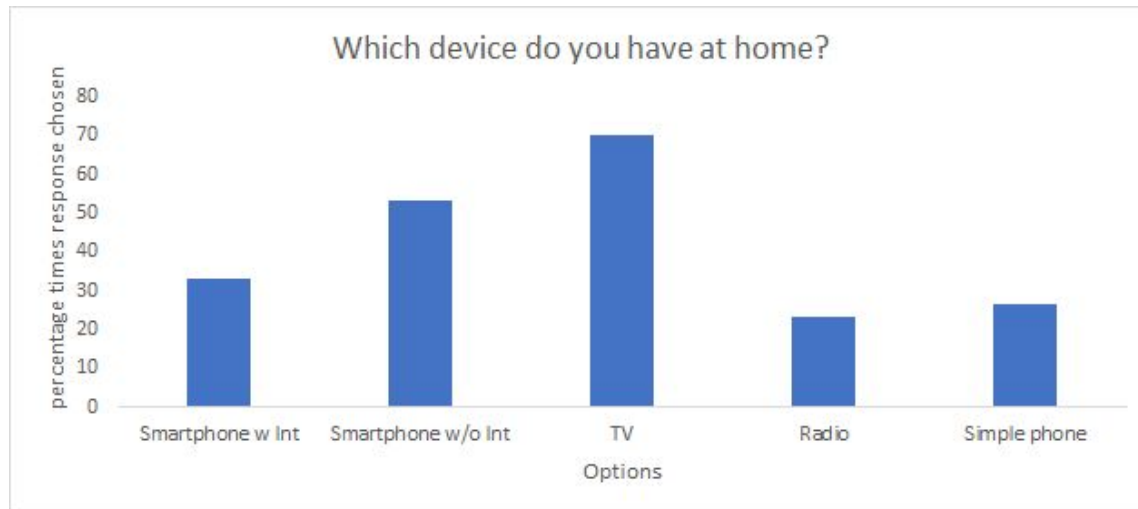


Chart requirement

Multi select question chart example

Q1. Which devices do you have? (multi-select)

	Smartphone w Int	Smartphone w/o Int	TV	Radio	Simple phone
% times chosen	33.33333	53.33333333	70	23.33333333	26.66667
no. of times chosen	10	16	21	7	8
Total submission for question	30	30	30	30	30

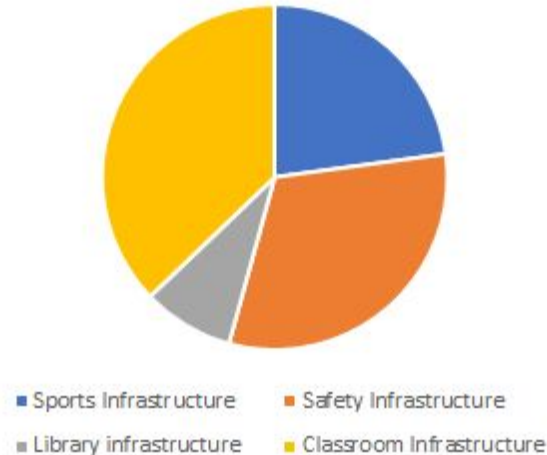


Single select question chart example

Q1. Which is the one top need for your school? (single select)

	Sports Infrastructure	Safety Infrastructure	Library infrastructure	Classroom Infrastructure
% times chosen	22.85714286	8.571428571	31.42857143	37.14285714
no. of times chosen	8	3	11	13
Total submission for question	35	35	35	35

Which is the one top need for your school?



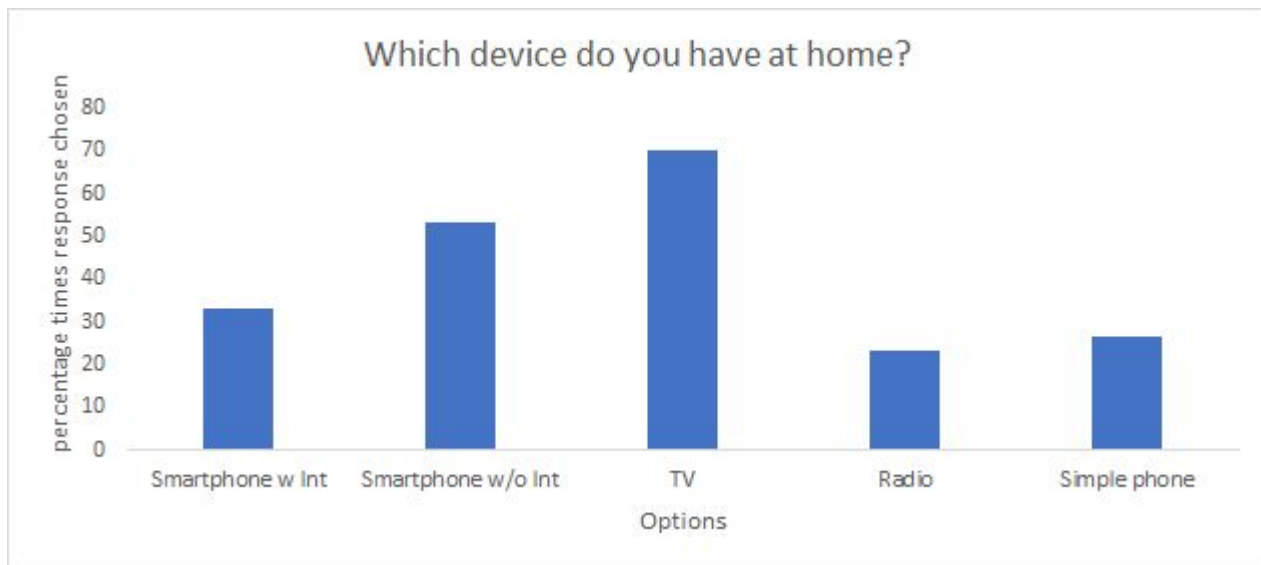
Report format and design

Question Response report

SLDP



Needs assessment



(multi-select question)

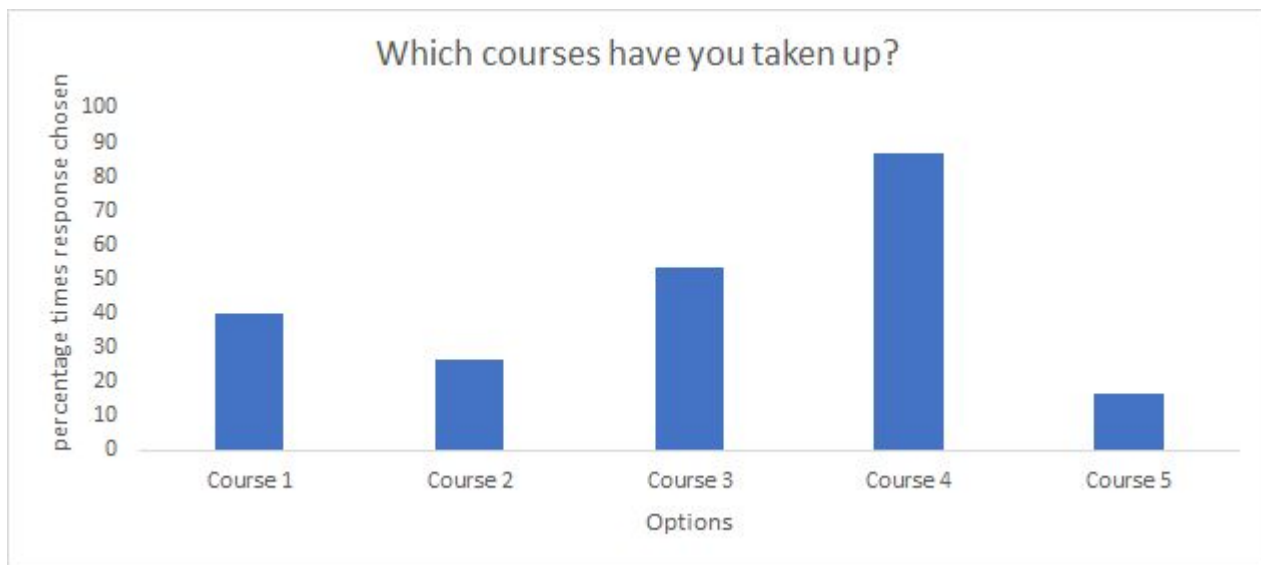
Which is the one top need for your school?

Question Response report

SLDP



Personal development



(multi-select question)

Which is the one top need for your school?

Question Response report

SLDP



Needs Assessment



Which is the one top need for your school?



■ Sports Infrastructure	■ Safety Infrastructure
■ Library infrastructure	■ Classroom Infrastructure