



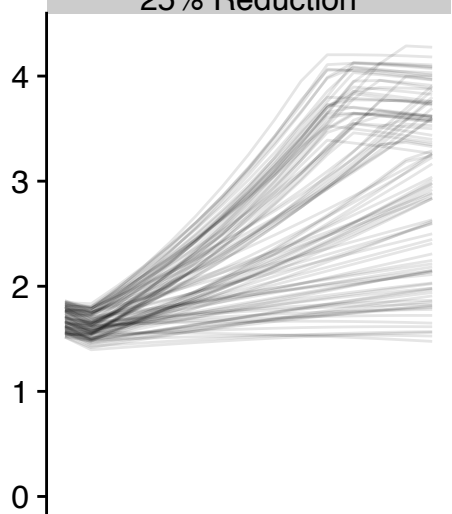
Emissions reduction scenarios: Indonesia

25% Reduction

50% Reduction

75% Reduction

85% Reduction



Waste management-1

LMI = 60%

Waste management-2

LMI = 75%



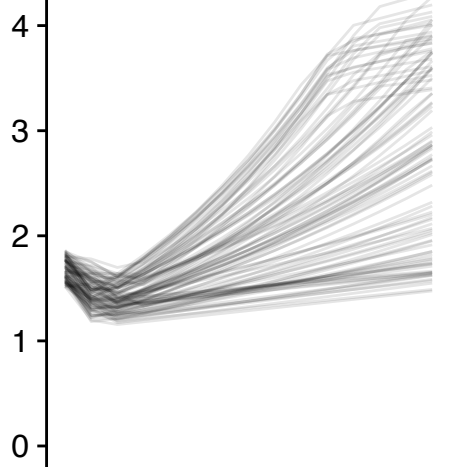
Waste management-3

LMI = 95%

Waste management-4

LMI = 99%

Plastic emissions Mt




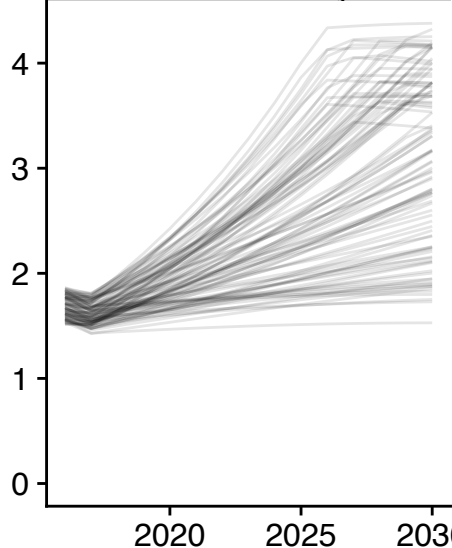


25% Recovery

50% Recovery

75% Recovery

85% Recovery



Year