

Cucumber Report

01-Nov-2024, 5:04:44 pm

Start : Nov 01, 5:04:05.777 pm

End : Nov 01, 5:04:42.925 pm

Duration : 37.148 s

Features

Scenarios

Steps

PASSED - 0
FAILED - 1
SKIPPED - 0

PASSED - 0
FAILED - 1
SKIPPED - 0

PASSED - 2
FAILED - 1
SKIPPED - 1



Feature		Scenario				Step			
Name	Duration	T	P	F	S	T	P	F	S
<u>Halcyontek Speedline.AI</u>	37.148 s	1	0	1	0	4	2	1	1

#	Feature Name	Scenario Name
1	<u>Halcyontek Speedline.AI</u>	<u>Creating basic order</u>





#	Feature Name	T	P	F	S	Duration
1	<u>Halcyontek Speedline.AI</u>	1	0	1	0	37.148 s

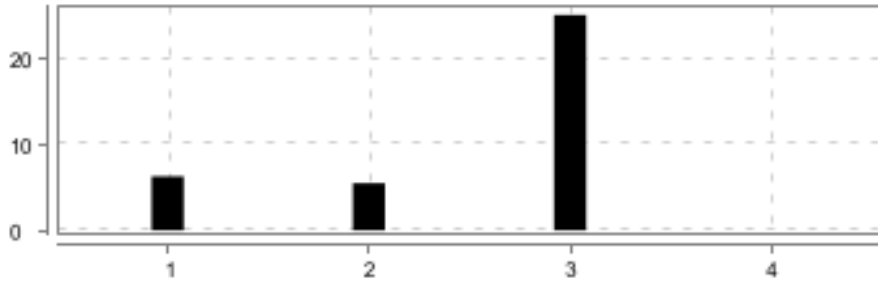



#	Feature Name	Scenario Name	T	P	F	S	Duration
1	<u>Halcyontek Speedline.AI</u>	<u>Creating basic order</u>	4	2	1	1	37.138 s

Halcyontek Speedline.AI

FAILED	DURATION - 37.148 s	Scenarios Total - 1 Pass - 0 Fail - 1 Skip - 0		Steps Total - 4 Pass - 2 Fail - 1 Skip - 1	
/ 5:04:05.777 pm // 5:04:42.925 pm /					

Creating basic order

FAILED	DURATION - 37.138 s		Steps Total - 4 Pass - 2 Fail - 1 Skip - 1	
/ 5:04:05.787 pm // 5:04:42.925 pm /				
Halcyontek Speedline.AI				

#	Step / Hook Details	Status	Duration
1	Given user able to launch browser and select Place of service step1	PASSED	6.276 s
2	And I click on "Red" color vehicle user should click the Red color vehicle 	PASSED	5.491 s
3	When user able add to card food items org.openqa.selenium.NoSuchElementException: no such element: Unable to locate element: {"method":"xpath","selector":"//*[text()='7 Express Tenders Combo']"} (Session info: MicrosoftEdge=130.0.2849.56) For documentation on this error, please visit: https://www.selenium.dev/documentation/webdriver/troubleshooting/errors#no-such-element-exception Build info: version: '4.26.0', revision: '8ccf0219d7' System info: os.name: 'Windows 10', os.arch: 'amd64', os.version: '10.0', java.version: '17.0.1' Driver info: org.openqa.selenium.edge.EdgeDriver Command: [c1b4ebd2b627cf4f6c0679b920ab9cc5, findElement {value=//*[text()='7 Express Tenders Combo']}] Session ID: c1b4ebd2b627cf4f6c0679b920ab9cc5 at java.base/jdk.internal.reflect.NativeConstructorAccessorImpl.newInstance0(Native Method)	FAILED	25.084 s

#	Step / Hook Details	Status	Duration
	<pre> at java.base/jdk.internal.reflect.NativeConstructorAccessorImpl.newInstance(NativeConstructorAccessorImpl.java:77) at java.base/jdk.internal.reflect.DelegatingConstructorAccessorImpl.newInstance(DelegatingConstructorAccessorImpl.java:45) at java.base/java.lang.reflect.Constructor.newInstanceWithCaller(Constructor.java:499) at java.base/java.lang.reflect.Constructor.newInstance(Constructor.java:480) at org.openqa.selenium.remote.ErrorCodec.decode(ErrorCodec.java:167) at org.openqa.selenium.remote.codec.w3c.W3CHttpResponseCodec.decode(W3CHttpResponseCodec.java:138) at org.openqa.selenium.remote.codec.w3c.W3CHttpResponseCodec.decode(W3CHttpResponseCodec.java:50) at org.openqa.selenium.remote.HttpCommandExecutor.execute(HttpCommandExecutor.java:190) at org.openqa.selenium.remote.service.DriverCommandExecutor.invokeExecute(DriverCommandExecutor.java:216) at org.openqa.selenium.remote.service.DriverCommandExecutor.execute(DriverCommandExecutor.java:174) at org.openqa.selenium.remote.RemoteWebDriver.execute(RemoteWebDriver.java:545) at org.openqa.selenium.remote.ElementLocation\$ElementFinder\$2.findElement(ElementLocation.java:165) at org.openqa.selenium.remote.ElementLocation.findElement(ElementLocation.java:59) at org.openqa.selenium.remote.RemoteWebDriver.findElement(RemoteWebDriver.java:368) at org.openqa.selenium.remote.RemoteWebDriver.findElement(RemoteWebDriver.java:362) at stepdefinitions.orderFlowSteps.user_able_add_to_card_food_items(orderFlowSteps.java:78) at ?.user able add to card food items(file:///C:/Users/shiva/Documents/WorkSpace/New%20Work%20Space/Halcyontek/src/test/java/features/orderflow.feature:5) * Not displayable characters are replaced by '?'. </pre>		
	<p>AFTER_STEP - stepdefinitions.Hooks.AddScreenshot(io.cucumber.java.Scenario)</p> <p>image</p> 	PASSED	0.257 s
4	Then user able to see total bill amount	SKIPPED	0.001 s