

04 ABR  
2025

Semana 14 Referente ao calendario Epidemiológico 2025

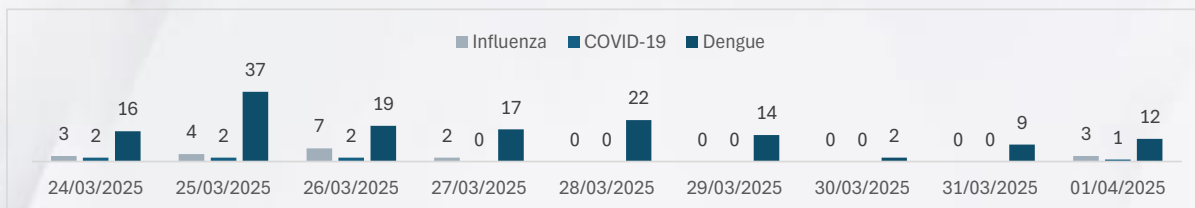
Início: 30/03/2025 Término: 05/04/2025

## Semana epidemiológica

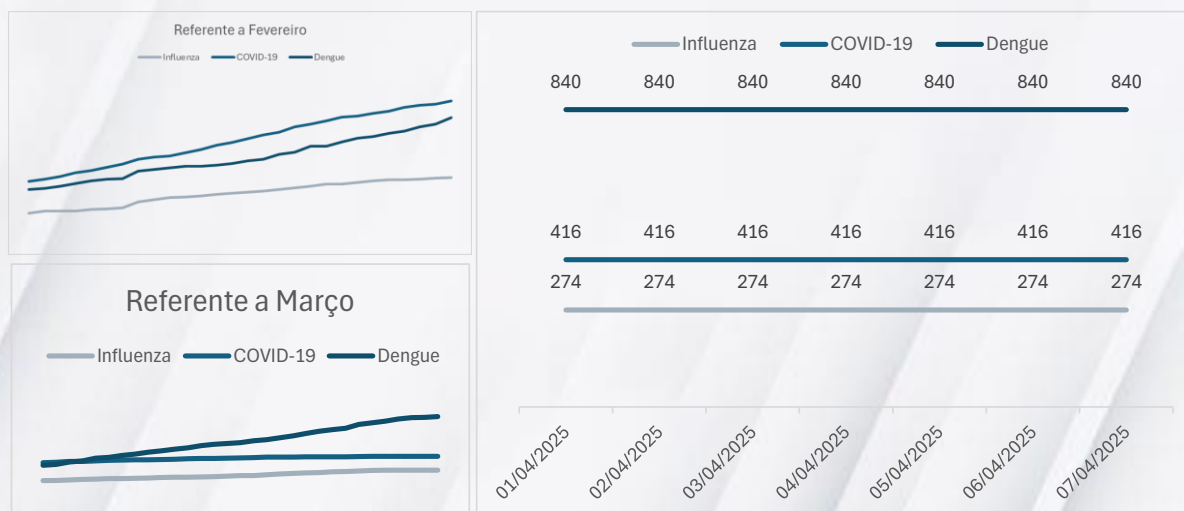
## Internados hoje

INFLUENZA						DDA					
UTI Adulto	UTI Ped	UTI Neo	UI Ped	UI Mater	UI Adulto	UTI Adulto	UTI Ped	UTI Neo	UI Ped	UI Mater	UI Adulto
0	0	0	0	0	1	1	0	0	0	0	0
COVID-19						DENGUE					
UTI Adulto	UTI Ped	UTI Neo	UI Ped	UI Mater	UI Adulto	UTI Adulto	UTI Ped	UTI Neo	UI Ped	UI Mater	UI Adulto
1	0	0	0	0	0	9	0	0	1	0	5

	INFLUENZA	COVID-19	DENGUE
CASOS LABORATORIALMENTE	3	1	12
CASOS COM ACUMULO DIÁRIO	274	416	840
CASOS NOTIFICADO POR DIA	1	1	15

Casos laboratorialmente confirmados,  
incidência diária

## Acumulado diário





**04 ABR**  
**2025**

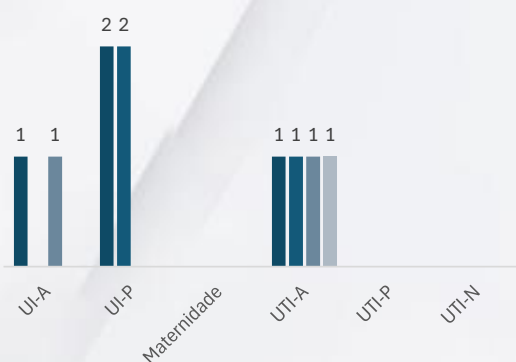
**Semana 14** Referente ao calendario Epidemiológico 2025

Início: **30/03/2025** Término: **05/04/2025**

## Semana epidemiológica

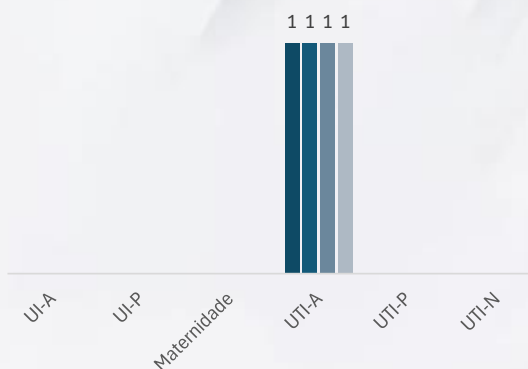
### Influenza

01/abr/25 02/abr/25 03/abr/25 04/abr/25



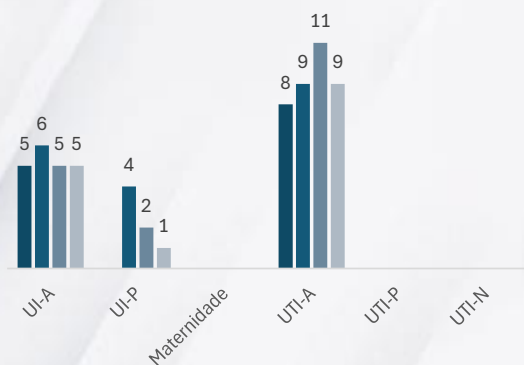
### COVID-19

01/abr/25 02/abr/25 03/abr/25 04/abr/25



### Dengue

01/abr/25 02/abr/25 03/abr/25 04/abr/25



### DDA

01/abr/25 02/abr/25 03/abr/25 04/abr/25

