



123849

Job Quantity

Month

1

12



31.324,52

Average Salary

Work Type

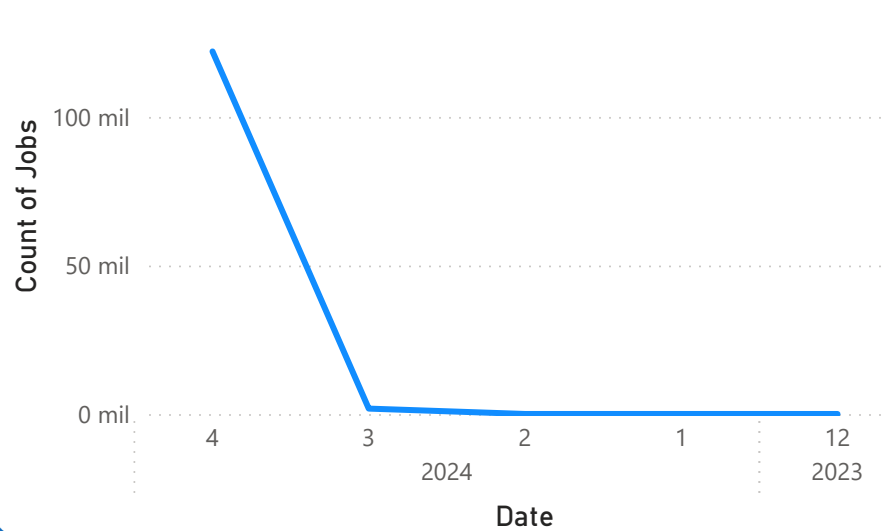
Todas

City

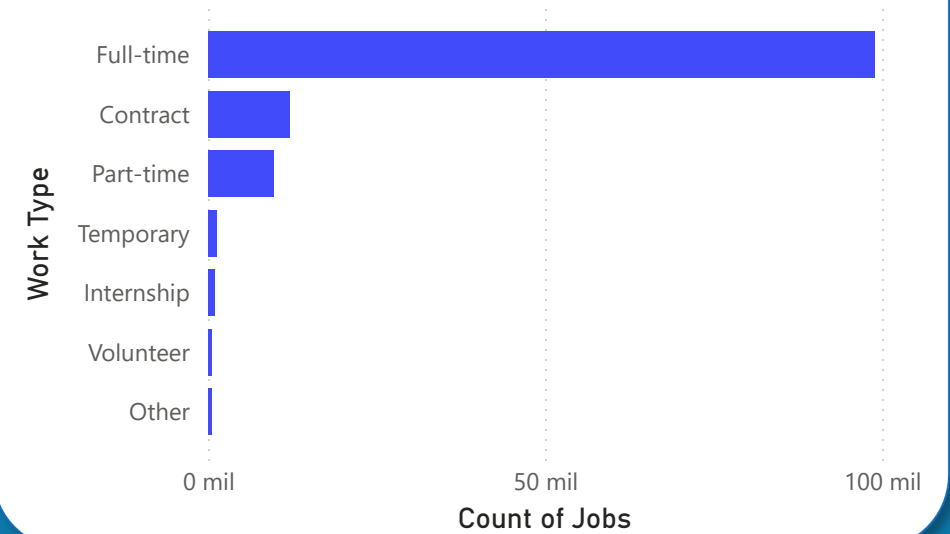
Todas

@SEBASBELMOS  
@XGabrielEdwardsX

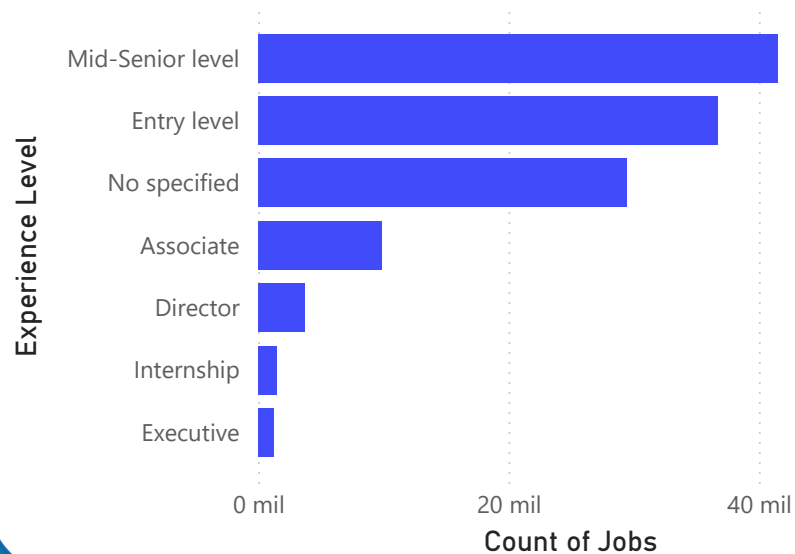
### Job Postings Over Time (Monthly Count)



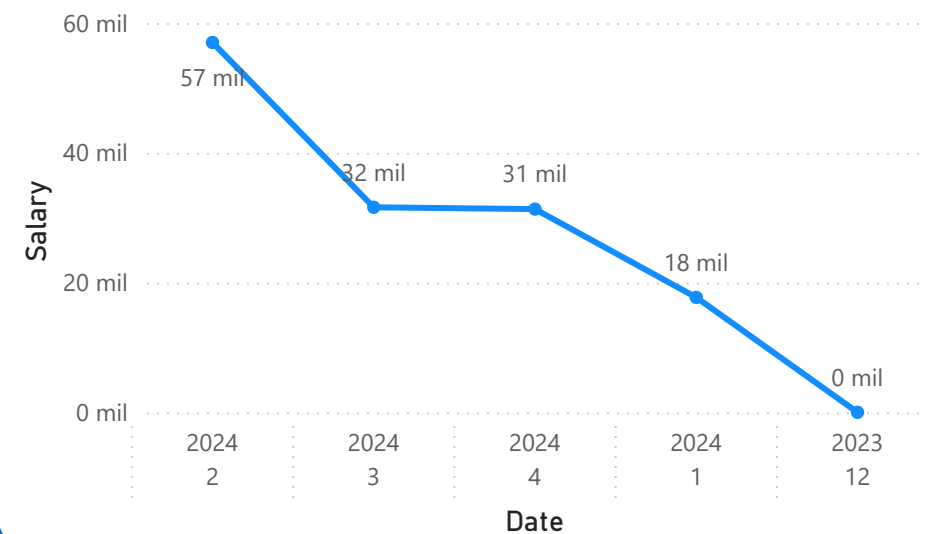
### Job Counts by Work Type



### Job Counts by Experience Level



### Salary Trends Over Time (Monthly Average)





123849

Job Quantity

Month

1

12



31.324,52

Average Salary

Work Type

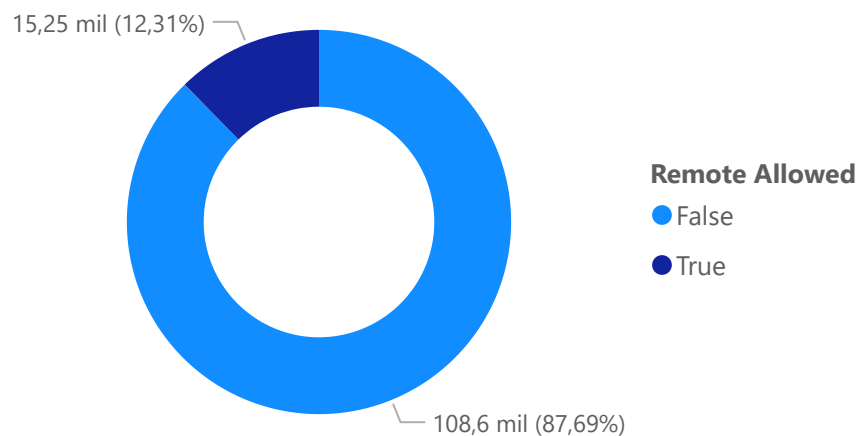
Todas

City

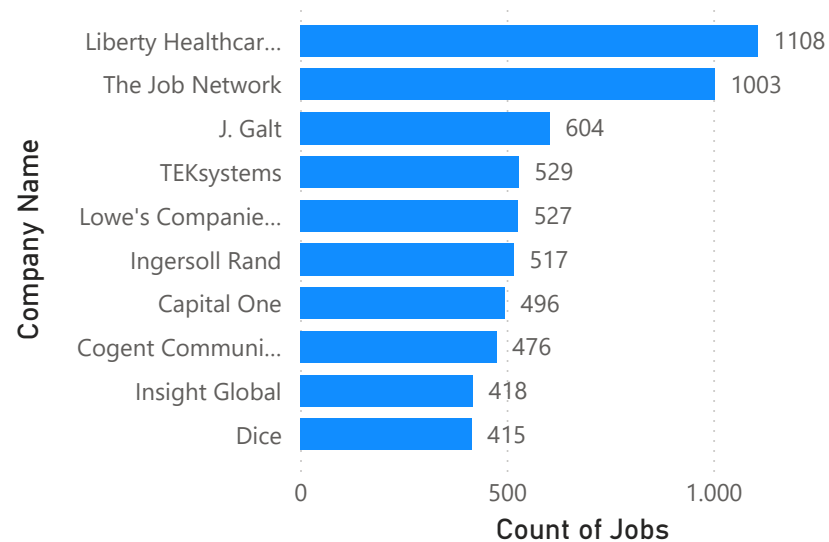
Todas

@SEBASBELMOS  
@XGabrielEdwardsX

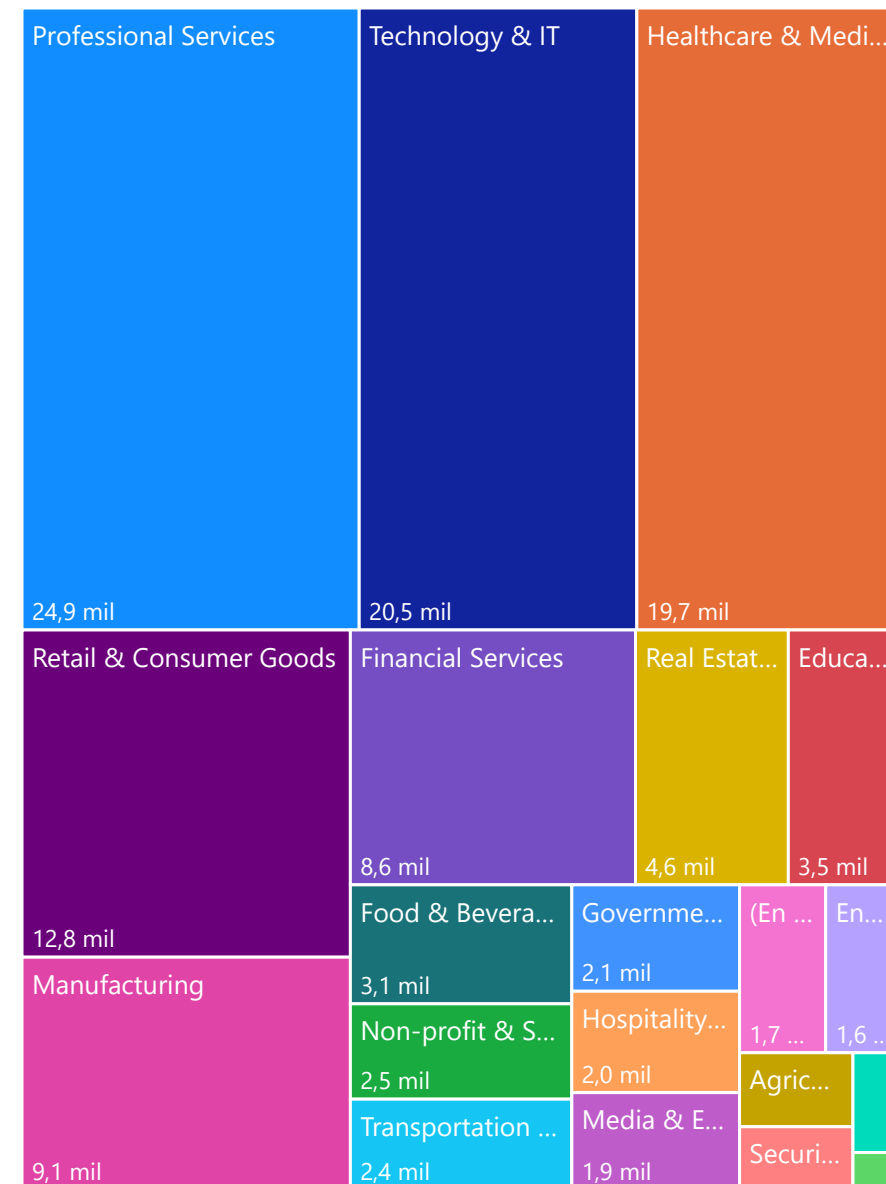
## Remote vs. On-Site Job Postings



## Job Postings by Company



## Job Postings by Industry





123849

Job Quantity

Month

31.324,52

Average Salary

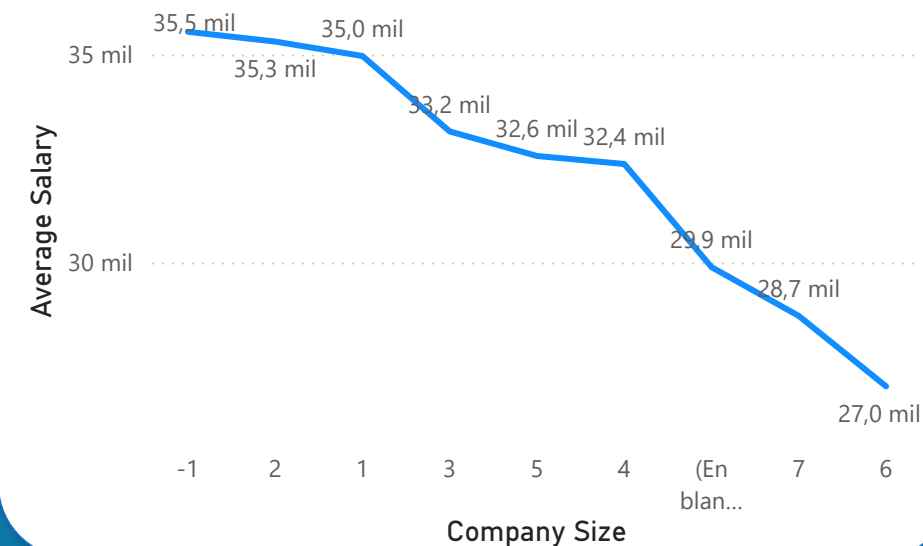
Work Type

City

@SEBASBELMOS  
@XGabrielEdwardsX

City	Count of Jobs	Total Views	Average Salary
New York	7175	141018	43.073,10
San Francisco	1893	45508	39.534,63
Atlanta	2680	44442	39.098,36
Chicago	2800	42620	32.114,63
London	1677	35052	47.743,12
Los Angeles	1179	31036	59.307,27
Boston	1461	28887	36.260,45
Seattle	1136	27404	48.969,57
Austin	1449	25300	29.736,57
Houston	1834	24904	18.679,13
Dallas	1612	20855	25.390,32
San Diego	1278	19003	35.553,55
New York City	264	17499	40.106,63
Washington	1355	15566	21.858,72
Alpharetta	421	14923	39.250,59
Irvine	803	14923	51.199,28
Venice	132	13417	38.334,09
San Jose	445	12599	49.921,33
Plano	939	12151	30.779,88
Philadelphia	835	11628	19.177,37
Phoenix	775	11454	28.268,94
Indianapolis	1072	11317	12.565,23
McLean	1119	10628	21.716,97
Irving	1157	10462	16.578,50
Menlo Park	397	10199	74.295,42
Charlotte	1013	10165	23.004,46
Raleigh	736	10111	17.889,92
Denver	814	9060	37.385,10
Tampa	491	9056	25.212,13
Total	118333	1697550	31.558,10

## Salary Trends by Company Size



## Job Postings by Day of the Month

