



Atliq Presence Insights

Apr

May

Jun



89.7%

Attendance %



-4.52%



11.2%

WFH %



23.46%



10.2%

Leave %



70.62%



1.4%

SL %



276.13%

Monthly Attendance & WFH Summary

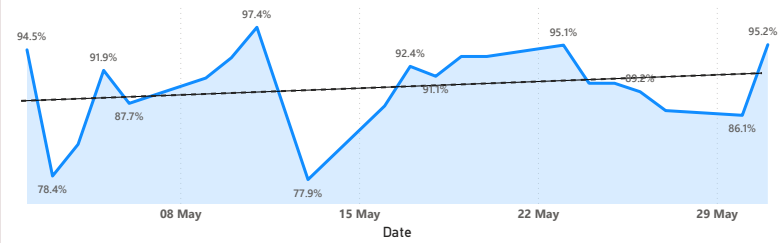
Employee	Attendance %	present days	WFH %
Caylee Meadows	100.0%	4	0.00%
Chris Frye	100.0%	22	36.36%
Demarcus Gordon	100.0%	22	0.00%
Gustavo Ritter	100.0%	22	100.00%
Hillary Kirk	100.0%	22	4.55%
Isabella Pittman	100.0%	7	0.00%
Isiah Small	100.0%	22	0.00%
Total	89.7%	1549	11.17%

Daily Attendance Log by Employee

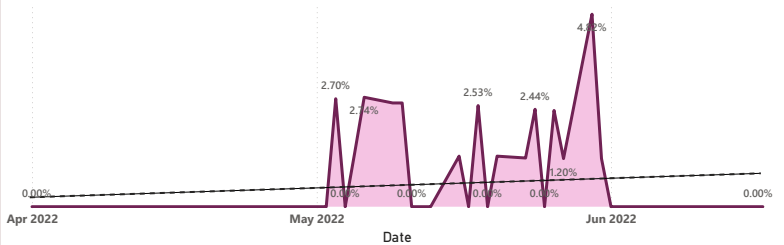
Employee	02 May 2022	03 May 2022	04 May 2022	05 May 2022	06 May 2022
Aditya Wallis					
Adriel Pace	P	P	P	P	P
Adyson Moyer	P	P	P	P	HPL
Ana Little	P	P	PL	P	P
April Ayers	P	P	P	P	P
Athens Rios					
Ayanna Atkins	P	P	P	SL	WFH
Bo Cordova	P	P	P	P	P

SL - Sick Leave, WFH - Work From Home

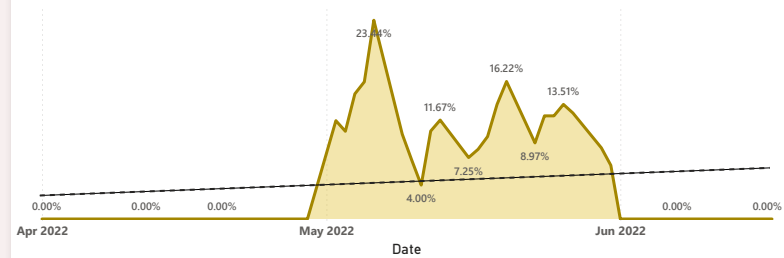
% of Attendance over Time



% of SL over Time



% of WFH over Time



Attendance % by Days

Day of week	Attendance %
Mon	90.7%
Tue	90.1%
Wed	90.4%
Thu	90.6%
Fri	86.5%
Total	89.7%

Sick Leave % by Days

Day of week	SL %
Mon	2.03%
Tue	1.77%
Wed	0.64%
Thu	0.96%
Fri	1.28%
Total	1.39%

WFH % by Days

Day of week	WFH %
Mon	9.23%
Tue	8.71%
Wed	9.93%
Thu	13.40%
Fri	15.93%
Total	11.17%