

mold inspection



- **mold inspection**
- **mold removal**
- **mold testing**
- **mold remediation**
- **More**
 - [mold inspection near me](#)
 - [mold testing](#)
 - [mold inspection company](#)
 - [best mold inspectors near me](#)
- **About Us**

Mold removal

Mold Inspection
+12109813365
300 Convent St #1330
San Antonio
78205
[mold-removal.html](#)

mold inspection



hazardous materials! Additionally, remember to read customer reviews before investing in any product – this will give you an idea of how effective it really is. Contact us for a mold inspection today!. Also try and do regular checks every few months – this way you'll catch any potential problems early on. Contact us for a mold inspection today!. For example, if water leakage or high humidity has been present in your home for some time without being noticed, it could lead to serious damage which would be far more expensive than getting a mold inspection initially!

On top of that, any health concerns related to exposure to mold can be addressed quickly when

caught early on.

mold testing

What is a Mold Inspection and How Can It Benefit Your Home —

- best mold inspectors near me
- What is a Mold Inspection and How Can It Benefit Your Home
- What is the Value of a Professional Mold Inspection
- What is Involved in a Comprehensive Mold Inspection
- What is the Cost of a Professional Mold Inspection
- What is the Process of Doing a Mold Inspection
- What are the Benefits of Professional Mold Inspections

You should also check for musty odors which could signify an issue with moisture control in your home. Firstly, you need to identify where the mold is coming from and what may have caused it. Additionally, if any problem areas are identified during the process, you'll be able to take steps to prevent further contamination. Additionally, ask around for references from people who have previously hired them – word-of-mouth recommendations can be invaluable!

Lastly (and most importantly), don't forget to verify that the mold inspector has adequate insurance coverage; this is essential in case anything goes wrong during or after inspections.

What is the Value of a Professional Mold Inspection

In addition, potential buyers should always keep in mind that they may end up facing legal issues due to hidden damages or hazardous conditions caused by undetected mold growth in their new property. Use natural cleaning products like white vinegar or tea tree oil to kill off the spores; for tougher spots, use an environmentally-friendly bleach solution (just be careful not to mix chemicals!). This report can help you understand what needs doing – whether it's replacing damaged materials or making changes to improve ventilation – so you can take action quickly. In conclusion, while there is an associated cost with getting a professional mold inspection done (which can vary), it's usually well worth it for peace-of-mind knowing that your house is safe and healthy! Plus, regular inspections may even save you money over time due to avoided repair costs or lower insurance premiums – so why not give yourself one less thing to worry about?

It's definitely worth considering! What is Involved in a Comprehensive Mold Inspection? A comprehensive mold inspection is an important part of any home or business. To sum up, professional mold inspections involve a variety of methodologies including visual examinations (using instruments if required), air sampling techniques and physical removal procedures – all designed to diagnose existing issues and prevent future ones!

By ensuring these steps are followed correctly during every inspection process, it guarantees reliable results that won't lead you astray! At the end of the day it's essential that property owners understand how vital mold inspections are for maintaining healthy indoor air quality since neglecting this step can have serious consequences down the line! Therefore make sure you hire experienced professionals who know exactly how to handle these delicate situations properly; otherwise you might find yourself dealing with bigger problems than initially anticipated! Signs You May Need a Professional Mold Inspection Mold can be a serious problem in any home!

It is important to know the signs that may indicate that you need a professional mold inspection. (First of all), if you've noticed musty odors or see discoloration on your walls, this could

suggest there's mold present. This could be due to leaking pipes, poor ventilation or even condensation on windows and walls! Once you've done this, make sure you have all the necessary cleaning supplies and protective gear ready – including gloves, masks and goggles.





What is Involved in a Comprehensive Mold Inspection

Once you've identified the source of the mold, you'll want to work on removing it from your home right away!

To do this, use an anti-mold spray or solution that is specifically formulated for this purpose. So go ahead – take control of this situation now and keep your home free from molds forever! How To Stop The Spread Of Toxic Molds In Your Home?? As a homeowner, it can be difficult to know (how) to stop the spread of toxic molds in your home. The most common safety hazards associated with mold exposure include breathing problems, allergies, skin irritations, and other physical symptoms. Taking care of this problem early on will help protect both your wallet and your health! What Are The Benefits of Professional Mold Removal Services? Mold removal can be a difficult and dangerous task, yet there (are) many benefits to hiring a professional to take care of it!

Not only do they have the right tools for the job, but also expertise in safely removing hazardous material.


What is the Cost of a Professional Mold Inspection


It often appears as black spots but can also be greenish-blue, grayish-white, or yellowish-brown in color. For instance, vinegar has been shown to be quite successful in removing mold from surfaces. Excess water or moistures can create an environment that encourages mold growth. If you find mold growing there, get rid of it pronto!

You may need professional help depending on how bad the infestation is but don't hesitate – mold can quickly spread throughout your house and lead to serious health problems for everyone living there! Overall, mold growth in the household is nothing to ignore; however, with some simple steps you'll be able to combat it before it gets out of control!

So don't delay: take action now so you won't regret (it later)! Safety Hazards Associated with Mold Exposure Mold exposure can be dangerous and should not be taken lightly!

It carries a variety of risks which (if left unchecked) could cause serious harm to anyone in its vicinity. Firstly, check for exterior sources of moisture and water.





What is the Process of Doing a Mold Inspection

Different molds need different methods of removal. First off, (by) hiring a professional inspector, you'll be able to identify potential problems before they become serious ones. This could be anything from a leaky pipe to insufficient ventilation, or even condensation. The benefits of having a professional conduct a thorough mold inspection are many!

First of all, it provides peace-of-mind knowing that your home is free from harmful fungi and bacteria.


What are the Benefits of Professional Mold Inspections

It involves looking for signs of mold growth and assessing the extent of contamination in order to determine if a remediation process is necessary. Additionally, (check) high humidity areas such as bathrooms or basements to make sure they're properly ventilated and dry. This will help reduce

the amount of moisture in the air which encourages mold growth. Prevention is key – don't leave yourself vulnerable to unexpected mold infestations!

Methods Used During a Professional Mold Inspection

Mold inspection is an important process, used to detect the presence of mold in any building. Firstly, professionals understand the necessary steps for proper mold removal and remediation. This should especially be done in areas with high humidity like bathrooms and kitchens.



Check our other pages :

- [mold inspection company](#)
- [mold testing](#)
- [mold testing](#)
- [mold removal](#)
- [mold inspection near me](#)

Frequently Asked Questions

How long does it take to get sick from mold exposure?

It can take as little as one day (or even less!) to become ill from mold exposure. It depends on the type of mold and how much you're exposed to. It is possible to get sick quickly, or it could take weeks! The key thing to remember is that there is no one-size-fits-all answer here. Everyone responds differently to mold exposure, so it's important not to get too alarmed if you don't feel any symptoms right away.

However, it's still a good idea to limit your exposure and be mindful of potential health risks. Some people may experience more severe reactions than others, so it's important to pay attention and act quickly if you start feeling unwell. Besides physical illness, long-term mold exposure can also cause mental distress such as depression and anxiety – both of which can have a serious impact on quality of life!

What removes mold?

Mold is an issue that many homeowners face(,) and it can be tough to get rid of! It's important to know how to remove mold properly from your home, so you don't just mask the problem. The first step in removin' mold is identifying the source of moisture. Moisture can come from leaking pipes, water damage from storms or floods, or high humidity levels. Once you've located the source of moisture, the next step is getting rid of the mold itself.

What kills mold?

Mold can be a pesky problem in the home. It's not only unsightly, but it can cause health issues too! So, knowing what kills mold is (very important). You might think bleach is the answer, but (it isn't). In fact, bleach won't even kill existing mold – it'll just clean off the surface. But don't worry! There are other things that work much better.

How do mold experts detect mold?

Mold experts can detect mold in various ways! It is not always easy to spot, but there are some things they look for. First, (they) may use a moisture meter to check the humidity levels of a room or area. If it is too high, then there could be a chance of mold growth. They also look for any visible signs like discoloration, stains, or musty odors that may

indicate a problem. Lastly, they may take air samples from the space to test for spores in the air-- this confirms if there is an infestation present.

Another way specialists locate the source of mold contamination is by inspecting walls and other surfaces with flashlights and magnifying glasses to identify possible colonies. Additionally, they will check insulation and ventilation systems as these can provide places where mold likes to grow due to their damp environments. They also observe whether water leakage has occurred recently which can cause dampness and lead to mold growth quickly.

Overall, detecting mold takes precise knowledge and experience as well as special tools and techniques! To ensure accuracy in results, it's best to hire a professional who knows what they're doing! After all, prevention is key when it comes to dealing with this pesky problem!

Besides detection methods, there are also preventative measures one should take into consideration such as keeping homes dry by using dehumidifiers or checking roofing for leaks regularly. Furthermore, regular cleaning and maintenance of homes helps reduce the likelihood of mold growing again in the future! With all these steps taken together we can help fight against this unpleasant threat effectively and efficiently!

mold removal

Mold Inspection

Phone : +12109813365

City : San Antonio

State : TX

Zip : 78205

Address : 300 Convent St #1330

USEFUL LINKS

[mold testing](#)

[Sitemap](#)

[Privacy Policy](#)

[About Us](#)

mold inspection

Follow us