

- State
- (Blank)

Alabama

Arizona

Arkansas

California

Colorado

Connecticut

Delaware

District of Columbia

Florida

Georgia

Idaho

Illinois

India

Indiana

Iowa

Kansas

Kentucky

Louisiana

Maine

Maryland

Massachusetts

Michigan

Minnesota

Mississippi

Missouri

Montana

Nebraska

Nevada

New Hampshire

New Jersey

New Mexico

New York

North Carolina

North Dakota

Ohio

Oklahoma

Oregon

Pennsylvania

Rhode Island

South Carolina

South Dakota

Tennessee

Texas

Utah

Vermont

Virginia

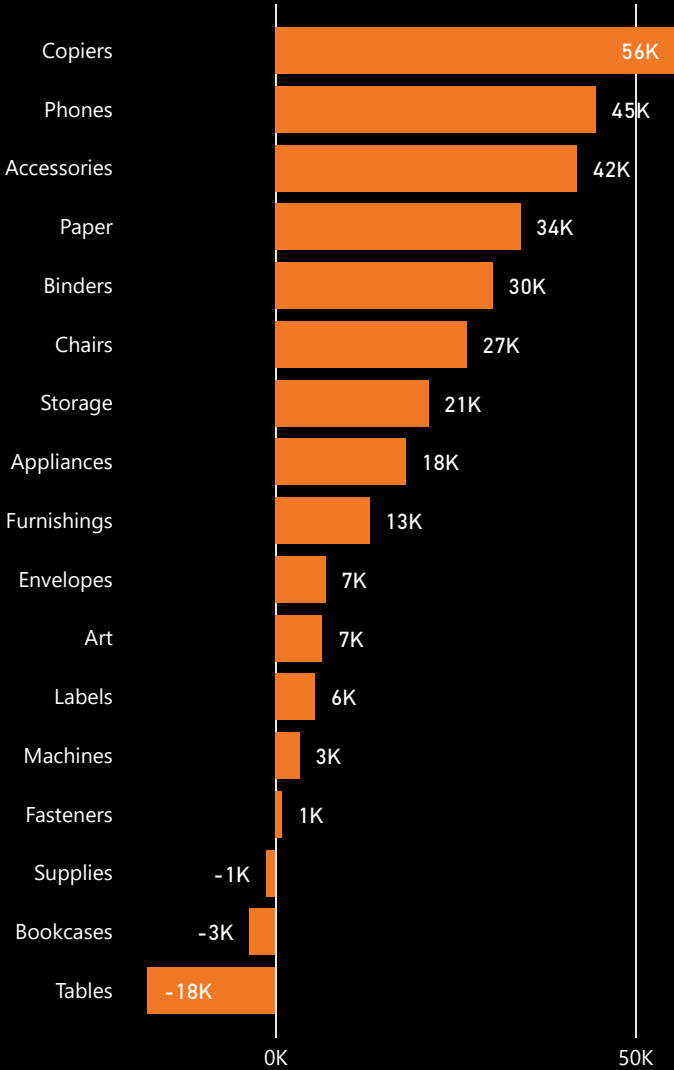
Washington

West Virginia

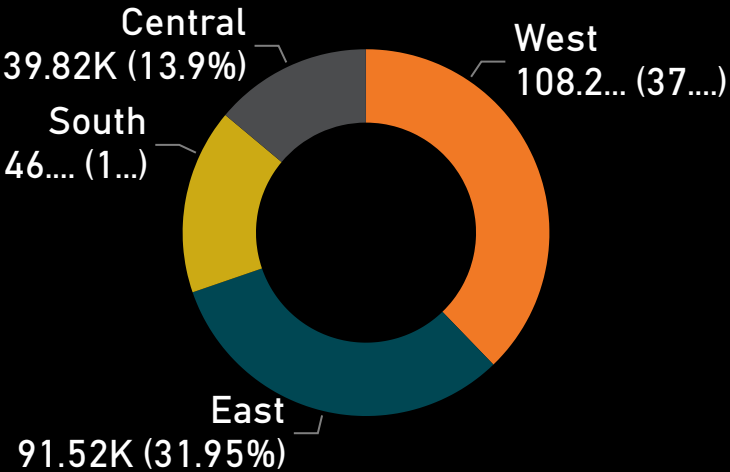
Wisconsin

Sub-Category	Central	East	NorthEAST	South	SouthWEST	West	Total
Phones	72,403.28	1,00,614.98		58,304.44	213.48	98,470.87	3,30,007.05
Chairs	85,230.65	96,260.68	731.94	44,444.51		1,01,781.33	3,28,449.10
Storage	45,264.23	71,612.58	22.37	35,745.69	721.38	70,477.35	2,23,843.61
Tables	39,154.97	39,139.81	957.58	42,958.61		84,754.56	2,06,965.53
Binders	56,920.74	53,498.00		37,030.34	410.52	55,553.14	2,03,412.73
Machines	26,797.38	66,106.17		53,890.96		42,444.12	1,89,238.63
Accessories	33,956.08	45,033.37		27,276.75		61,114.12	1,67,380.32
Copiers	37,259.57	53,219.46		9,299.76		49,749.24	1,49,528.03
Bookcases	24,157.18	43,819.33	261.96	10,637.40		36,004.12	1,14,880.00
Appliances	23,513.22	34,188.47		19,525.33	68.81	30,236.34	1,07,532.16
Furnishings	15,254.37	29,071.38	48.86	17,306.68		30,023.87	91,705.16
Paper	17,491.90	20,172.60		14,135.43	15.55	26,663.72	78,479.21
Supplies	9,467.37	10,760.12		8,318.93		18,127.12	46,673.54
Art	5,765.34	7,485.76		4,655.62	8.56	9,203.51	27,118.79
Envelopes	4,636.87	4,375.87		3,345.56		4,118.10	16,476.40
Labels	2,451.47	2,602.93	14.62	2,353.18		5,064.11	12,486.31
Fasteners	778.03	819.72		503.32		923.22	3,024.28
Total	5,00,502.66	6,78,781.24	2,037.33	3,89,732.51	1,438.30	7,24,708.83	22,97,200.86

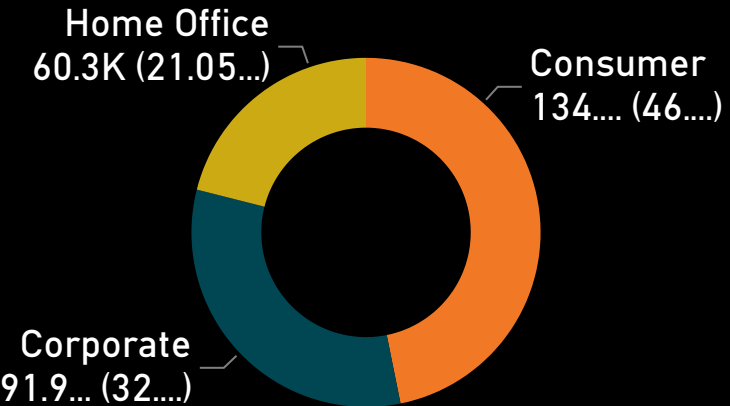
Sum of Profit by Sub-Category



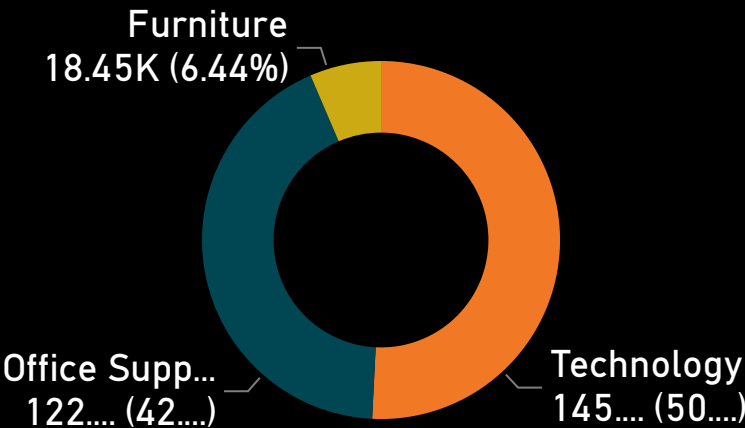
Sum of Profit by Region



Sum of Profit by Segment



Sum of Profit by Category



2.30M

Sum of Sales

2.30M

Sum of Sales

2.30M

Sum of Sales

Sum of Profit by Year and Quarter

