

E-Commerce Sales Analysis Dashboard

Order Date

All

Region

- ☐ Central
- ☐ East
- ☐ South
- ☐ West

Category

- ☐ Furniture
- ☐ Office Supplies
- ☐ Technology

Total Profit

₹ 2.30M

Total Profit

₹ 286.40K

Total Quantity

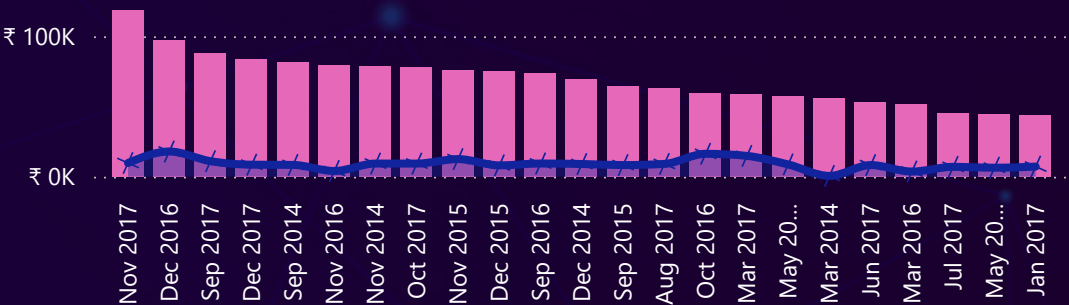
37,873

Total Quantity

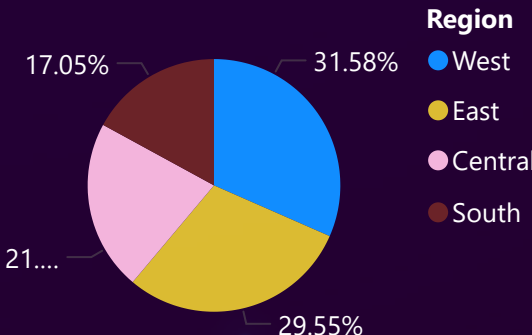
15.62%

Monthly Sales Trend

Sum of Sales Sum of Profit



Sales By Category

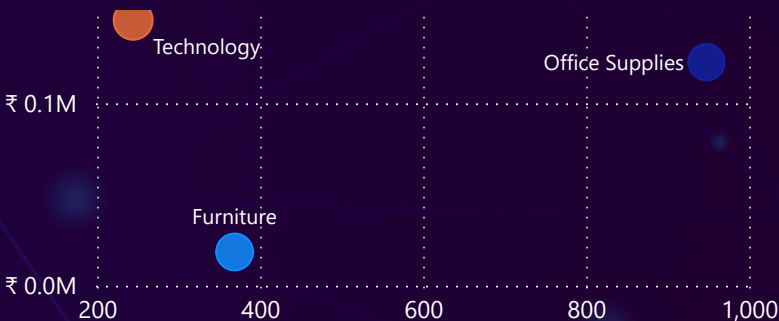


Top 10 Customer By Sales

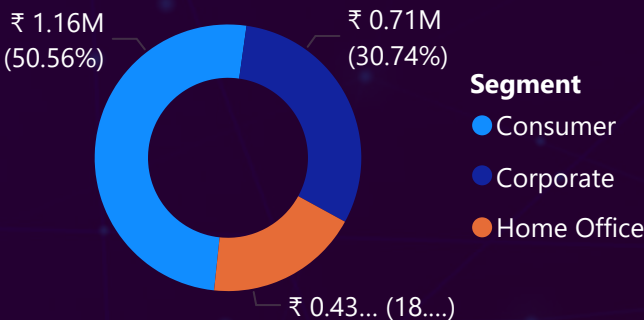


Impact Of Discount On Profit

Category Furniture Office Supplies Technology



Sales Contribution by Segment



Top 10 sub-categories by sales

