

# test

---

Description

## chapter01

---

Hello, world!!!

## 基本的なコマンド

---

```
git clone YOUR_REPOSITORY_URL

git add .
git commit -m "COMMIT MESSAGE"
git push origin main
```

## Branchの作成

---

```
git branch develop # developというbranchを作成する
git switch develop # mainブランチからdevelop ブランチに変更
git branch          # Branchを全て表示する

## 編集後
git add .
git commit -m "YOUR_COMMIT_MESSAGE"
git push origin develop # Caution! mainではなく, develop
```

## Merge

---

developブランチ作成後, mainブランチにマージする.

1

Githubを開き、Pull requestsページに行く。 **New pull request** ボタンを押し、下のページに行く。

<> Code Issues Pull requests Actions Projects Wiki Security Insights Settings

### Compare changes

Compare changes across branches, commits, tags, and more below. If you need to, you can also [compare across forks](#).

base: main ← compare: main

Choose different branches or forks above to discuss and review changes. [Learn about pull requests](#) [Create pull request](#)

**Compare and review just about anything**

Branches, tags, commit ranges, and time ranges. In the same repository and across forks.

Example comparisons	
<a href="#">develop</a>	4 minutes ago
<a href="#">main@{1day}...main</a>	24 hours ago

2

左上の **main ← main** を **main ← develop** に変更する。

<> Code Issues Pull requests Actions Projects Wiki Security Insights Settings

### Comparing changes

Choose two branches to see what's changed or to start a new pull request. If you need to, you can also [compare across forks](#).

base: main ← compare: develop ✓ **Able to merge.** These branches can be automatically merged.

Discuss and review the changes in this comparison with others. [Learn about pull requests](#) [Create pull request](#)

1 commit 2 files changed 1 contributor

Commits on Aug 26, 2022

3

プルリクエストする。メッセージを追加し、**Create pull request**を押す。

## Open a pull request

Create a new pull request by comparing changes across two branches. If you need to, you can also [compare across forks](#).

base: main ← compare: develop ✓ **Able to merge.** These branches can be automatically merged.

update README

Write Preview

H B I ≡ <> 🔗 ≡ ≡ ≡ @ ↗ ↶

コンテンツを追加したよ！

Attach files by dragging & dropping, selecting or pasting them. 📎

Create pull request ▾

4

**merge pull request**ボタンを押す。

## update README #1

🔗 Open SHIO777 wants to merge 1 commit into `main` from `develop` 📄

💬 Conversation 0

🔗 Commits 1

📄 Checks 0

📄 Files changed 2

SHIO777 commented now

Owner 😊 ⋮

コンテンツを追加したよ！

🔗 update README d7ee648

Add more commits by pushing to the `develop` branch on SHIO777/test-repo.

🔗 Require approval from specific reviewers before merging

Ensure specific people or teams approve pull requests before they're merged into your main branch. Add rule ×

🗨 Continuous integration has not been set up

[GitHub Actions](#) and [several other apps](#) can be used to automatically catch bugs and enforce style.

✅ This branch has no conflicts with the base branch

Merging can be performed automatically.



Merge pull request ▾

You can also [open this in GitHub Desktop](#) or view [command line instructions](#).


5

Confirm mergeボタンを押す.

## update README #1

 Open SHIO777 wants to merge 1 commit into `main` from `develop` 

Conversation 0 Commits 1 Checks 0 Files changed 2

SHIO777 commented now Owner  ...

コンテンツを追加したよ！

update README d7ee648

Add more commits by pushing to the `develop` branch on SHIO777/test-repo.

Merge pull request #1 from SHIO777/develop



update README

Confirm merge Cancel


6 a

マージ成功！！

## update README #1

 Merged SHIO777 merged 1 commit into `main` from `develop`  10 seconds ago


Conversation 0 Commits 1 Checks 0 Files changed 2

SHIO777 commented 1 minute ago Owner  ...

コンテンツを追加したよ！

update README d7ee648

SHIO777 merged commit 9bdd2b3 into `main` 10 seconds ago Revert

 Pull request successfully merged and closed

You're all set—the `develop` branch can be safely deleted. Delete branch

マージ終了後

```
git switch main          # branchをmainに切り替える
git pull origin main     # Github上の最新バージョンをローカルに反映する
```