



Menu

- Summary
- Overview
- Details

Purpose

All

Grade

All

State

All

Total Loan Applications

38.6K

MTD 4.3K

MoM 6.9%

Total Funded Amount

\$435.8M

MTD \$54.0M

MoM 13.0%

Total Amount Received

\$473.1M

MTD \$58.1M

MoM 15.8%

Avg Interest Rate

12.05%

MTD 12.4%

MoM 3.5%

Avg DTI

13.33%

MTD 13.7%

MoM 2.7%

GOOD LOAN ISSUED

86.2%

Good Loan Applications

33.2K

Good Loan Funded Amount

\$370.2M

Good Loan Total Received

\$435.8M

BAD LOAN ISSUED

13.8%

Bad Loan Applications

5.3K

Bad Loan Funded Amount

\$65.5M

Bad Loan Total Received

\$37.3M

LOAN STATUS							
Loan Status	Total Loan Applications	Total Funded Amount	Total Amount Received	MTD Funded Amount	MTD Amount Received	Avg Interest Rate	Avg DTI
Current	1098.0	\$1,88,66,500.0	\$2,41,99,914.0	\$39,46,625	\$49,34,318	15.10%	14.72%
Charged Off	5333.0	\$6,55,32,225.0	\$3,72,84,763.0	\$87,32,775	\$53,24,211	13.88%	14.00%
Fully Paid	32145.0	\$35,13,58,350.0	\$41,15,86,256.0	\$4,13,02,025	\$4,78,15,851	11.64%	13.17%
Grand Total	38576.0	\$43,57,57,075.0	\$47,30,70,933.0	\$5,39,81,425	\$5,80,74,380	12.05%	13.33%



Menu

Summary

Overview

Details

Select Measure

Total Funded Amount

Good v Bad Loan

All

Grade

All

State

All

Total Loan Applications

38.6K

MTD

4.3K

MoM

6.9%

Total Funded Amount

\$435.8M

MTD

\$54.0M

MoM

13.0%

Total Amount Received

\$473.1M

MTD

\$58.1M

MoM

15.8%

Avg Interest Rate

12.05%

MTD

12.4%

MoM

3.5%

Avg DTI

13.33%

MTD

13.7%

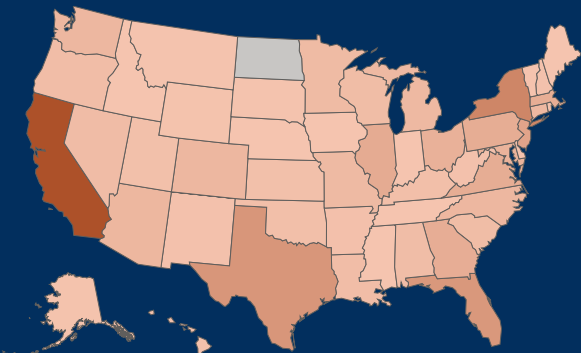
MoM

2.7%

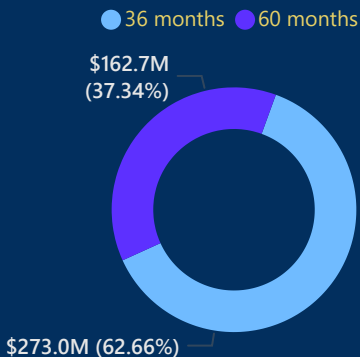
Total Funded Amount by Month



Total Funded Amount by State



Total Funded Amount by Term



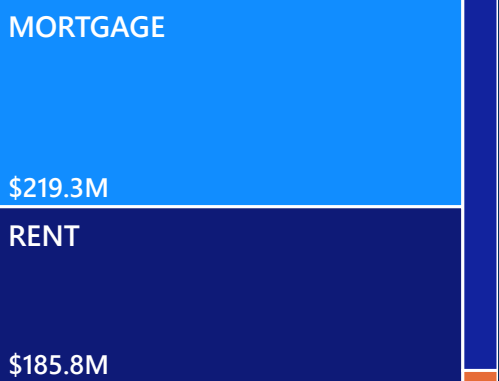
Total Funded Amount by Employee Length



Total Funded Amount by Purpose



Total Funded Amount by home\_ownership





Menu

- Summary
- Overview
- Details

Good v Bad Loan

All

Grade

All

State

All

Total Loan Applications

38.6K

MTD

4.3K

MoM

6.9%

Total Funded Amount

\$435.8M

MTD

\$54.0M

MoM

13.0%

Total Amount Received

\$473.1M

MTD

\$58.1M

MoM

15.8%

Avg Interest Rate

12.05%

MTD

12.4%

MoM

3.5%

Avg DTI

13.33%

MTD

13.7%

MoM

2.7%

id	purpose	home_ownership	grade	sub_grade	issue_date	Funded Amount	Int Rate	Sum of installment	Amount Collection
54734	Debt consolidation	RENT	B	B4	09 August 2021	\$25,000.0	11.89%	\$829.1	\$29,330.0
55742	credit card	RENT	B	B5	08 May 2021	\$7,000.0	10.71%	\$228.2	\$8,216.0
57245	Debt consolidation	OWN	C	C2	10 March 2021	\$1,200.0	13.11%	\$40.5	\$1,458.0
57416	Debt consolidation	RENT	C	C3	09 November 2021	\$10,800.0	13.57%	\$366.9	\$13,208.0
58915	Debt consolidation	RENT	B	B3	08 April 2021	\$7,500.0	10.08%	\$162.3	\$5,844.0
59006	credit card	MORTGAGE	C	C5	09 September 2021	\$3,000.0	14.26%	\$102.9	\$3,705.0
61390	credit card	MORTGAGE	A	A5	10 February 2021	\$4,000.0	7.88%	\$125.1	\$4,452.0
61419	Debt consolidation	RENT	D	D2	10 February 2021	\$5,600.0	14.96%	\$194.0	\$6,475.0
62102	Debt consolidation	RENT	B	B1	10 April 2021	\$3,200.0	9.88%	\$103.1	\$3,414.0
65426	car	MORTGAGE	B	B1	09 August 2021	\$4,000.0	11.14%	\$131.2	\$2,755.0
65640	home improvement	MORTGAGE	C	C2	08 May 2021	\$5,000.0	11.34%	\$87.2	\$3,154.0
66431	Debt consolidation	RENT	B	B5	09 February 2021	\$2,525.0	12.21%	\$84.1	\$3,028.0
66749	Debt consolidation	MORTGAGE	C	C4	08 December 2021	\$10,625.0	13.47%	\$360.4	\$12,975.0
66943	Debt consolidation	RENT	B	B4	10 August 2021	\$2,800.0	11.49%	\$61.6	\$3,144.0
66964	Debt consolidation	MORTGAGE	D	D3	08 June 2021	\$7,500.0	13.24%	\$253.6	\$9,129.0
67503	Debt consolidation	MORTGAGE	A	A4	09 October 2021	\$10,000.0	8.59%	\$316.1	\$11,280.0
68163	small business	MORTGAGE	A	A3	10 February 2021	\$3,000.0	7.14%	\$92.8	\$3,342.0
68381	Debt consolidation	RENT	A	A5	08 March 2021	\$6,625.0	8.63%	\$209.5	\$7,542.0