

BANK LOAN REPORT | SUMMARY



SUMMARY

OVERVIEW

DETAILS

STATE

All

GRADE

All

PURPOSE

All

TOTAL LOAN APPLICATION

38.6K

MTD

4.3K

MoM

6.9%

TOTAL FUNDED AMOUNT

\$435.8M

MTD

\$54M

MoM

13.0%

TOTAL AMOUNT RECEIVED

\$473.1M

MTD

\$58M

MoM

15.8%

AVERAGE INTEREST RATE

12.0%

MTD

12.4%

MoM

3.5%

AVG DTI

13.3%

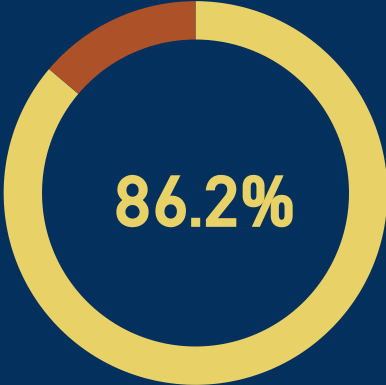
MTD

13.7%

MoM

2.7%

GOOD LOAN ISSUED



GOOD LOAN APPLICATION

33.2K

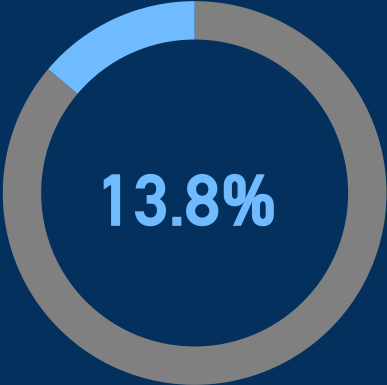
GOOD LOAN AMOUNT RECEIVED

\$435.8M

GOOD LOAN FUNDED AMOUNT

\$370.2M

BAD LOAN ISSUED



BAD LOAN APPLICATION

5.3K

BAD LOAN AMOUNT RECEIVED

\$37.3M

BAD LOAN FUNDED AMOUNT

\$65.5M

LOAN STATUS

loan_status	TOTAL LOAN APPLICATION	TOTAL FUNDED AMOUNT	TOTAL AMOUNT RECEIVED	MTD FUNDED APPLICATION	MTD TOTAL AMOUNT RECEIVED	AVERAGE INTEREST RATE	AVG DTI
Fully Paid	32145	\$35,13,58,350	\$41,15,86,256	\$4,13,02,025	\$4,78,15,851	11.64%	13.17%
Charged Off	5333	\$6,55,32,225	\$3,72,84,763	\$87,32,775	\$53,24,211	13.88%	14.00%
Current	1098	\$1,88,66,500	\$2,41,99,914	\$39,46,625	\$49,34,318	15.10%	14.72%
Total	38576	\$43,57,57,075	\$47,30,70,933	\$5,39,81,425	\$5,80,74,380	12.05%	13.33%

BANK LOAN REPORT | OVERVIEW



SUMMARY

OVERVIEW

DETAILS

SELECT MEASURE

TOTAL LOAN APPLIC... ▾

STATE

All ▾

GRADE

All ▾

GOOD V BAD LOAN

All ▾

TOTAL LOAN APPLICATION

38.6K

MTD

4.3K

MoM

6.9%

TOTAL FUNDED AMOUNT

\$435.8M

MTD

\$54M

MoM

13.0%

TOTAL AMOUNT RECEIVED

\$473.1M

MTD

\$58M

MoM

15.8%

AVERAGE INTEREST RATE

12.0%

MTD

12.4%

MoM

3.5%

AVG DTI

13.3%

MTD

13.7%

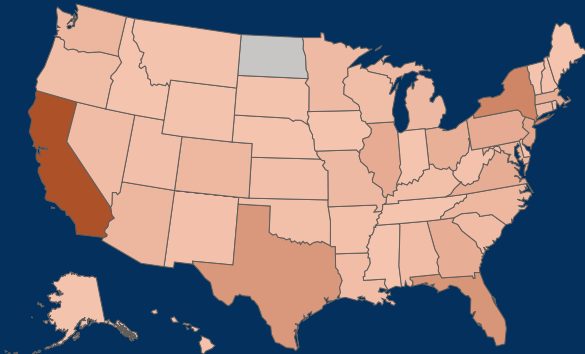
MoM

2.7%

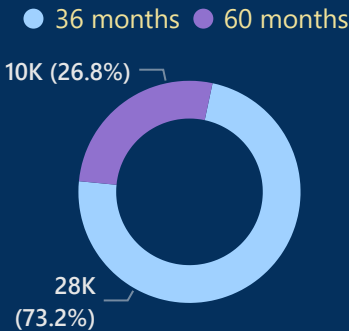
TOTAL LOAN APPLICATION by month



TOTAL LOAN APPLICATION by STATE



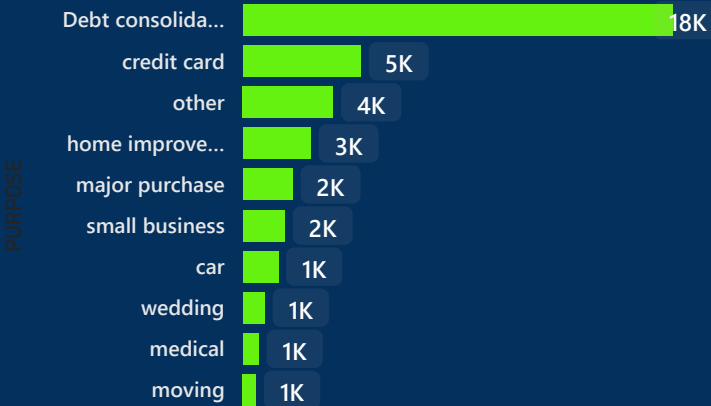
TOTAL LOAN APPLICATION by TERM



TOTAL LOAN APPLICATION by EMPLOYEE LENGTH



TOTAL LOAN APPLICATION by PURPOSE



TOTAL LOAN APPLICATION by HOME OWNERSHIP



BANK LOAN REPORT | DETAILS



SUMMARY

OVERVIEW

DETAILS

STATE

All

GRADE

All

GOOD V BAD LOAN

All

TOTAL LOAN APPLICATION

38.6K

MTD

4.3K

MoM

6.9%

TOTAL FUNDED AMOUNT

\$435.8M

MTD

\$54M

MoM

13.0%

TOTAL AMOUNT RECEIVED

\$473.1M

MTD

\$58M

MoM

15.8%

AVERAGE INTEREST RATE

12.0%

MTD

12.4%

MoM

3.5%

AVG DTI

13.3%

MTD

13.7%

MoM

2.7%

id	PURPOSE	HOME OWNERSHIP	ISSUE DATE	GRADE	SUB_GRADE	ISSUE DATE	TOTAL FUNDED AMOUNT	Sum of int_rate	Sum of installme
632417	small business	OWN	11 May 2021	F	F1	11 May 2021	\$35,000	0.20	932
653921	renewable_energy	MORTGAGE	11 March 2021	D	D5	11 March 2021	\$35,000	0.16	851
668166	credit card	MORTGAGE	11 February 2021	G	G2	11 February 2021	\$35,000	0.20	936
670409	Debt consolidation	RENT	11 February 2021	F	F3	11 February 2021	\$35,000	0.19	907
672549	credit card	MORTGAGE	11 February 2021	E	E3	11 February 2021	\$35,000	0.17	872
672680	Debt consolidation	OWN	11 February 2021	E	E1	11 February 2021	\$35,000	0.16	858
673070	Debt consolidation	MORTGAGE	11 February 2021	E	E4	11 February 2021	\$35,000	0.18	879
673667	credit card	MORTGAGE	11 February 2021	D	D5	11 February 2021	\$35,000	0.16	851
674426	Debt consolidation	MORTGAGE	11 March 2021	F	F1	11 March 2021	\$35,000	0.18	893
674448	Debt consolidation	MORTGAGE	11 February 2021	G	G2	11 February 2021	\$35,000	0.20	936
674846	home improvement	MORTGAGE	11 February 2021	C	C4	11 February 2021	\$35,000	0.14	1,192
674982	Debt consolidation	MORTGAGE	11 February 2021	G	G4	11 February 2021	\$35,000	0.21	951
675763	home improvement	MORTGAGE	11 February 2021	E	E4	11 February 2021	\$35,000	0.18	879
676268	Debt consolidation	MORTGAGE	11 February 2021	C	C1	11 February 2021	\$35,000	0.13	1,173
676756	Debt consolidation	MORTGAGE	11 February 2021	E	E3	11 February 2021	\$35,000	0.17	872
678088	home improvement	MORTGAGE	11 March 2021	E	E4	11 March 2021	\$35,000	0.18	879
678292	Debt consolidation	MORTGAGE	11 February 2021	E	E2	11 February 2021	\$35,000	0.17	865
679046	Debt consolidation	OWN	11 February 2021	E	E1	11 February 2021	\$35,000	0.16	858