

Introduction.	Questions.	Analysis on Number of Deaths and Causes	Country wise Percentage of Cause..	Relation of Population and Number of Death..	Special Group wise Deaths
---------------	------------	---	------------------------------------	--	---------------------------

Causes of Death - Our World In Data

About Data

- 1)Data about Deaths Occured by Diffrent Causes from 1990 to 2019
- 2)Having 290 unique Entity and 32 Causes.
- 3)Entity because My Data contains some unions,groups and region.
- 4)I add Data of Population by Countries and Birth Rate for furthur Analysis.

Introduction.	Questions.	Analysis on Number of Deaths and Causes	Country wise Percentage of Cause..	Relation of Population and Number of Death..	Special Group wise Deaths
---------------	------------	---	------------------------------------	--	---------------------------

Questions

- 1)What is rate of Death in Diffrent part of World?
- 2)What are the major causes of deaths in diffrent country and World?
- 3)How major event affects Death rate?
- 4)What is relation between number of deaths and population?
- 5)Any comparision in Birth rate and Death rate?
- 6)How income wise created groups of world have death numbers?

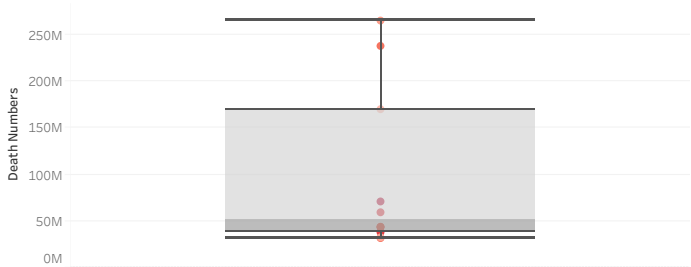
Our World In Data

Introduction.	Questions.	Analysis on Number of Deaths and Causes	Country wise Percentage of Cause..	Relation of Population and Number of Death..	Special Group wise Deaths
---------------	------------	---	------------------------------------	--	---------------------------

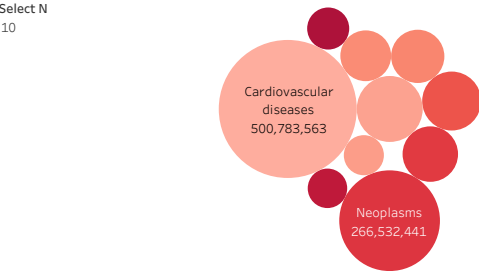
Number of Deaths By Country



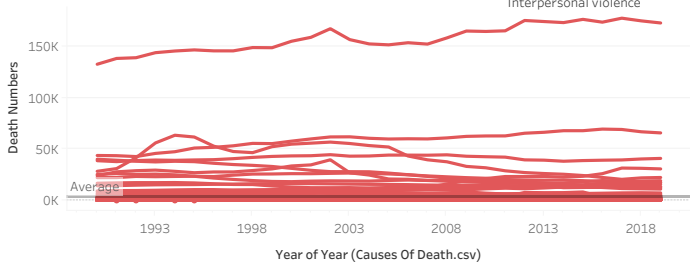
Outliner from top N countries on basis of Causes



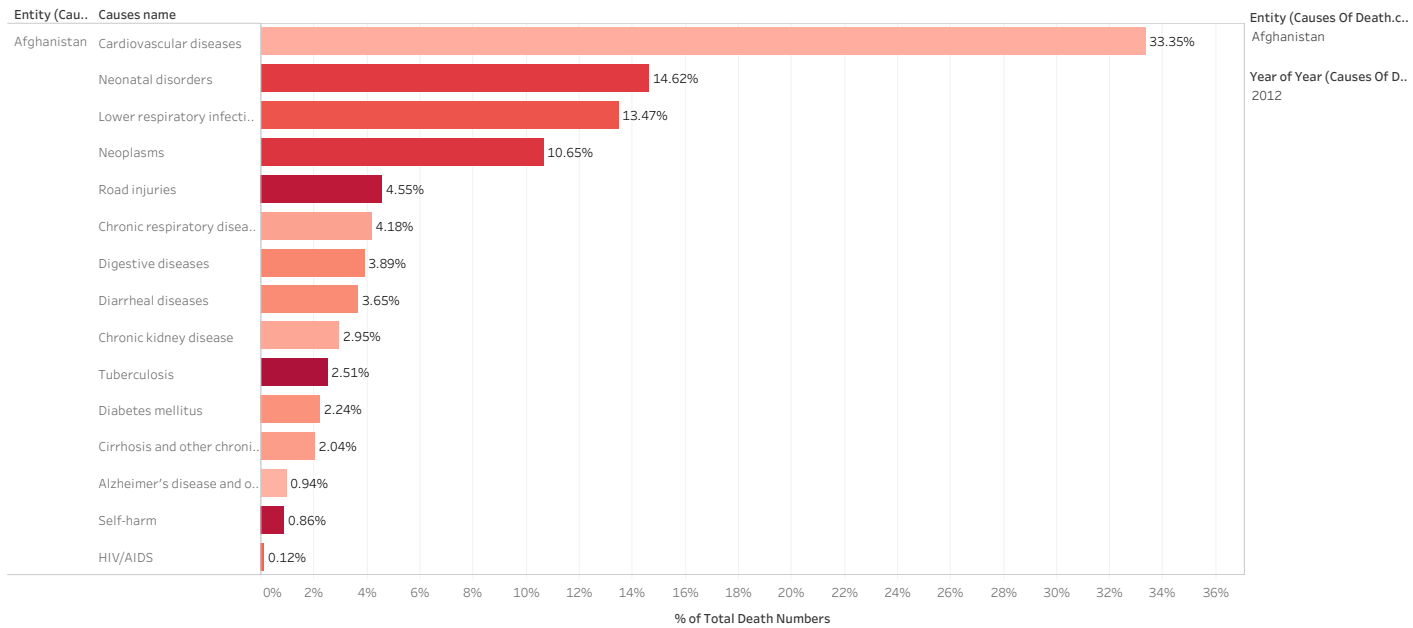
Top N Causes Causing Highest Number of Deaths



Death Occured by Cause in History

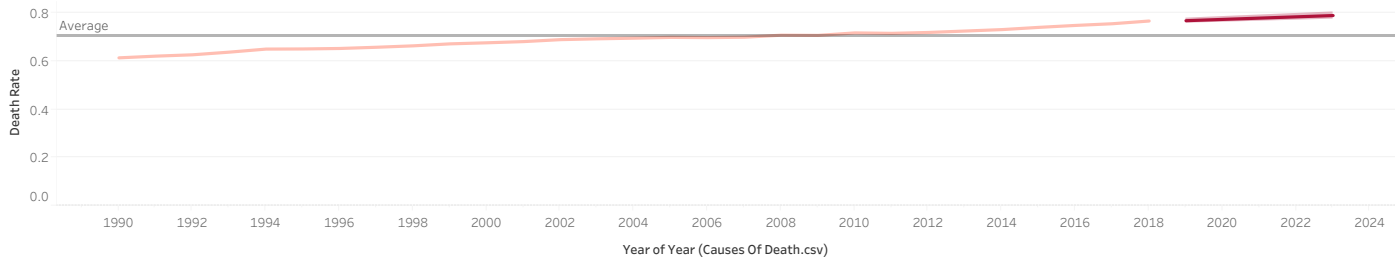


Introduction.	Questions.	Analysis on Number of Deaths and Causes	Country wise Percentage of Cause..	Relation of Population and Number of Death..	Special Group wise Deaths
---------------	------------	---	------------------------------------	--	---------------------------

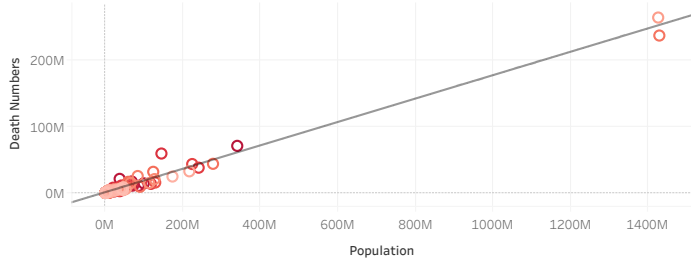


Introduction.	Questions.	Analysis on Number of Deaths and Causes	Country wise Percentage of Cause..	Relation of Population and Number of Death..	Special Group wise Deaths
---------------	------------	---	------------------------------------	--	---------------------------

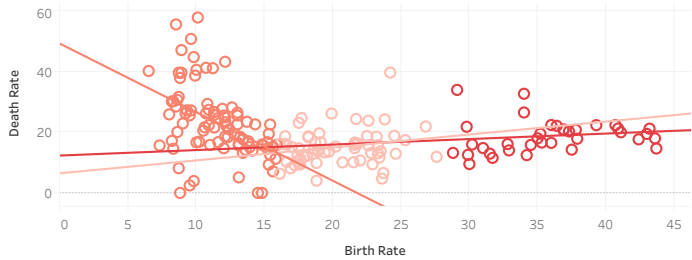
Rate of Deaths by Years



2019 Relation Between Population and Deaths



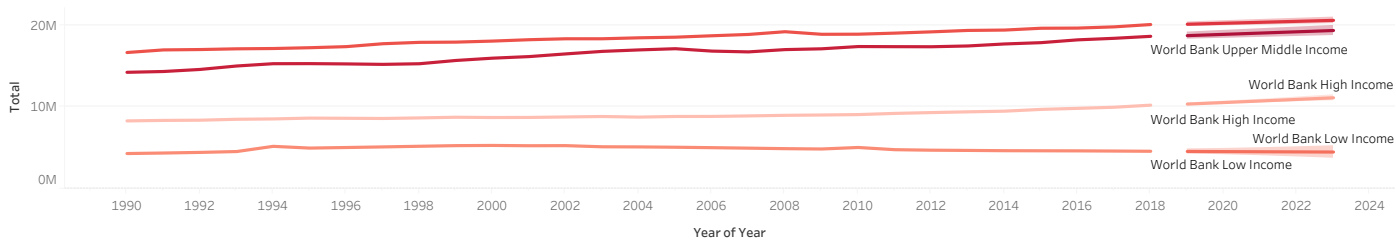
Cluster of Death rate vs Birth rate



Introduction.	Questions.	Analysis on Number of Deaths and Causes	Country wise Percentage of Cause..	Relation of Population and Number of Death..	Special Group wise Deaths
---------------	------------	---	------------------------------------	--	---------------------------

Group Wise Deaths

Death Comparision of 4 Group fo World given by World Bank



Region Wise Deaths



CommonWealth Income Wise Group

