

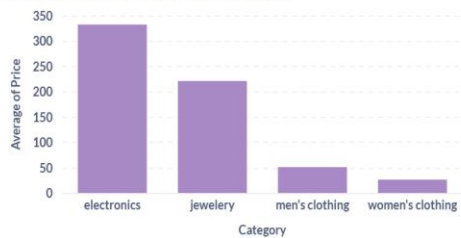
Dashboard

Live Product Intelligence

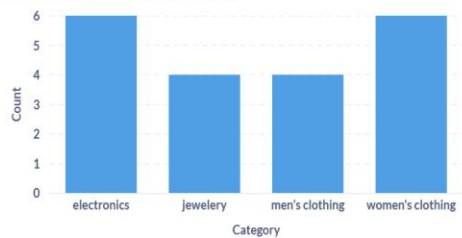
   |   ...

Select Category

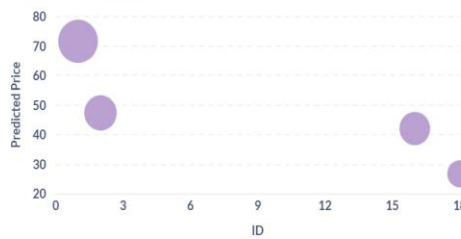
Products, Average of Price, Grouped by Category



Products, Count, Grouped by Category



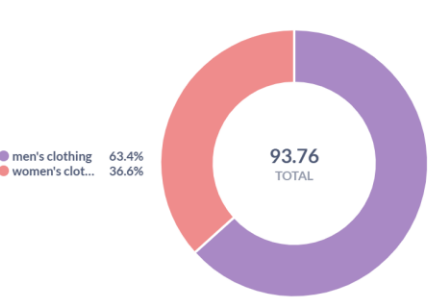
Product Price Predictions



Average Actual and Predicted Price by Category



Average Predicted Price by Category



Prediction Error Distribution

category	actual_price	predicted_price	prediction_error
men's clothing	109.95	71.53	38.42
men's clothing	22.3	47.29	-24.99
women's clothing	9.85	26.69	-16.84
women's clothing	29.95	42.02	-12.07

4 rows