

Employee Presence Insights

91.55%

Present %

11.15%

WFH %

1.08%

SL %

Select all

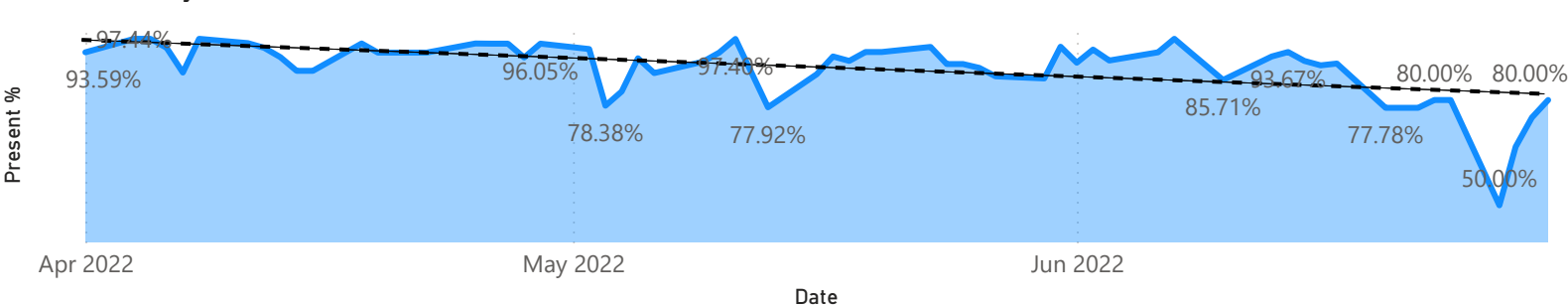
April 2022

May 2022

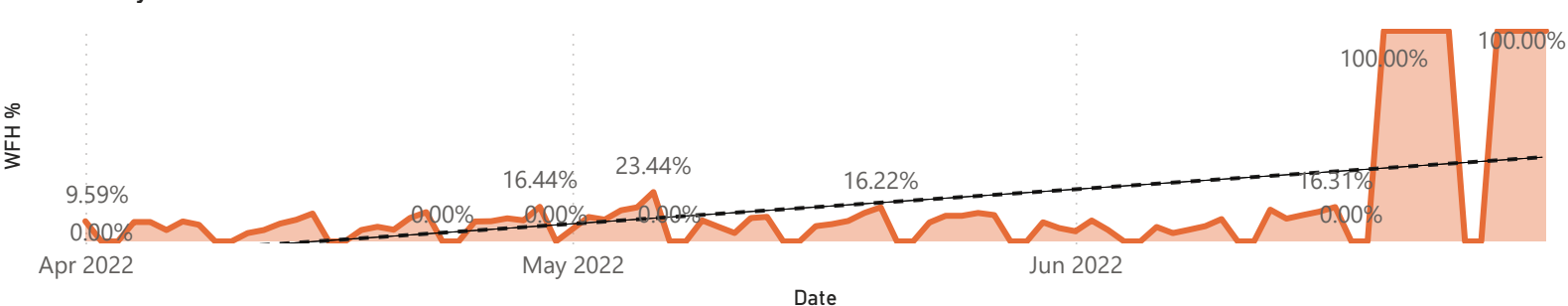
June 2022

Name	Present %	WFH %	SL %
Alexander Davenport	100.00%	100.00%	0.00%
Alyson Huber	100.00%	0.00%	0.00%
Charity Singleton	100.00%	0.00%	0.00%
Ciara Allison	100.00%	0.00%	0.00%
Greta Horton	100.00%	4.76%	0.00%
Gustavo Ritter	100.00%	100.00%	0.00%
Isabella Pittman	100.00%	0.00%	0.00%
Isiah Small	100.00%	0.00%	0.00%
Jaime Ritter	100.00%	0.00%	0.00%
Jarvis Singh	100.00%	0.00%	0.00%
Julien Hamilton	100.00%	0.00%	0.00%
Keaton Nixon	100.00%	0.00%	0.00%
Leslie Navarro	100.00%	100.00%	0.00%
Loki Lal	100.00%	1.79%	0.00%
Lytic Bartlett	100.00%	1.79%	0.00%
Makai Hardy	100.00%	100.00%	0.00%
Maximus Mckenzie	100.00%	100.00%	0.00%
Mckayla Miles	100.00%	0.00%	0.00%
Nevaeh Waller	100.00%	1.79%	0.00%
Piper Carroll	100.00%	0.00%	0.00%
Shea Zuniga	100.00%	0.00%	0.00%
Thanos Thakur	100.00%	0.00%	0.00%
Chris Ervo	98.21%	42.10%	0.00%
Total	91.55%	11.15%	1.08%

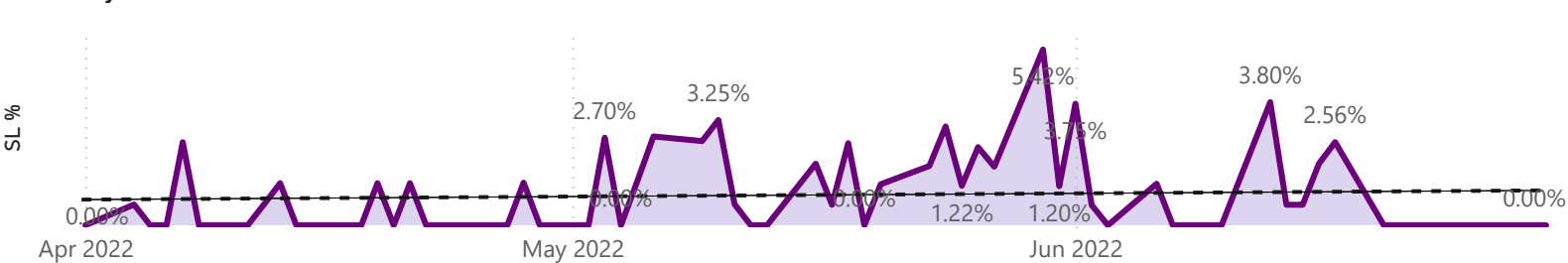
Present % by Date



WFH % by Date



SL % by Date



Days	Present %
Tue	92.69%
Mon	92.66%
Wed	91.89%
Thu	90.54%
Fri	90.08%
Sat	0.00%
Total	91.55%

Days	WFH %
Fri	13.83%
Thu	12.86%
Mon	10.01%
Wed	9.58%
Tue	9.36%
Sat	0.00%
Total	11.15%

Days	SL %
Mon	1.59%
Tue	1.20%
Thu	1.03%
Wed	0.92%
Fri	0.69%
Total	1.08%

# Employee Presence Insights

91.55%

Present %

11.15%

WFH %

1.08%

SL %

Select all

April 2022

May 2022

June 2022

Name	Present %	WFH %	SL
Aditya Walls	93.33%	7.14%	0.
Adriel Pace	98.21%	5.45%	0.
Adyson Moyer	98.21%	10.91%	0.
Alexander Davenport	100.00%	100.00%	0.
Alyson Huber	100.00%	0.00%	0.
Ana Little	76.36%	0.00%	1.
Andrew Cummings	95.24%	40.00%	0.
April Ayers	96.43%	0.00%	1.
Athena Rios	90.00%	7.41%	0.
Ayanna Atkins	58.93%	9.09%	10.
Bo Cordova	85.71%	33.33%	1.
Boston Morse	96.43%	0.00%	0.
Briley Orr	92.86%	5.77%	0.
Cason David	92.86%	1.92%	2.
Caylee Meadows	92.00%	13.04%	0.
Chad Macias	93.02%	17.50%	0.
Charity Singleton	100.00%	0.00%	0.
Chris Frye	98.31%	43.10%	0.
Ciara Allison	100.00%	0.00%	0.
Cristofer Bernard	94.64%	0.00%	1.
Dallas Weeks	96.43%	1.85%	0.
Dean McLaughlin	86.05%	0.00%	2.
Demarcus Gordon	96.43%	0.00%	0.
Total	91.55%	11.15%	1.

# Employee Presence Insights

91.55%

Present %

11.15%

WFH %

1.08%

SL %

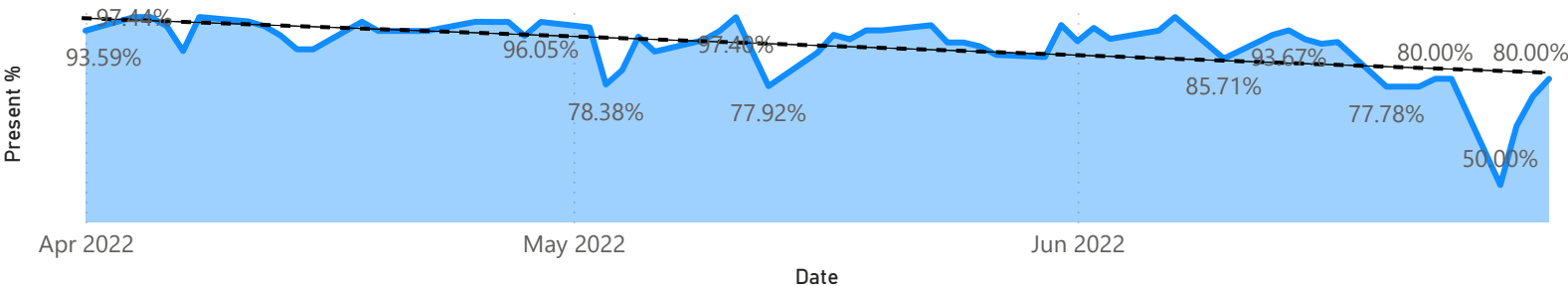
Select all

April 2022

May 2022

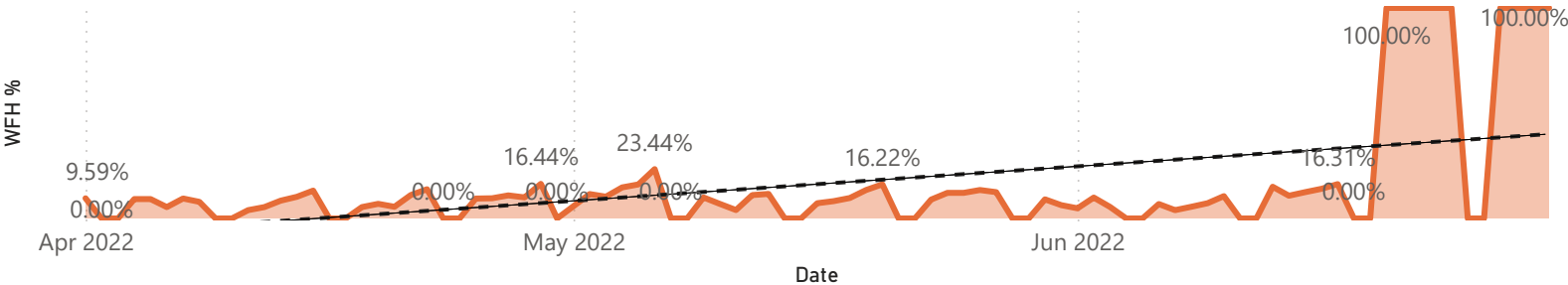
June 2022

Present % by Date



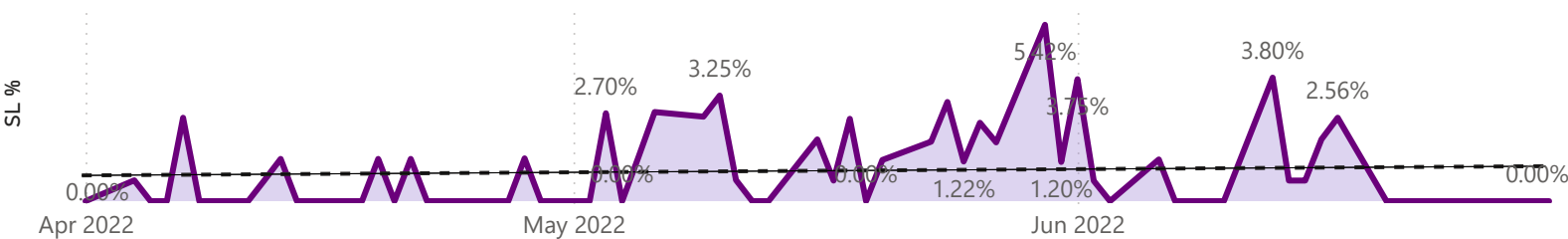
Days	Present %
Sat	0.00%
Sun	0.00%
Fri	90.08%
Thu	90.54%
Wed	91.89%
Mon	92.66%
Total	91.55%

WFH % by Date



Days	WFH %
Fri	13.83%
Thu	12.86%
Mon	10.01%
Wed	9.58%
Tue	9.36%
Sat	0.00%
Total	11.15%

SL % by Date



Days	SL %
Mon	1.59%
Tue	1.20%
Thu	1.03%
Wed	0.92%
Fri	0.69%
Total	1.08%