

Sales and Profit Management Dashboard

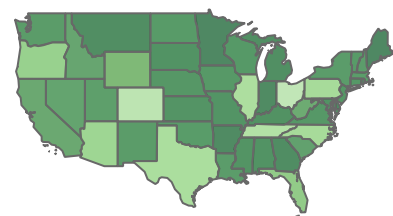
click on a state for more detail

\$484K

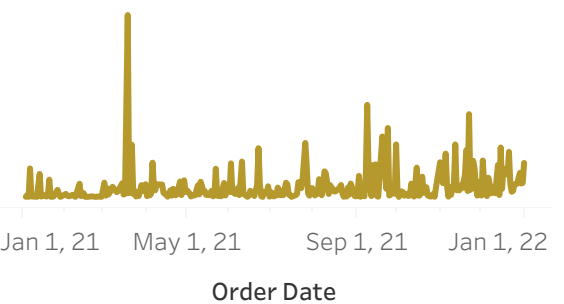
YTD Sales

49,544

YTD Profit



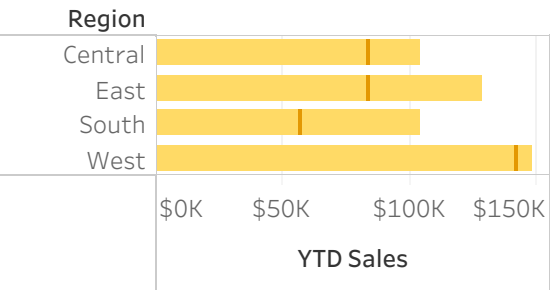
All Sales over Time



All Profit over Time



Compare current to prior YTD sales for All
CYTD sales are the bars and PYTD are the lines.



Compare current to prior YTD profit for All
CYTD profit are the bars and PYTD are the lines

