

SMART GENIE



SMART GENIE

A GATEWAY TO ACCUMULATE DIGITAL ASSETS

<https://smartgenie.io>

AGENDA

INTRODUCTION TO SMART GENIE

INTRODUCTION TO DIGITAL ASSETS

BENEFITS OF ASSETS (WEALTH CREATION)

SMART GENIE

ABOUT

SMART GENIE IS A WEALTH BUILDING PLATFORM

SMART GENIE HELPS TO ACCUMULATE DIGITAL ASSETS

ALL TRANSACTIONS ARE TRANSPARENT AND AUDITABLE IN TRONSCAN

It is only a PLATFORM FACILITATING TRANSACTIONS

<https://smartgenie.io>

SMART GENIE

Understanding ASSETS

LAND AND HOUSE (REAL ESTATE)



SMART GENIE

Understanding ASSETS

GOLD AND SILVER (EASY LIQUIDITY)



SMART GENIE

Understanding ASSETS

SHARES (EXCHANGES NSE / BSE)



SMART GENIE

Understanding ASSETS

DIGITAL ASSETS (CRYPTO CURRENCIES / TOKENS) (EXCHANGES)



Why Crypto Currency?

BTC Price Statistics

Bitcoin Price Today

Bitcoin Price \$39,551.40

Price Change 24h -\$1,027.40
▼ 2.53%

24h Low / 24h High \$39,315.42 / \$40,777.76

Trading Volume 24h \$26,972,554,727.91
▼ 26.08%

Volume / Market Cap 0.03587

Market Dominance 40.78%

Market Rank #1

Bitcoin Market Cap

Market Cap \$751,930,841,049.93
▼ 2.53%Fully Diluted Market Cap \$830,233,219,725.64
▼ 2.54%

Bitcoin Price Yesterday

Yesterday's Low / High \$39,315.42 / \$40,777.76

Yesterday's Open / Close \$40,525.86 / \$39,740.32

Yesterday's Change ▼ 1.94%

Yesterday's Volume \$28,011,716,744.78

Bitcoin Price History

7d Low / 7d High \$38,696.19 / \$42,893.58

30d Low / 30d High \$38,696.19 / \$48,086.84

90d Low / 90d High \$33,184.06 / \$48,086.84

52 Week Low / 52 Week High \$28,893.62 / \$68,789.63

All Time High \$68,789.63
Nov 10, 2021 (5 months ago) ▼ 42.53%

All Time Low \$65.53

Jul 05, 2013 (9 years ago) ▲ 60234.70%

Bitcoin ROI 📈 ▲ 29119.36%

Bitcoin Supply

Circulating Supply 19,019,412 BTC

Total Supply 19,019,412 BTC

Max Supply 21,000,000 BTC

Why Crypto Currency?

ETH Price Statistics

Ethereum Price Today

Ethereum Price \$2,960.41

Price Change 24h

-\$44.10
▼ 1.47%

24h Low / 24h High

\$2,942.36 /
\$3,024.85

Trading Volume 24h

\$16,058,929,307.21
▼ 24.74%

Volume / Market Cap

0.04504

Market Dominance

19.34%

Market Rank

#2

Ethereum Market Cap

Market Cap

\$356,579,998,197.60
▼ 1.39%

Fully Diluted Market Cap

\$356,579,998,197.60
▼ 1.41%

TRON Supply

Circulating Supply

101,634,623,189 TRX

Total Supply

101,634,624,876 TRX

Max Supply

No Data

Yesterday's Open / Close

\$2,964.84

Yesterday's Change

▼ 0.74%

Yesterday's Volume

\$16,782,795,476.79

Ethereum Price History

7d Low / 7d High

\$2,893.91 /
\$3,173.45

30d Low / 30d High

\$2,893.91 /
\$3,573.96

90d Low / 90d High

\$2,172.30 /
\$3,573.96

52 Week Low / 52 Week High

\$1,707.60 /
\$4,891.70

All Time High

\$4,891.70

Nov 16, 2021 (5 months ago)

▼ 39.50%

All Time Low

\$0.4209

Oct 21, 2015 (7 years ago)

▲ 703022.41%

Ethereum ROI ⓘ

▲ 104398.18%

Ethereum Supply

Circulating Supply

120,489,777 ETH

Total Supply

120,489,777 ETH

Max Supply

No Data

Why Crypto Currency?

TRX Price Statistics

TRON Price Today

TRON Price \$0.06826

Price Change 24h

-\$0.0003202
▼ 0.47%

24h Low / 24h High

\$0.06668 /
\$0.06893

Trading Volume 24h

\$1,533,974,852.15
▼ 55.90%

Volume / Market Cap

0.2214

Market Dominance

0.38%

Market Rank

#22

TRON Market Cap

Market Cap

\$6,927,894,787.71
▼ 0.78%

Fully Diluted Market Cap

\$6,927,894,902.75
▼ 0.78%

TRON Price Yesterday

Yesterday's Low / High

\$0.06668 /
\$0.07205

Yesterday's Open / Close

\$0.0714 /
\$0.06679

Yesterday's Change

▼ 6.46%

Yesterday's Volume

\$1,803,457,516.32

TRON Price History

7d Low / 7d High

\$0.0591 /
\$0.07412

30d Low / 30d High

\$0.05798 /
\$0.0793

90d Low / 90d High

\$0.05137 /
\$0.0793

52 Week Low / 52 Week High

\$0.04682 /
\$0.1692

All Time High

\$0.3004

Jan 05, 2018 (4 years ago)

▼ 77.31%

All Time Low

\$0.001091

Sep 15, 2017 (5 years ago)

▲ 6146.42%

TRON ROI ⓘ

▲ 3223.7%

TRON Supply

Circulating Supply

101,634,623,189 TRX

Total Supply

101,634,624,876 TRX

Max Supply

No Data

Why Crypto Currency?

Bit Coin

All Time High	\$68,789.63
Nov 10, 2021 (5 months ago)	▼ 42.53%
All Time Low	\$65.53
Jul 05, 2013 (9 years ago)	▲ 60234.70%
Bitcoin ROI ⓘ	▲ 29119.36%

Ethereum

All Time High	\$4,891.70
Nov 16, 2021 (5 months ago)	▼ 39.50%
All Time Low	\$0.4209
Oct 21, 2015 (7 years ago)	▲ 703022.41%
Ethereum ROI ⓘ	▲ 104398.18%

Tron

All Time High	\$0.3004
Jan 05, 2018 (4 years ago)	▼ 77.31%
All Time Low	\$0.001091
Sep 15, 2017 (5 years ago)	▲ 8146.42%
TRON ROI ⓘ	▲ 3223.7%

Is Cryptocurrency Legal ?

**FEB 2022 - A Mile Stone in
Indian Crypto Currency Market**

**HONOURABLE FINANCE MINISTER
ANNOUNCED 30 % TAX ON CRYPTO ASSETS**

CRYPTOCURRENCY IS NOW LEGAL

What makes Crypto Special

Cryptocurrency is backed up by Technology

Technology is Block Chain

Block Chain is a Decentralized Ledger

No Counterfiet or Double Spend


Cannot be Manipulated by anyone.

Eliminate Intermediaries – Facilitating Better Business



Block chain

Manual Ledger – Centralized Control



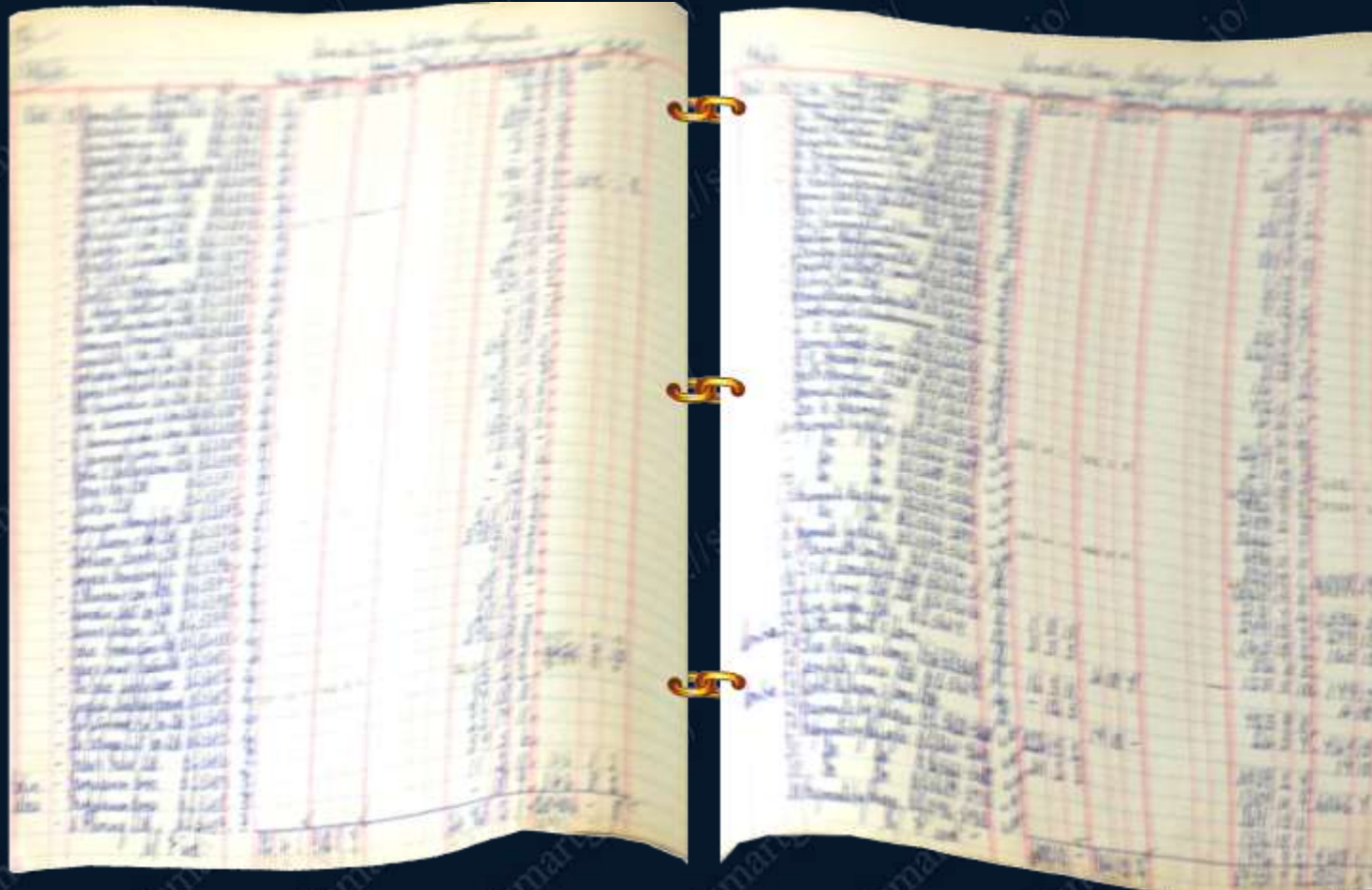
Block chain

Block Chain Ledger – De-centralized Control



Page 1

Block 1



Page 2

Block 2

Block chain

Block Chain Ledger – De-centralized Control



Page 1

Page 2

Page 3

Page 4 & On & On & On..

Block 1

Block 2

Block 3

Block 4 & On & On & On..

Smart Contract

The same when it operates on Block Chain,
It is called as Smart Contract.
Hence Smart Contract are Immutable.



A Contract is an Agreement
between
2 Individual's
or
2 Organisation with
Pre-Defined Conditions
which are non-negotiable.



What is TRON Block Chain?

TRON is the Largest Decentralized BlockChain.

Creator - Justin Sun

Launched in 2018

TRON native cryptocurrency - **TRON (TRX).**

Send to Anyone Anywhere in the World Instantly.

TRON is not controlled by any government / Company -

It is **DECENTRALIZED...**

SMART GENIE

SMART GENIE

IS A DECENTRALIZED SMART CONTRACT

OPERATES ON TRON BLOCK CHAIN

TRON BLOCK CHAIN PROTOCOL CONTROLS SMART GENIE

ALL OPERATIONS TAKES PLACE IN TRON VIRTUAL MACHINE



SMART GENIE

ROLE of SMART GENIE

PLATFORM TO EDUCATE ABOUT BLOCK CHAIN

BRING AWARENESS ABOUT CRYPTOCURRENCIES AND TOKEN

EDUCATE HOW TO TRADE IN CRYPTO EXCHANGES

How to Join SMART GENIE

Download TronLink Pro from Playstore or Appstore

Register with Crypto Exchanges to Buy Tron Crypto Currency

Fund the Tronlink Pro with 300 Trx + Tron Blockchain Transaction Fee

SMART GENIE

Steps to Follow

Purchase Contract 1 to Register

with 300 trx (Rs. 2000 – Rs. 3000)

Learn, Teach & Earn

Introduce & Support

Earn 87,33,000 every 122 Days.

<https://smartgenie.io>



No Single Owner /
Single Admin

SMART GENIE



No Plan only “CONTRACT”

100 % Online / 100 % Payout

Understanding SMART GENIE Contracts

Total number of Contracts === 10 Contracts

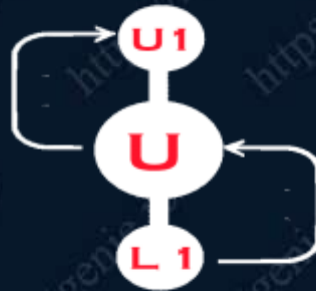
Total Number Of Paying Levels === 5 Levels

Total Number of Cycles === 2 Cycles

Understanding SMART GENIE Contracts

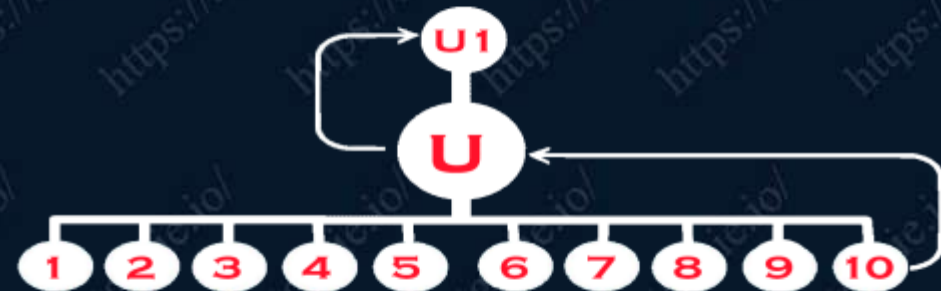
Contract 1

Register by Paying 1 Level Up
Get Paid from 1 Level Down



Example

Pay 300 Trx once to Register
Get Paid 10 X 300 Trx



Understanding SMART GENIE Contracts

Cycle 1

Contract 1

Register by Paying 1 Level Up
Get Paid from 1 Level Down

Contract 2

Upgrade by Paying 2 Level Up
Get Paid from 2 Level Down

Contract 3

Upgrade by Paying 3 Level Up
Get Paid from 3 Level Down

Contract 4

Upgrade by Paying 4 Level Up
Get Paid from 4 Level Down

Contract 5

Upgrade by Paying 5 Level Up
Get Paid from 5 Level Down

SMART GENIE

Understanding SMART GENIE Contracts

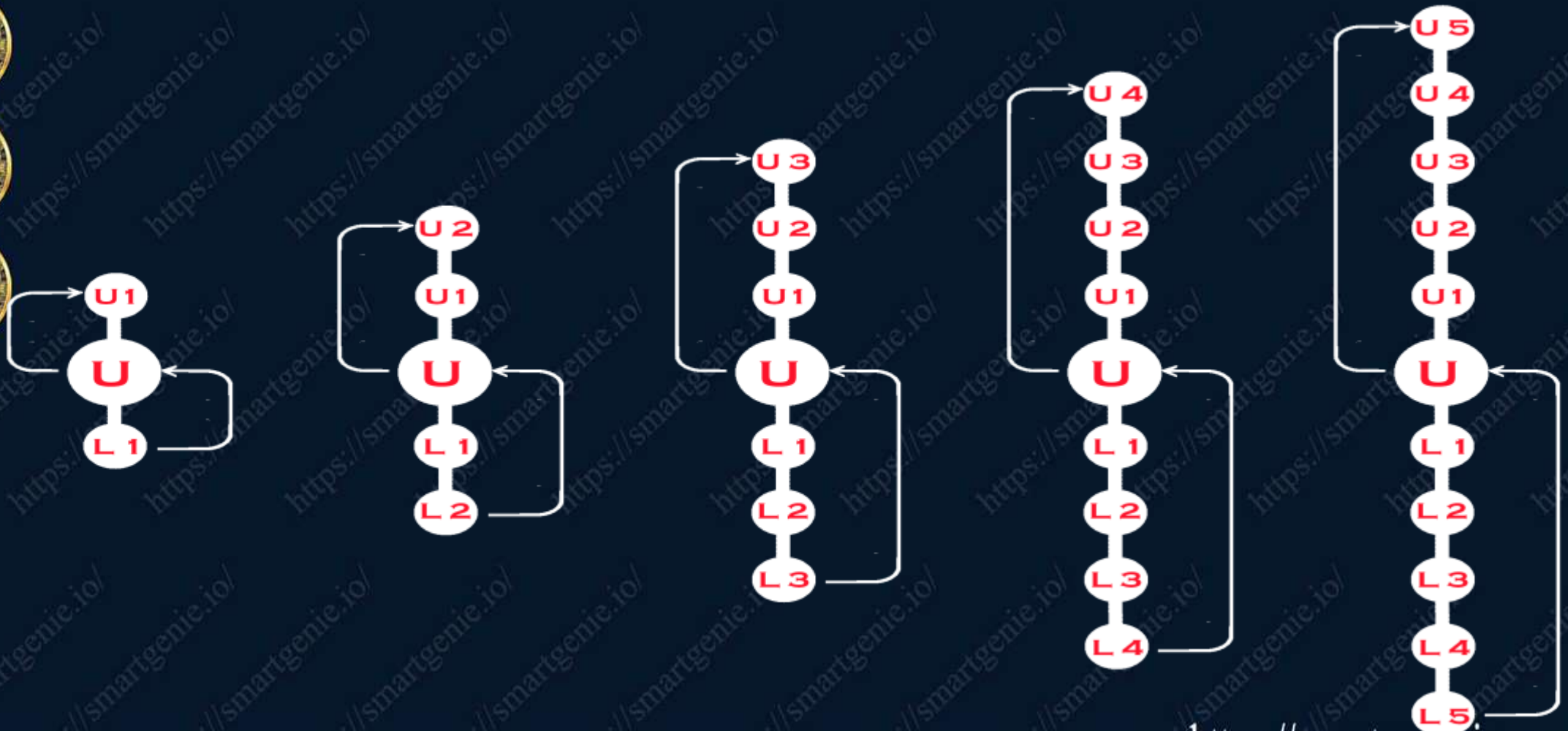
Contract 1
300 Trx

Contract 2
600 Trx

Contract 3
1250 Trx

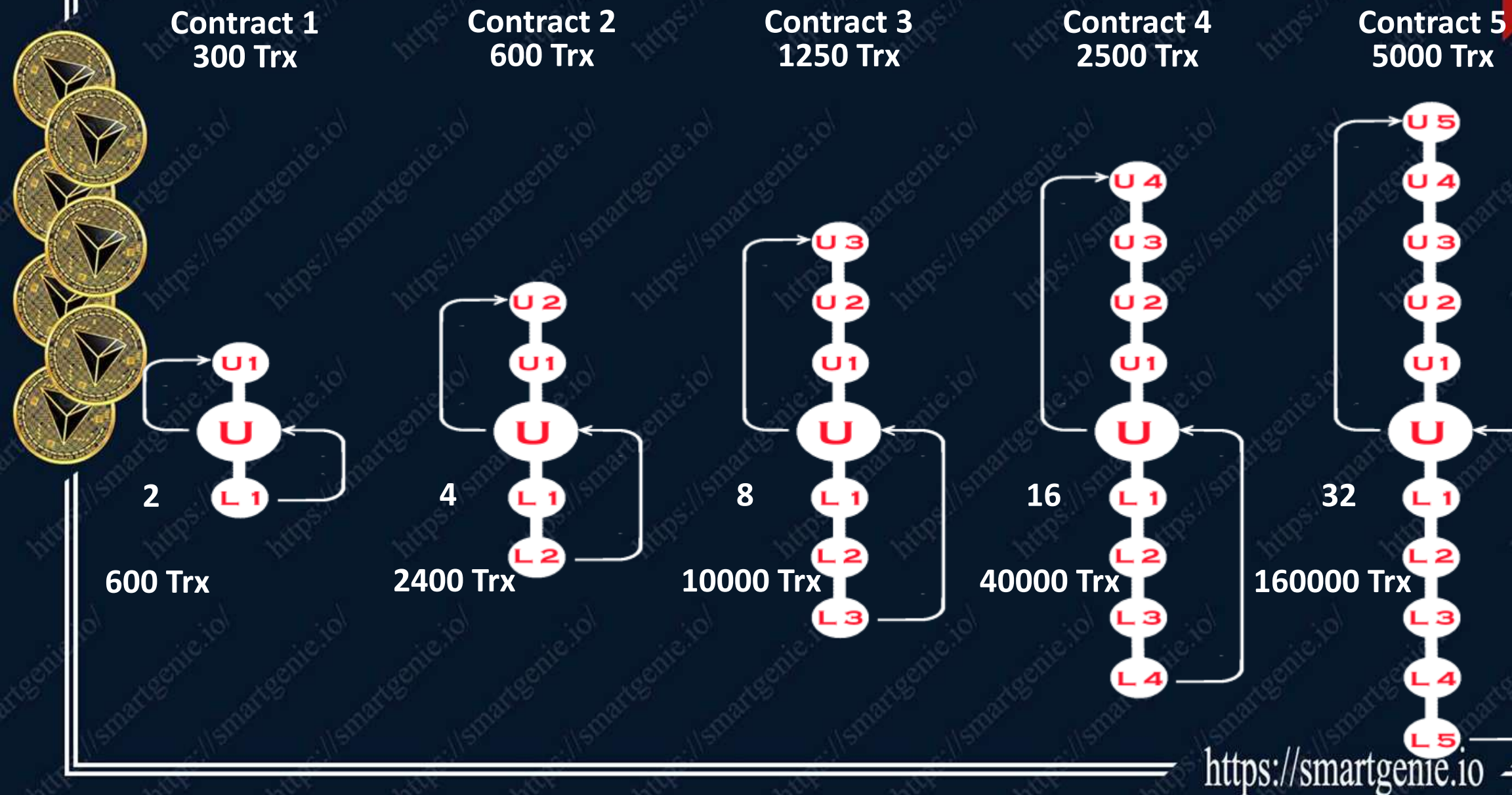
Contract 4
2500 Trx

Contract 5
5000 Trx



SMART GENIE

Example 2 Matrix (Potentiality)



SMART GENIE

SMART GENIE

You can accumulate 2,13,000 Trx in the 1st Cycle

You can accumulate 85,20,000 Trx in the 2nd Cycle

You Effort and Time Well Rewarded with Tron Block Chain

A Protocol Controlled Platform .

SMART GENIE

Welcome to the World Of Crypto

Thank you!