

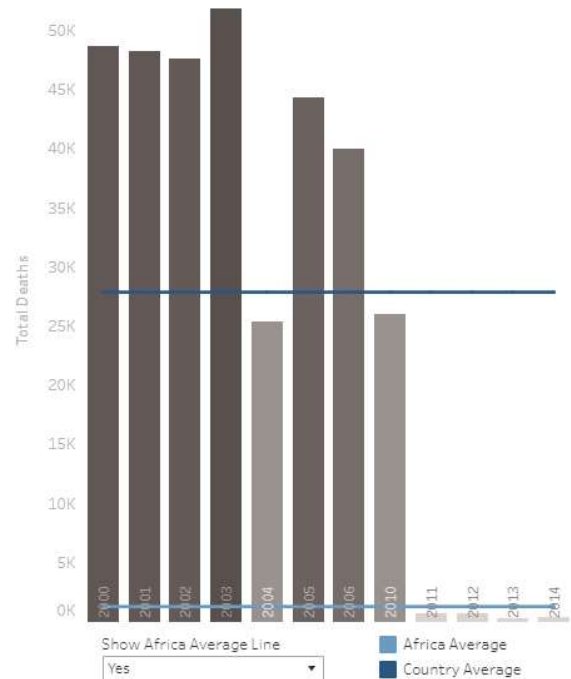
Malaria Deaths in Africa: 2000-2014

Which countries are most affected?



Darker shading marks a higher number of deaths caused by Malaria. Select a country on the map to explore how the number of malaria deaths have changed over time.

How have the number of malaria deaths changed over time in Kenya?



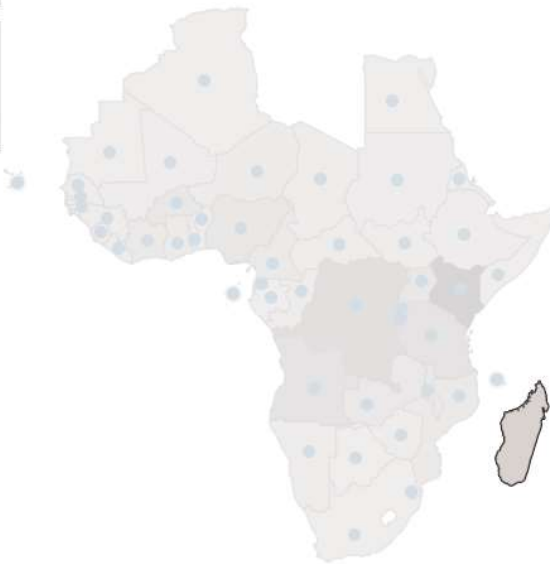
Malaria deaths are easily preventable. Help today: <https://www.malariainomore.org.uk/>

The number of malaria-related deaths in Kenya peaked in 2003 at nearly 50,000. This year marked both the peak of malaria in both the country of Kenya's malaria-related deaths as well as the continent of Africa as a whole. From 2000-2002 the number of deaths by malaria had a range between 45,000

to 50,000. There was a significant decrease in 2004 when numbers went down to around 23,000 and between 2011-2014 levels were under 1,000 per year.

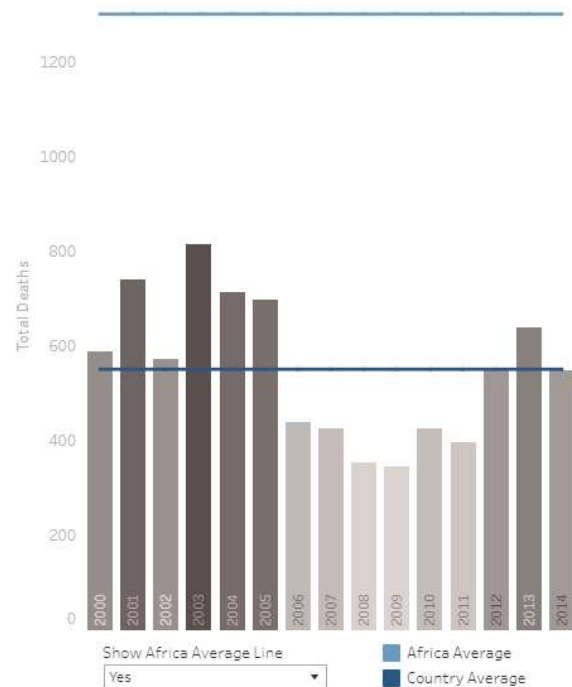
Malaria Deaths in Africa: 2000-2014

Which countries are most affected?



Darker shading marks a higher number of deaths caused by Malaria. Select a country on the map to explore how the number of malaria deaths have changed over time.

How have the number of malaria deaths changed over time in **Madagascar**?

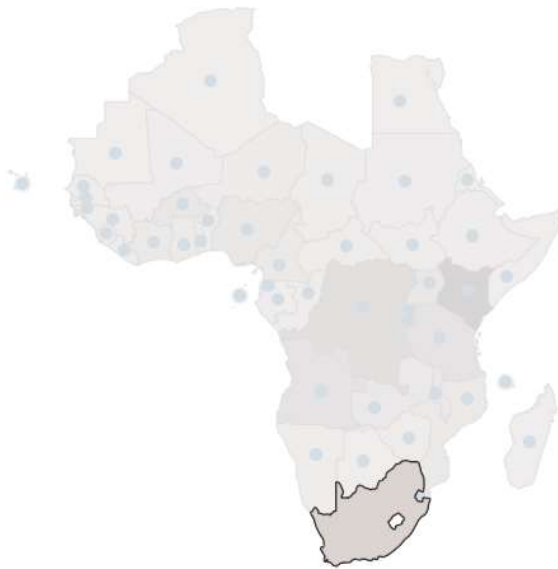


Malaria deaths are easily preventable. Help today: <https://www.malerialanomore.org.uk/>

The years 2000-2005 show a consistent pattern of malaria-related deaths at 550-800 per year. There was a decrease of nearly half between 2008-2009 as shown on above graph, with averages of under 400 deaths per year. The numbers then increased from 2012-2013 to 550 per year.

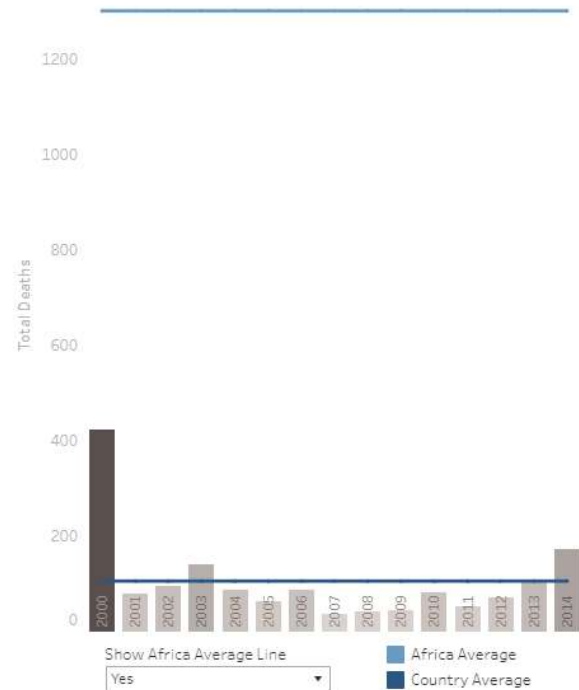
Malaria Deaths in Africa: 2000-2014

Which countries are most affected?



Darker shading marks a higher number of deaths caused by Malaria. Select a country on the map to explore how the number of malaria deaths have changed over time.

How have the number of malaria deaths changed over time in **South Africa**?



Malaria deaths are easily preventable. Help today: <https://www.malarienomore.org.uk/>

South Africa had its highest malaria-related deaths in 2000 with an average of 400 per year. As shown on the graph, the number of deaths per year decreased by more than half from 2001-2014, with 2014 being the second highest average number of deaths at nearly 150 per year. The lowest number of deaths per year from malaria was 2007-2009 at 100 or less per year