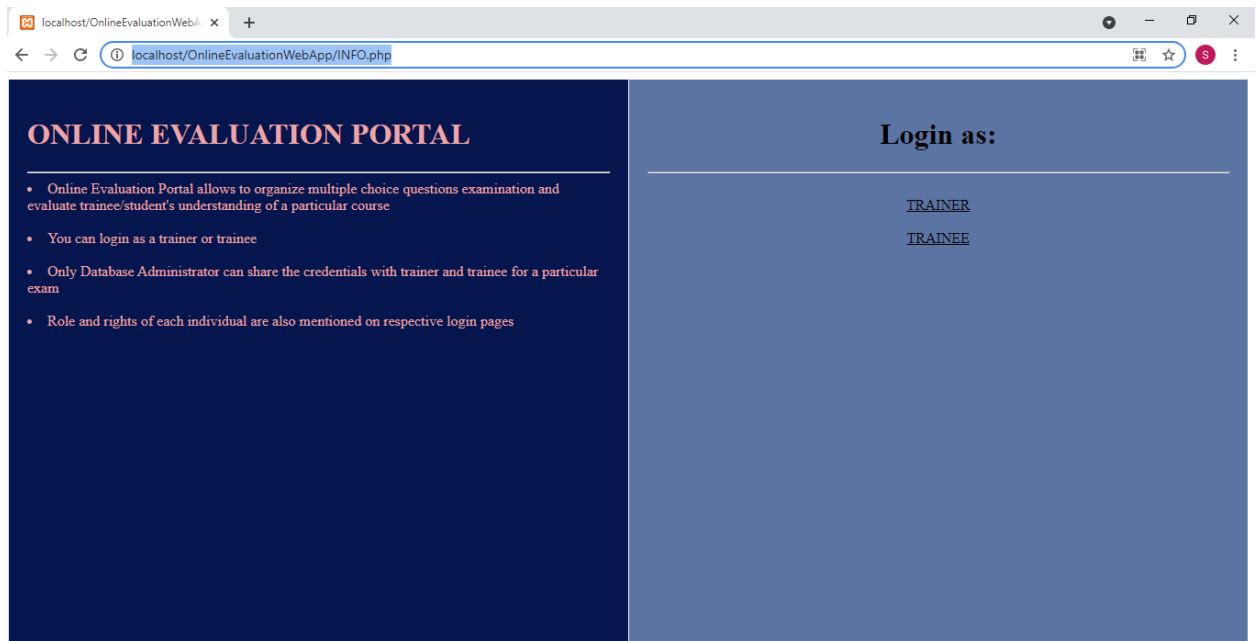


Project Title	Online Evaluation Portal
Prepared By	Sonam Matani

Description: Online Evaluation Portal is a php web application designed for managing the quiz examination and for availing the automatic evaluation of the tests performed.

Functional Description:

1. After the setup , browse- <http://localhost/OnlineEvaluationWebApp/INFO.php>



LHS gives the introduction about the application

RHS allows users to login with the authorization granted

2. Click on **Trainer** on the RHS
3. LHS describes the rights of a trainer

RHS is a login form for a trainer

Enter the credentials and Click on **login**:

localhost/OnlineEvaluationWebApp/trainer/trainer_login.php

Roles of a Trainer

- As a trainer you can design the test paper
- Trainer needs to share the test name and the credentials for them to appear the test
- Trainers can request the database administrator to arrange the credentials for a particular test and the trainees

TRAINER

Username :

Password :

4. LHS explains the action to be performed on the RHS form

localhost/OnlineEvaluationWebApp/trainer/EnterNumber.php

Action

- Enter the count of questions for the test
- Enter the name of the test
- Select a unique name for the test. This test name must be shared with the students.
- Then click on Input Questions

Test Details

[Logout](#)

ENTER THE NUMBER OF QUESTIONS :

ENTER THE NAME OF THE TEST :

5. Enter the count and number of questions for the quiz and click on **Input Questions:**

localhost/OnlineEvaluationWebApp/trainer/EnterNumber.php

Action

- Enter the count of questions for the test
- Enter the name of the test
- Select a unique name for the test. This test name must be shared with the students.
- Then click on Input Questions

Test Details

ENTER THE NUMBER OF QUESTIONS : 2

ENTER THE NAME OF THE TEST : Science

INPUT QUESTIONS

Logout

6. Enter the questions and options and the correct answer in the respective fields:

localhost/OnlineEvaluationWebApp/trainer/EnterQuesAns.php

Test Name : Science

Question No. 1

QUES_NO

QUESTION Which one is the best for the health?

OPTION1 Boiled seeds

OPTION2 Roasted seeds

OPTION3 Wet Swollen Seeds

OPTION4 Sprouted Seeds

OPTION5 None

CORRECT_ANSWER Sprouted Seeds

localhost/OnlineEvaluationWebApp/trainer/EnterQuesAns.php

CORRECT_ANSWER Sprouted Seeds

Question No. 2

QUES_NO

QUESTION Human Beings are

OPTION1 Herbivores

OPTION2 Carnivores

OPTION3 Omnivores

OPTION4 Decomposers

OPTION5 None

CORRECT_ANSWER Carnivores

SAVE

Click on **SAVE**.

- Click on **PREVIEW** to check the test created

localhost/OnlineEvaluationWebApp/trainer/SaveRecord.php

CORRECT_ANSWER Sprouted Seeds

Question No. 2

QUES_NO

QUESTION Human Beings are

OPTION1 Herbivores

OPTION2 Carnivores

OPTION3 Omnivores

OPTION4 Decomposers

OPTION5 None

CORRECT_ANSWER Carnivores

SAVE

- Click **DONE** once review is done

QUESTION 1 :
Which one is the best for the health?

☐ A. Boiled seeds
☐ B. Roasted seeds
☐ C. Wet Swollen Seeds
☐ D. Sprouted Seeds
☐ E. None

QUESTION 2 :
Human Beings are

☐ A. Herbivores
☐ B. Carnivores
☐ C. Omnivores
☐ D. Decomposers
☐ E. None

DONE

Logout

9. Do take the note of the test name in step 5.

YOUR TEST PAPER IS READY PROVIDE THE TEST NAME TO THE TRAINEES TO CONDUCT THE TEST

Logout

You can now logout by clicking on Logout on the extreme right.

10. Click on **Trainee** to attempt the quiz

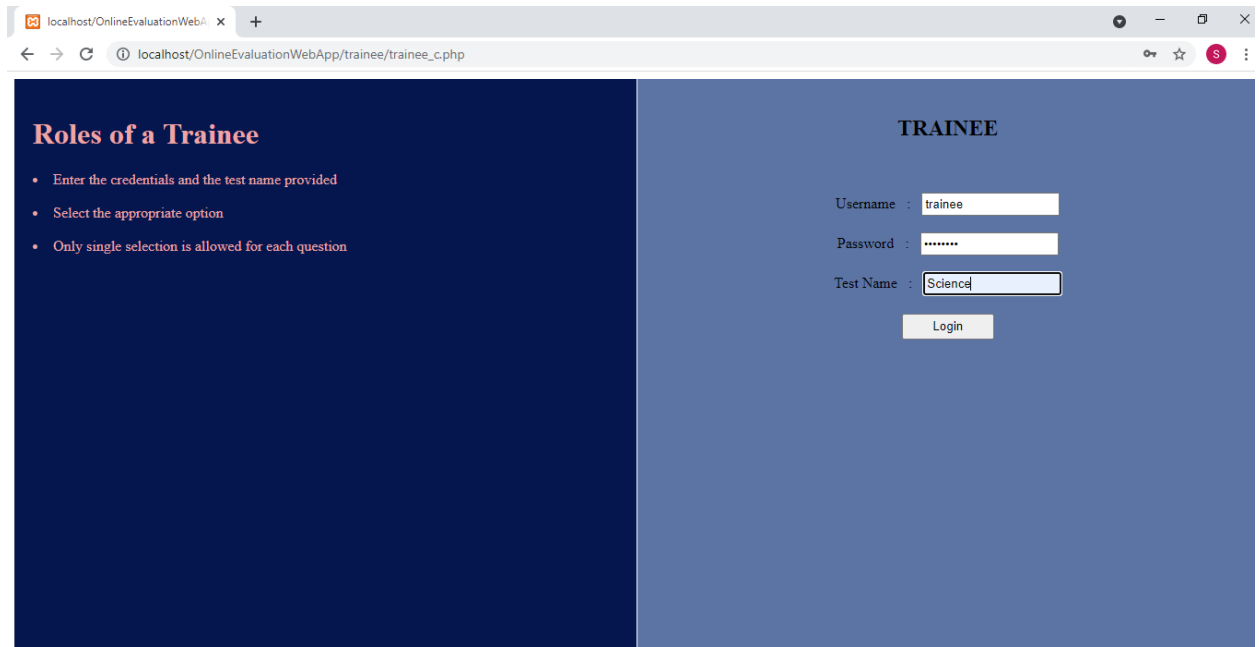
ONLINE EVALUATION PORTAL

- Online Evaluation Portal allows to organize multiple choice questions examination and evaluate trainee/student's understanding of a particular course
- You can login as a trainer or trainee
- Only Database Administrator can share the credentials with trainer and trainee for a particular exam
- Role and rights of each individual are also mentioned on respective login pages

Login as:

[TRAINER](#)
[TRAINEE](#)

11. LHS describes the actions that trainee can perform
 RHS has the login form for a particular test



The screenshot shows a web browser window with the URL `localhost/OnlineEvaluationWebApp/trainee/trainee_c.php`. The page is divided into two main sections. The left section, titled "Roles of a Trainee", has a dark blue background and contains three bullet points: "Enter the credentials and the test name provided", "Select the appropriate option", and "Only single selection is allowed for each question". The right section, titled "TRAINEE", has a lighter blue background and contains a login form with the following fields: "Username" (containing "trainee"), "Password" (containing "*****"), and "Test Name" (containing "Science"). Below these fields is a "Login" button.

Enter the required details and click on **Login**.

12. Click on **START TEST**



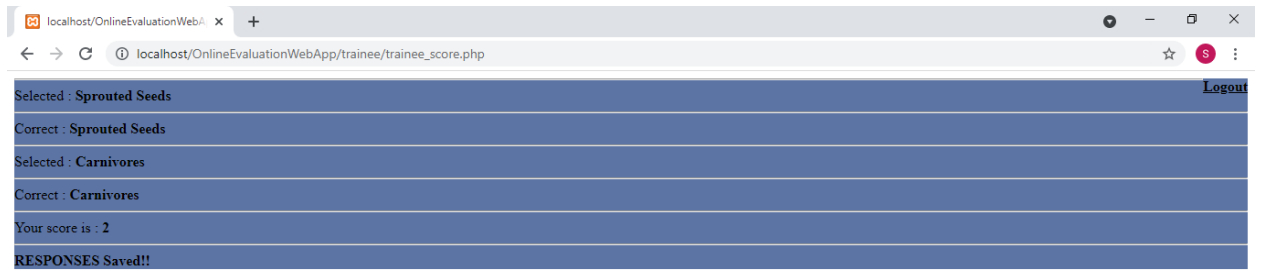
The screenshot shows a web browser window with the URL `localhost/OnlineEvaluationWebApp/trainee/verifytrainee_c.php`. The page has a dark blue header bar. On the left, there is a link "CLICK HERE TO START THE TEST Science". In the center, there is a green button labeled "START TEST". On the right, there is a "Logout" link.

13. Attempt the quiz and click on **SUBMIT TEST**



The screenshot shows a web browser window with the URL `localhost/OnlineEvaluationWebApp/trainee/Trainee_test_paper.php`. The page has a light orange background. It contains two questions. "QUESTION 1 :" asks "Which one is the best for the health?" and lists five options: "A. Boiled seeds", "B. Roasted seeds", "C. Wet Swollen Seeds", "D. Sprouted Seeds", and "E. None". "QUESTION 2 :" asks "Human Beings are" and lists five options: "A. Herbivores", "B. Carnivores", "C. Omnivores", "D. Decomposers", and "E. None". At the bottom left, there is a green button labeled "SUBMIT TEST". At the top right, there is a "Logout" link.

14. You'll see the result with the selected and the correct response:



15. Logout