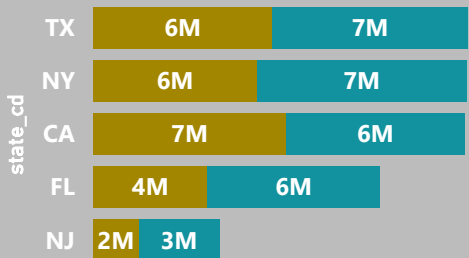
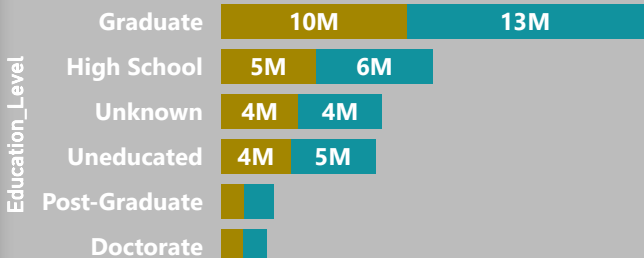


# Credit Card Customer Report

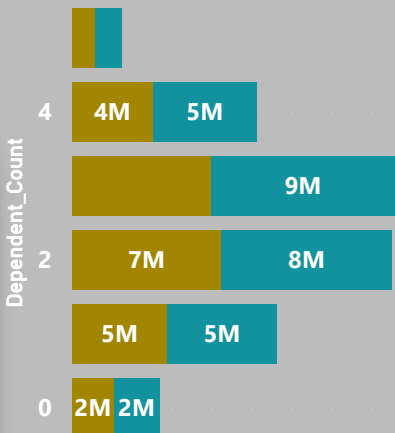
Revenue by State



Revenue by Education



Revenue by Dependent Count



Total Interest

8M

CSS

3.19

Income

588M

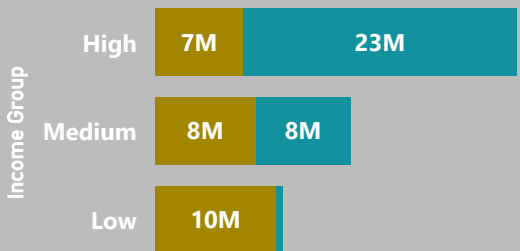
Revenue

57M

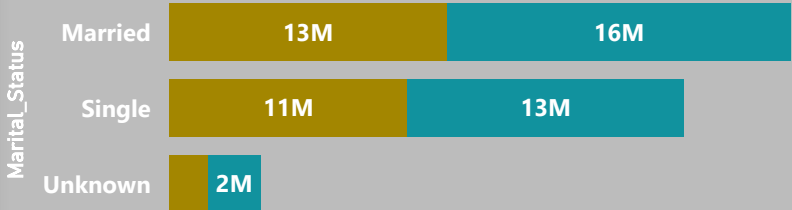
Week\_Start\_Date

All

Revenue by Income Group



Revenue by Marital Status



M

31M

F

26M

Q4

806.45M

Q3

734.04M

Q2

715.38M

Q1

710.63M

Swipe

Online

Chip

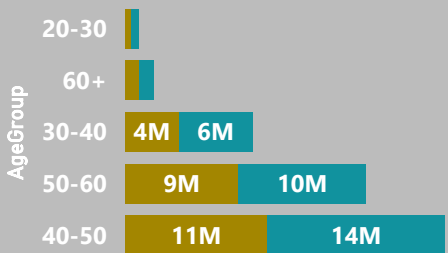
Gold

Silver

Blue

Platinum

Revenue by Age Group



Customer_Job	Revenue	Interest_Earned	Sum of Income
Blue-collar	7040606	967,751.42	73516911
Businessman	17697472	2,584,604.01	190350431
Govt	8335534	1,182,230.84	90834727
Retirees	4617448	641,692.22	49619308
Selfemployeed	8542826	1,141,510.40	77659931
White-collar	10283124	1,464,690.92	105618475
Total	56517011	7,982,479.81	587599783

Revenue by Week

