

Credit Card Transaction Report

Total Revenue

55M

Total Interest

7.8M

Transaction Amount

45M

Transaction Count

656K

Card_Category	Revenue	Sum of Interest_Earned	Sum of Annual_Fees
Blue	46139398	64,95,887.74	2685635
Gold	2454072	3,73,784.16	56210
Platinum	1135608	1,61,629.05	20665
Silver	5586332	8,12,081.28	187505
Total	55315410	78,43,382.23	2950015

Q4

Q3

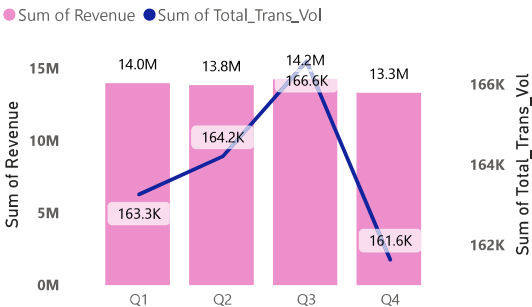
Q2

Q1

Week_Start_Date

All

Qtr Revenue And Total Trans Count



F

M

Med

Low

High

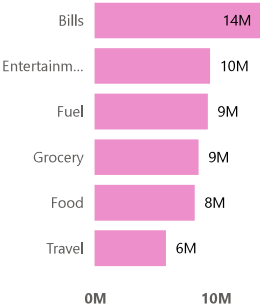
Silver

Gold

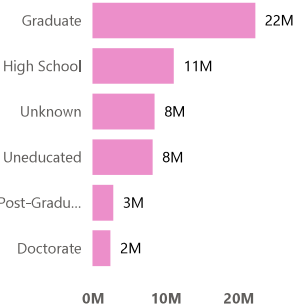
Blue

Platinum

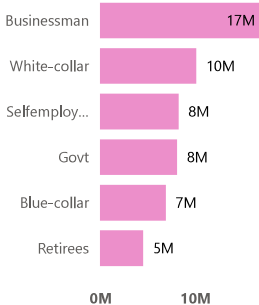
Revenue by Expenditure Type



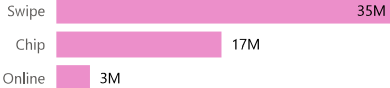
Revenue by Education_Level



Revenue by Customer_Job



Revenue by Use Chip



Revenue by Card_Category



