

# ECOMMERCE SALES DASHBOARD BY SONU M

438K

Sum of Amount

5615

Sum of Quantity

37K

Sum of Profit

121K

Sum of AOV

State Selection

All

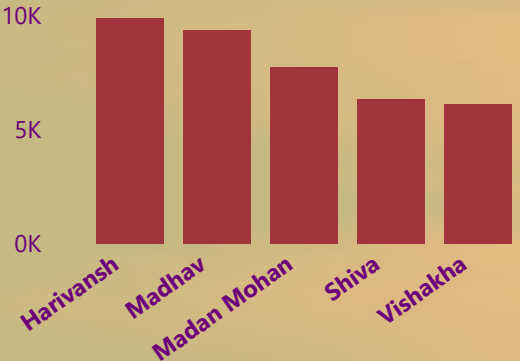
Qtr 1

Qtr 2

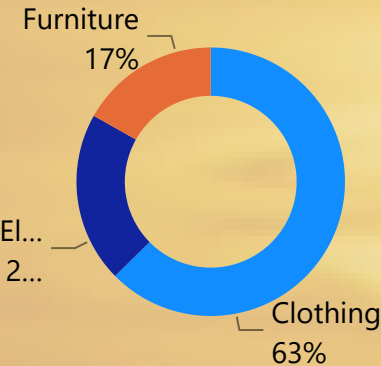
Qtr 3

Qtr 4


TOP CUSTOMERS



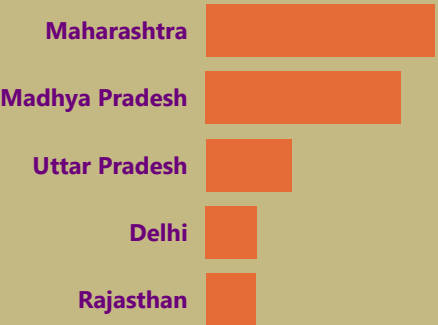
Quantity by Category



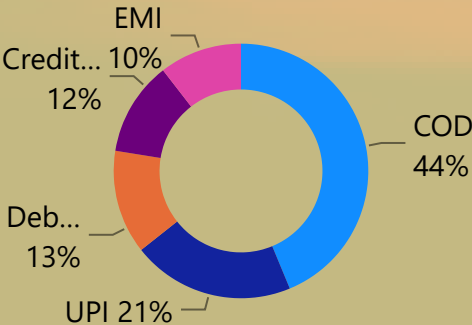
Profit by Month



TOP STATES



Quantity by Payment Mode



Profit by Sub-Category

