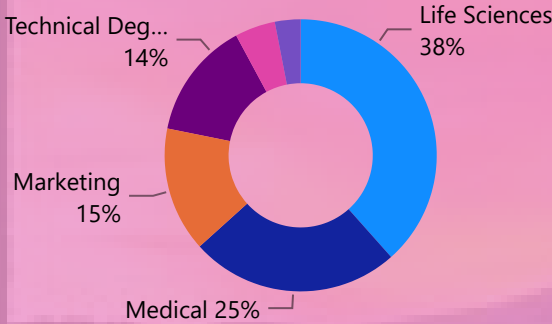
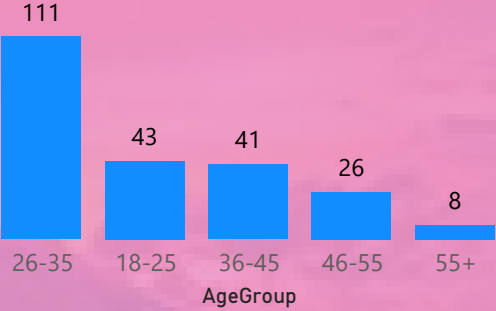


HR ANALYTICS DASHBOARD BY SONU M

Attrition by EducationField



Attrition by Age



Department: All

Human Resources

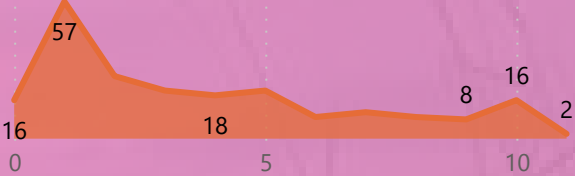
Research & Development

Sales

Attrition by Gender



Attrition by Years



Average Salary

6.5K

Average Age

36.93

Attrition

229

Count of Employee

1413

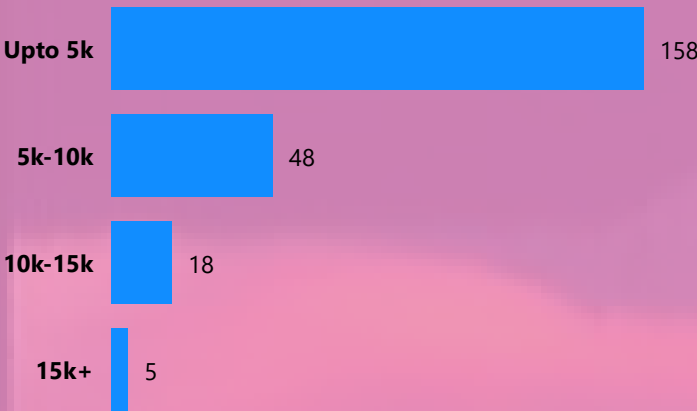
Attrition rate

16.2%

Average Years

7.04

Attrition by Salary



JobRole	1	2	3	4	Total
Healthcare Representative	2	2	1	4	9
Human Resources	5	2	3	2	12
Laboratory Technician	18	8	21	13	60
Manager	1	2	1	1	5
Manufacturing Director	2	2	3	2	9
Research Director	0	1	1	0	2
Research Scientist	11	10	14	9	44
Sales Executive	16	9	18	12	55
Sales Representative	7	10	9	7	33
Total	62	46	71	50	229

Attrition by Job Role

