

US Pollution

Overview

Carbon Monoxide
(CO)

Ozone (O3)

Sulphur Dioxide
(SO2)

Nitrogen Dioxide
(NO2)

County Code County

1 Ada

1 Adair

1 Adams

1 Alameda

510 Alexandria City

3 Allegheny

3 Anoka

3 Aroostook

9 Athens

2 BAJA CALIFORNIA

5 Baltimore

7 Beaver

11 Berks

1 Bernalillo

29 Bexar

13 Blair

9 Blount

Carbon Monoxide (CO)

Nitrogen Dioxide(NO2)

Sulphur Dioxide (SO2)

Ozone (O3)

Year

Select all

2000

2001

2002

2003

City

All

County

All

Number Of
Site

110

State

Select all

Alabama

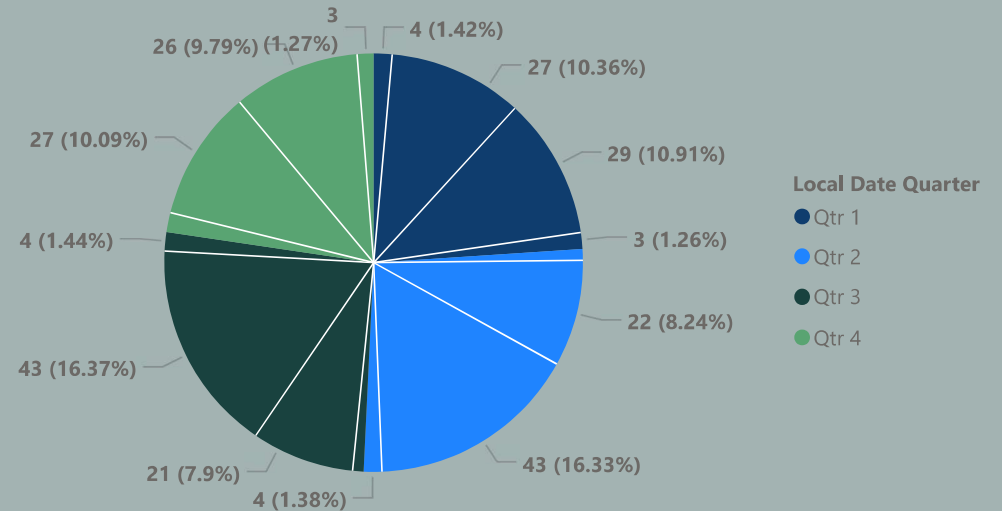
Alaska

Arizona

Arkansas

California

Quarter-wise bifurcation of all 4 pollutants



Top 10 states with highest CO pollutant

State	Max of CO AQI
New Jersey	56
Kansas	57
District Of Columbia	58
Arizona	59
Louisiana	62
New Hampshire	64
Texas	65
Missouri	72
Country Of Mexico	150
California	201

Highest CO Pollutant County

Imperial

CO units

Parts per million

1st maximum value of CO

19.90

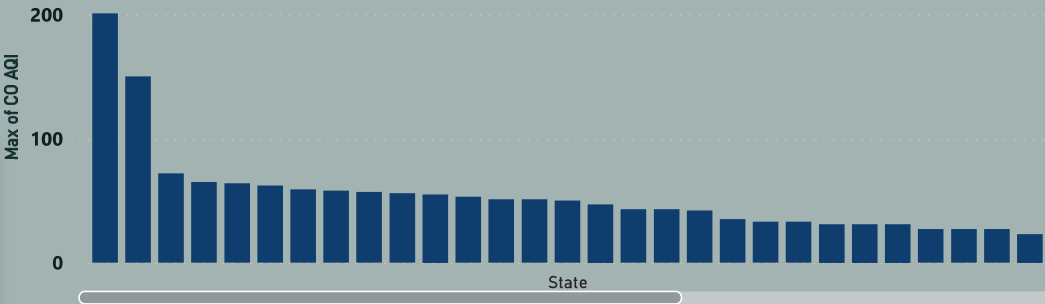
1st maximum hour CO

23

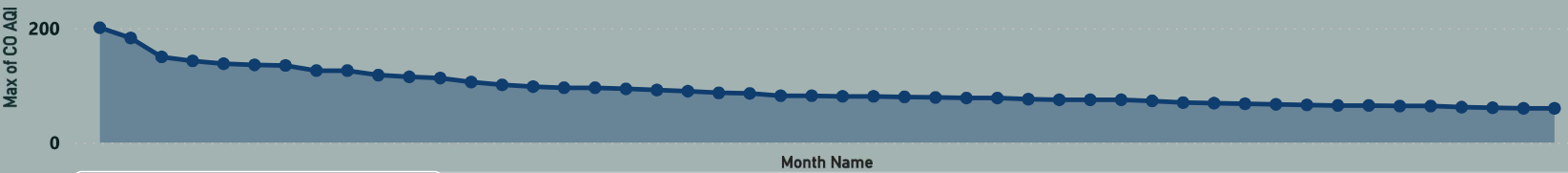
Highest CO pollutant City

Arden-Arcade

Max of CO AQI by State



Max of CO AQI by Year and Month Name



State Code CO AQI

80	0
80	1
80	2
80	3
80	5
80	6
80	7
80	8
80	9
80	10
80	11
80	13
80	14
80	15
80	16
80	17
80	18
80	19
80	20
80	22
80	23

Top 10 States with highest O3 pollutant

State	Max of O3 AQI
California	218
Country Of Mexico	211
District Of Columbia	206
Missouri	201
New Jersey	203
New York	206
North Carolina	205
Pennsylvania	207
Texas	206
Virginia	202

O3 Unit

Parts per million

1st maximum value for O3

0.14

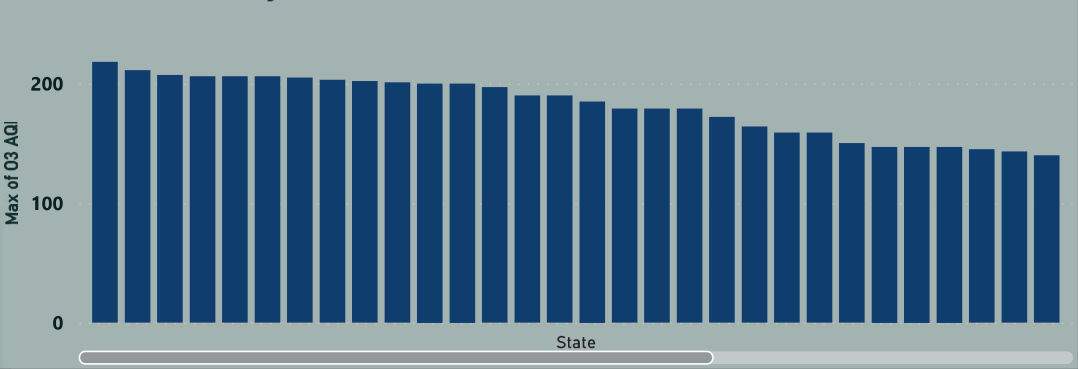
1st maximum hour for O3

23

Highest O3 pollutant City

Arden-Arcade


Max of O3 AQI by State



Highest O3 pollutant County

Los Angeles

Max of O3 AQI by Year and Month Name



State Code O3 AQI

1	0
2	0
6	0
8	0
9	0
17	0
18	0
20	0
24	0
25	0
29	0
33	0
34	0
36	0
40	0
41	0
42	0
48	0
49	0
51	0
80	0

Top 10 States with highest SO2 pollutant

State	Max of SO2 AQI
Illinois	200
Oklahoma	200
Pennsylvania	195
Colorado	176
New York	176
Texas	172
Indiana	161
Michigan	161
Ohio	161
California	153

Highest SO2 pollutant county

Cherokee

S02 Unit

Parts per billion

1st maximum value of S02

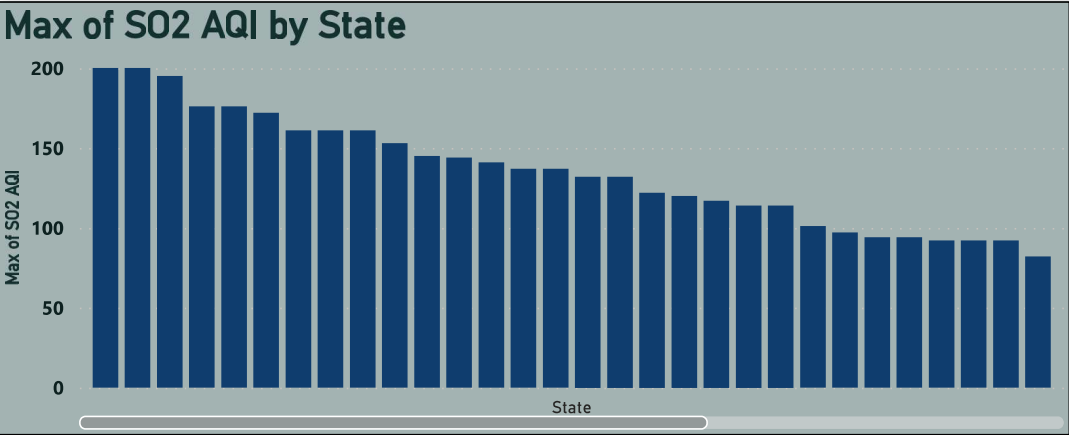
351.00

1st maximum hour of S02

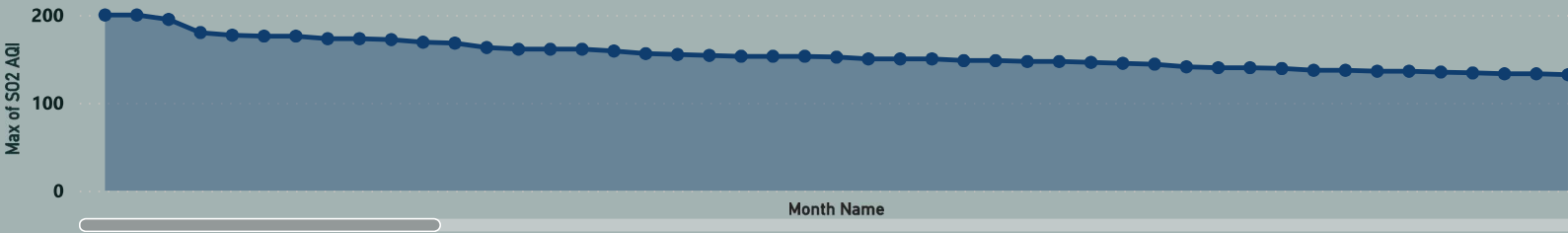
23

Highest S02 pollutant city

East Saint Louis



Maximum S02 AQI each Year



State Code	SO2 AQI
80	0
80	1
80	3
80	4
80	6
80	7
80	9
80	10
80	11
80	13
80	14
80	16
80	17
80	19
80	20
80	21
80	23
80	24
80	26
80	27
80	29

Top 10 States with highest NO2 pollutant

State	Max of NO2 AQI
Arizona	132
California	131
Colorado	114
Country Of Mexico	115
District Of Columbia	109
Florida	109
Louisiana	111
Michigan	128
New York	109
Pennsylvania	117
Texas	111

Highest NO2 Pollutant City

Scottsdale

Max of NO2 AQI by Year and Month



NO2 Unit

Parts per billion

1st maximim Value of NO2

267

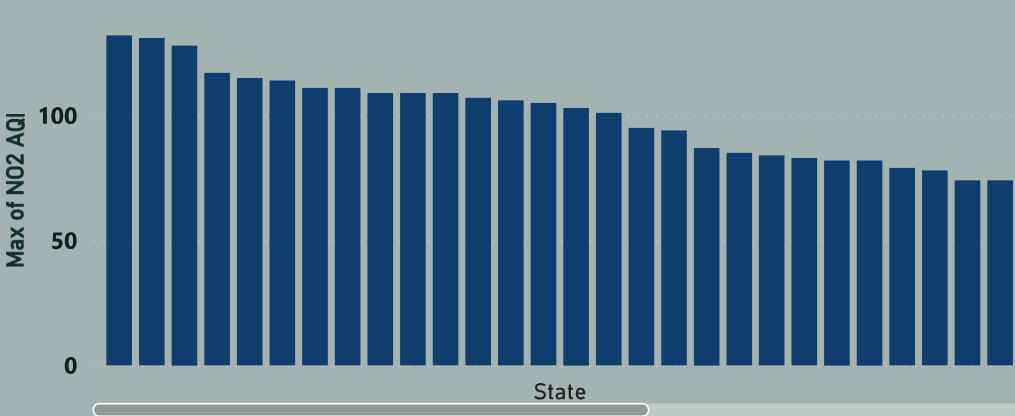
1st maximum Hour of NO2

23

Highest NO2 Pollutant County

Los Angeles

Max of NO2 AQI by State



State Code NO2 AQI

80	3
80	4
80	5
80	6
80	7
80	8
80	9
80	10
80	11
80	12
80	13
80	14
80	15
80	16
80	17
80	18
80	19
80	20
80	21
80	22
80	23