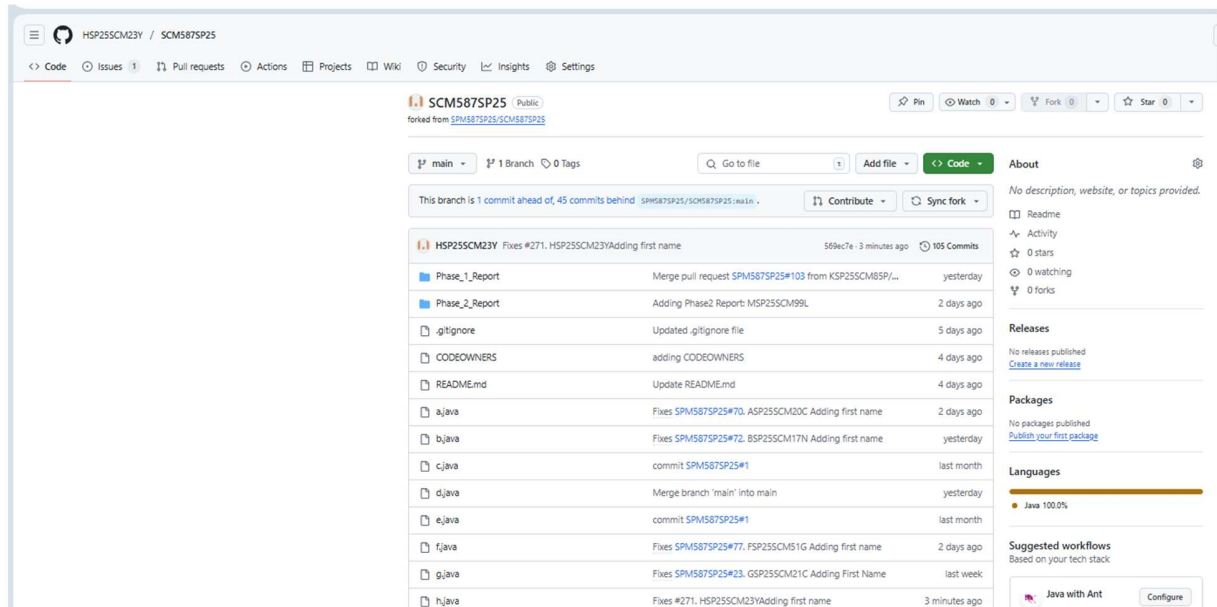
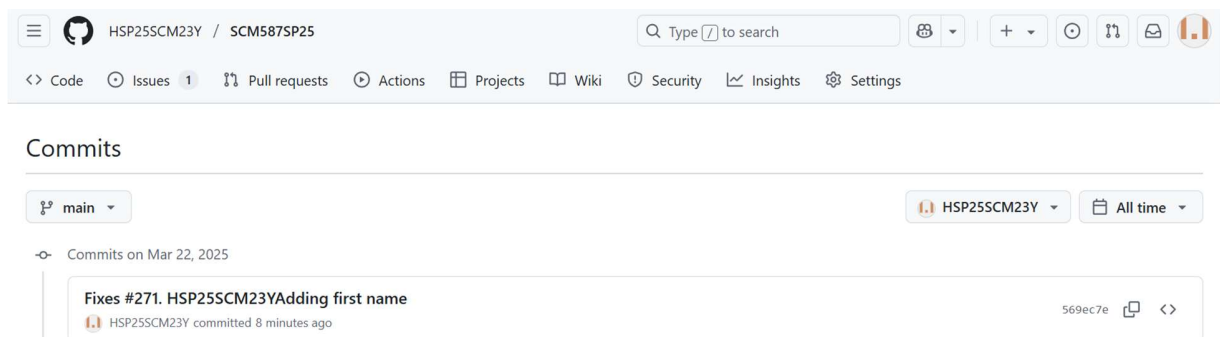


1. Login to your GitHub account and open the repository that you have committed to. Click on the commits Tab.




2. You will get the following page. You should take a screenshot of the below page. Click on the commit that you have just made to expand it.



3. This will expand and show you the individual commit. You must take a screenshot of this page as well.

Commit 569ec7e

 Browse files

 HSP25SCM23Y committed 9 minutes ago


Fixes #271. HSP25SCM23YAdding first name









 main

1 parent [821e1de](#) commit 569ec7e 



 h.java

 1 file changed +2 -1 lines changed 

h.java		+2 -1    	
...	@@ -1,2 @@		
1	- HSP25SCM11I		
			
1	+ HSP25SCM11I		
2	+ HSP25SCM23Y		
			

Comments 0

 Lock conversation