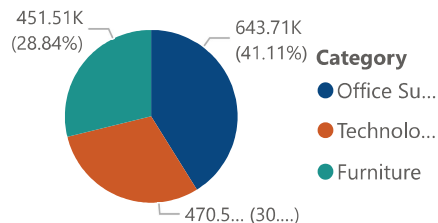


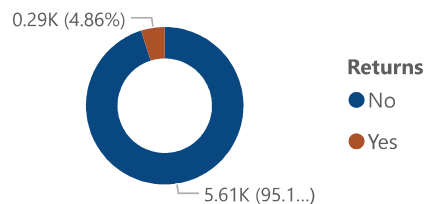
Total Profit  
175.26K

Total Sales  
1.57M

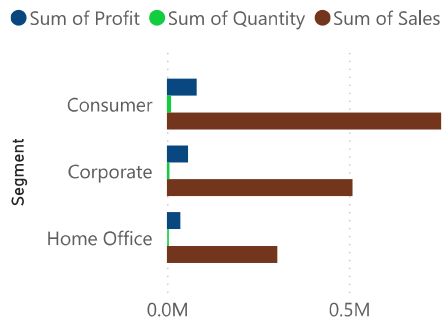
### Sales by Category



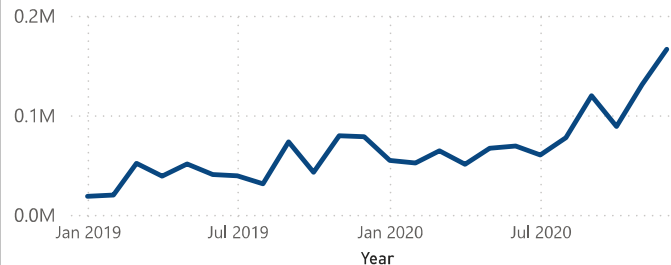
### Return Rate



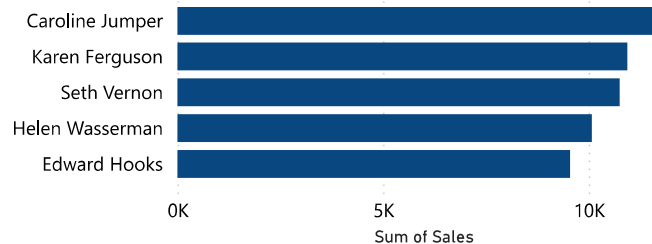
### Segment Performance



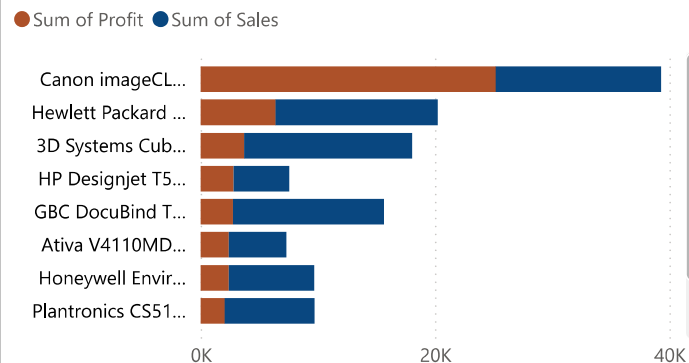
### Monthly Sales Trend



### Top 5 Customers



### Top 10 Products

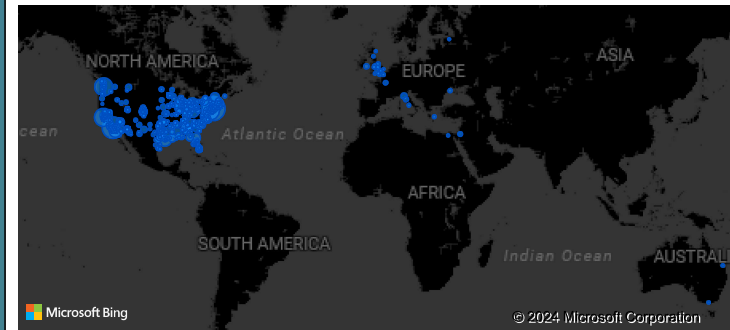


COD

Online

Cards

### Sales by City



Category	Region	Payment Mode	Sum of Sales	Sum of Profit
Furniture	Central	Cards	23,463.50	-176.57
Furniture	Central	COD	39,090.06	-183.25
Furniture	Central	Online	42,951.89	-1,174.97
Furniture	South	Online	30,590.78	-332.73
Office Supplies	Central	COD	65,691.24	-1,414.07
Technology	South	Online	26,229.19	-277.83
Total			228,016.67	-3,559.42

### Ship Mode

