


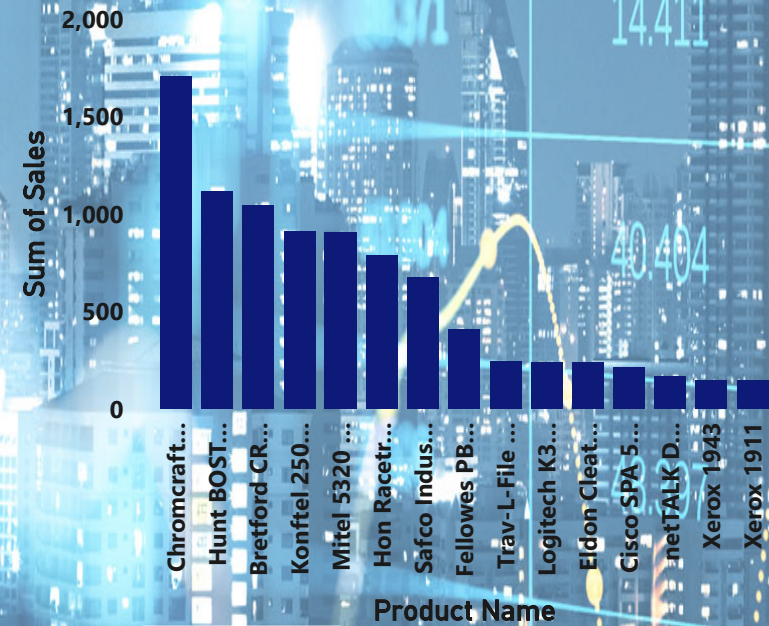
# AMAZON SALES ANALYSIS



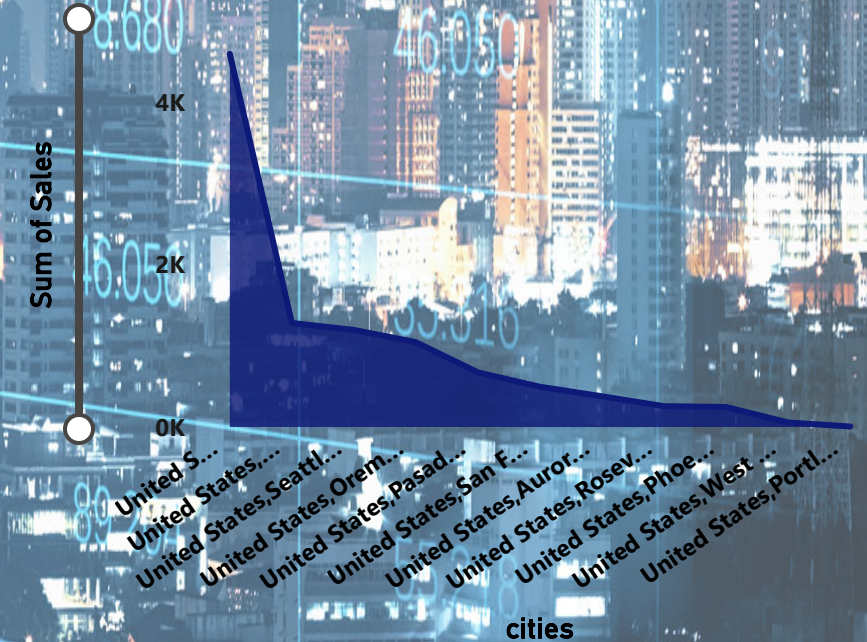
Average of Sales



SUM OF SALES BY PRODUCT NAME



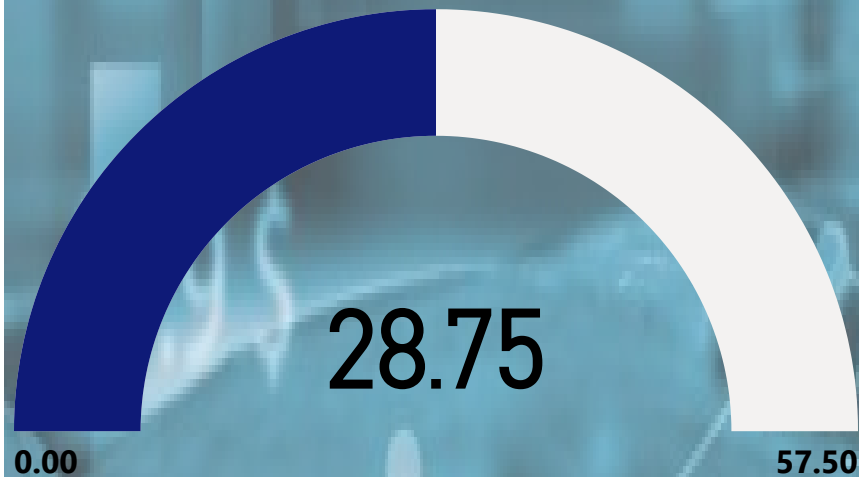
SUM OF SALES BY CITIES



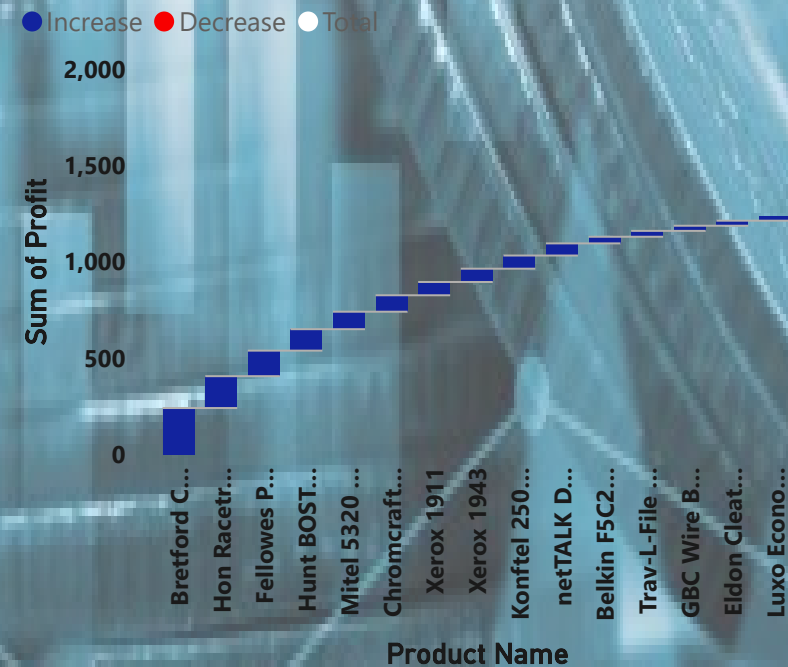
# PROFIT ANALYSIS



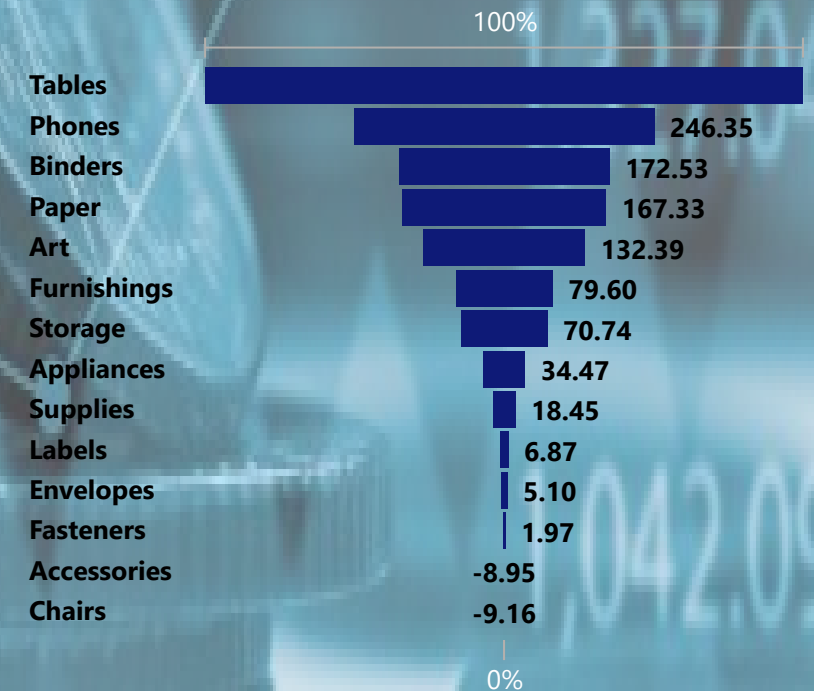
Average of Profit



Sum of Profit by Product Name



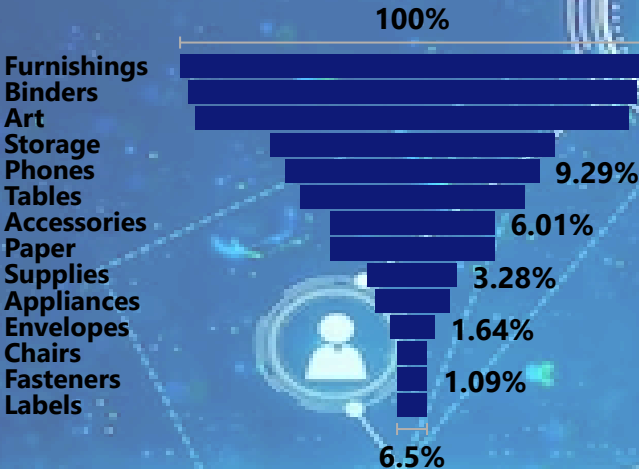
Sum of Profit by Category



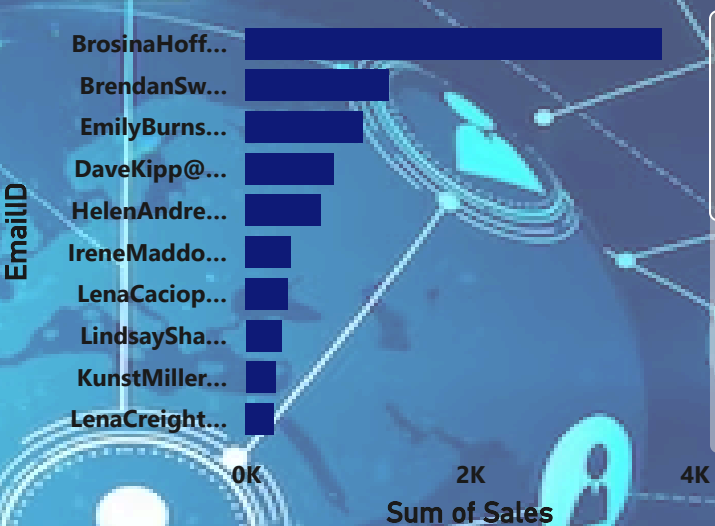


# USER BASED ANALYSIS

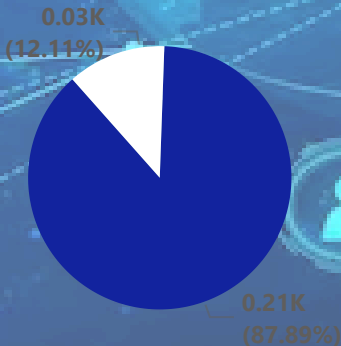
%GT Sum of Quantity by Category



Sum of Sales by EmailID



Average of Sales and Average of Profit



Order Date And Ship Date

Year	Month	Day	Year	Month	Day
2011	May	13	2011	May	15
2011	June	9	2011	June	14
2011	August	27	2011	September	1
2011	October	12	2011	October	16
2011	December	5	2011	December	10
2012	March	2	2012	March	6
2012	September	7	2012	September	12
2012	September	25	2012	September	30
2012	November	13	2012	November	17
2012	November	24	2012	November	30
2013	January	16	2013	January	20
2013	January	13	2013	January	17

# TOTAL ANALYSIS

Category ×

Binders

Product Name ×

cities ×

United States,Los Angele...

Sales ×

Binders

Art

Furnishings

Paper

Phones

Storage

Accessories

Tables

Acco PRESSTEX Data...

Avery Durable Slant ...

Avery Trapezoid Rin...

DXL Angle-View Bin...

Fellowes PB200 Plast...

Flexible Leather- Loo...

GBC Wire Binding St...

Trimflex Flexible Pos...

United States,Los An...

United States,San Fr...

United States,Rosevi...

United States,Aurora...

United States,Gilbert...

United States,Phoeni...

United States,Seattle...

United States,Orem,...

6.48

7.28

11.648

13.98

14.62

18.504

20.1

25.824

Count of EmailID

49

Count of EmailID

12.002